SECURITIES AND EXCHANGE COMMISSION

Washington, D.C. 20549

FORM 10-K

ANNUAL REPORT PURSUANT TO SECTION 13 OR 15(d) OF THE SECURITIES EXCHANGE ACT OF 1934

OR

□ TRANSITION REPORT PURSUANT TO SECTION 13 OR 15(d) OF THE SECURITIES EXCHANGE ACT OF 1934

For the Year Ended December 31, 2009

Commission file number 001-14625

HOST HOTELS & RESORTS, INC.

(Exact Name of Registrant as Specified in its Charter)

Maryland (State of Incorporation)

6903 Rockledge Drive, Suite 1500, Bethesda, Maryland (Address of Principal Executive Offices) 53-0085950 (I.R.S. Employer Identification Number) 20817 (Zip Code)

(240) 744-1000

(Registrant's Telephone Number, Including Area Code)

Securities registered pursuant to Section 12(b) of the Act:

Title of each class	Name of each exchange on which registered
Common Stock, \$.01 par value (653,182,878 shares outstanding as of	New York Stock Exchange
February 22, 2010)	
Class E Preferred Stock, \$.01 par value (4,034,300 shares outstanding as of	New York Stock Exchange
February 22, 2010)	

Indicate by check mark if the registrant is a well-known seasoned issuer, as defined in Rule 405 of the Securities Act. Yes 🗵 No 🗆

Indicate by check mark if the registrant is not required to file reports pursuant to Section 13 or Section 15(d) of the Act. Yes 🗌 No 🗵

Indicate by check mark whether the registrant (i) has filed all reports required to be filed by Section 13 or 15(d) of the Securities Exchange Act of 1934 during the preceding 12 months (or for such shorter period that the registrant was required to file such reports), and (ii) has been subject to such filing requirements for the past 90 days. Yes \boxtimes No \square

Indicate by check mark whether the registrant has submitted electronically and posted on its corporate Web site, if any, every Interactive Data File required to be submitted and posted pursuant to Rule 405 of Regulation S-T during the preceding 12 months (or for such shorter period that the registrant was required to submit and post such files). Yes 🗵 No 🗆

Indicate by check mark if disclosure of delinquent filers pursuant to Item 405 of Regulation S-K is not contained herein, and will not be contained, to the best of registrant's knowledge, in definitive proxy or information statements incorporated by reference in Part III of this Form 10-K or any amendment to this Form 10-K.

Indicate by check mark whether the registrant is a large accelerated filer, an accelerated filer or a non-accelerated filer or a smaller reporting company. See definitions of "large accelerated filer", "accelerated filer" and "smaller reporting company" in Rule 12b-2 of the Exchange Act.

Large Accelerated Filer \square Accelerated Filer \square Non-Accelerated Filer \square Smaller Reporting Company \square

Indicate by check mark whether the registrant is a shell company (as defined in Rule 12b-2 of the Exchange Act). Yes 🗆 No 🗵

The aggregate market value of shares of common stock held by non-affiliates of the registrant as of June 19, 2009 (based on the closing sale price as reported on the New York Stock Exchange on June 19, 2009) was approximately \$4,478,405,281.

Documents Incorporated by Reference

Portions of the registrant's definitive proxy statement to be filed with the Securities and Exchange Commission and delivered to stockholders in connection with its annual meeting of stockholders to be held on May 6, 2010 are incorporated by reference into Part III of this Form 10-K.

Host Hotels & Resorts, Inc.

		Page
Item 1.	Business	1
Item 1A.	Risk Factors	17
Item 1B.	Unresolved Staff Comments	35
Item 2.	Properties	35
Item 3.	Legal Proceedings	35
Item 4.	Reserved	36
	Part II	
Item 5.	Market for Registrant's Common Equity, Related Stockholder Matters and Issuer Purchases of Equity Securities	39
Item 6.	Selected Financial Data	42
Item 7.	Management's Discussion and Analysis of Financial Condition and Results of Operations	43
Item 7A.	Quantitative and Qualitative Disclosures about Market Risk	85
Item 8.	Financial Statements and Supplementary Data	87
Item 9.	Changes in and Disagreements With Accountants on Accounting and Financial Disclosure	134
Item 9A.	Controls and Procedures	134
Item 9B.	Other Information	134
	Part III	
Item 10.	Directors, Executive Officers and Corporate Governance	135
Item 11.	Executive Compensation	135
Item 12.	Security Ownership of Certain Beneficial Owners and Management and Related Stockholder Matters	135
Item 13.	Certain Relationships and Related Transactions, and Director Independence	135
Item 14.	Principal Accounting Fees and Services	135
	Part IV	
Item 15.	Exhibits, Financial Statement Schedules	136

i

Item 1. Business

Host Hotels & Resorts, Inc. is a Maryland corporation that operates as a self-managed and self-administered real estate investment trust, or REIT. Host Hotels & Resorts, Inc. owns properties and conducts operations through Host Hotels & Resorts, L.P., a Delaware limited partnership, of which Host Hotels & Resorts, Inc. is the sole general partner and in which it holds approximately 98% of the partnership interests. In this report, we use the terms "we" or "our" to refer to Host Hotels & Resorts, Inc. and Host Hotels & Resorts, L.P. together, unless the context indicates otherwise. We also use the term "Host" to specifically refer to Host Hotels & Resorts, Inc. and the term "Host LP" to refer to Host Hotels & Resorts, L.P. (and its consolidated subsidiaries), in cases where it is important to distinguish between Host and Host LP.

The address of our principal executive office is 6903 Rockledge Drive, Suite 1500, Bethesda, Maryland, 20817. Our phone number is 240-744-1000.

Consolidated Portfolio

As of February 17, 2010, our consolidated lodging portfolio consisted of 110 luxury and upper-upscale hotels containing approximately 61,000 rooms as detailed below:

	Hotels	Rooms
United States(1)	103	58,321
Canada	4	1,643
Mexico	1	312
Chile	2	518
Total	110	60,794

(1) Includes properties in 26 states and Washington, D.C.

European Joint Venture

We own a 32.1% interest in a European joint venture that owns 11 luxury and upper-upscale hotels containing 3,511 rooms. The hotels owned by the European joint venture are located in the following countries:

	Hotels	Rooms
Italy	3	1,053
Spain	2	951
Belgium	3	537
United Kingdom	1	350
Poland	1	350
The Netherlands	1	270
Total	11	270 3,511

We are the general partner of the venture and act as the asset manager for these hotels, as well as an additional 440- room property in Paris, France in exchange for a fee.

Asian Joint Venture

We own a 25% interest in an Asian joint venture that currently owns no hotels. However, we currently act as the asset manager for two hotels totaling 1,001 rooms located in Tokyo, Japan and Sydney, Australia.



Where to Find Additional Information

We maintain an internet website at: www.hosthotels.com. Through our website, we make available free of charge as soon as reasonably practicable after they are electronically filed with, or furnished to, the Securities and Exchange Commission (the "SEC"), our annual reports on Form 10-K, quarterly reports on Form 10-Q, current reports on Form 8-K and amendments to those reports filed or furnished pursuant to Section 13(a) or 15(d) of the Securities Exchange Act of 1934, as amended (the "Exchange Act").

Our website is also a key source of important information about us. We routinely post to the Investor Relations section of our website important information about our business, our operating results and our financial condition and prospects, including, for example, information about material acquisitions and dispositions, our earnings releases and certain supplemental financial information related or complimentary thereto. The website also has a Governance page in the Investor Relations section that includes, among other things, copies of our By-laws, our Code of Business Conduct and Ethics and Conflicts of Interest Policy for directors, our Code of Business Conduct and Ethics Policy for employees, our Corporate Governance Guidelines and the charters for each standing committee of our Board of Directors, which currently are the Audit Committee, the Compensation Policy Committee and the Nominating and Corporate Governance Committee. Copies of our By-laws and these charters and policies are also available in print to stockholders upon request to Host Hotels & Resorts, Inc., 6903 Rockledge Drive, Suite 1500, Bethesda, Maryland 20817, Attn: Secretary. Please note that the information contained on our website is not incorporated by reference in, or considered to be a part of, any document unless expressly incorporated by reference therein.

The Lodging Industry

The lodging industry in the United States consists of private and public entities that operate in an extremely diversified market under a variety of brand names. The lodging industry has several key participants:

- Owners—own the hotel and typically enter into an agreement for an independent third party to manage the hotel. These properties may be branded and operated under the manager's brand or branded under a franchise agreement and operated by the franchisee or by an independent hotel manager. The properties also may be operated as an independent hotel (unaffiliated with any brand) by an independent hotel manager. We operate as an owner of lodging properties.
- Owner/Managers—own the hotel and operate the property with their own management team. These properties may be branded under a franchise
 agreement, operated as an independent hotel (unaffiliated with any brand) or operated under the owner's brand. We are restricted from operating and
 managing hotels under applicable REIT laws.
- Franchisors—own a brand or brands and strive to grow their revenues by expanding the number of hotels in their franchise system. Franchisors provide their branded hotels with brand recognition, marketing support and centralized reservation systems.
- Franchisor/Manager—own a brand or brands and also operate hotels on behalf of the hotel owner or franchisee.
- Manager—operate hotels on behalf of the hotel owner, but do not, themselves, own a brand. The hotels may be operated under a franchise agreement or as an independent hotel (unaffiliated with any brand).

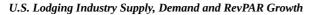
The hotel manager is responsible for the day-to-day operation of the hotels, including the employment of hotel staff, the determination of room rates, the development of sales and marketing plans, the preparation of operating and capital expenditure budgets and the preparation of financial reports for the owner. They typically receive fees based on the revenues and profitability of the hotel.

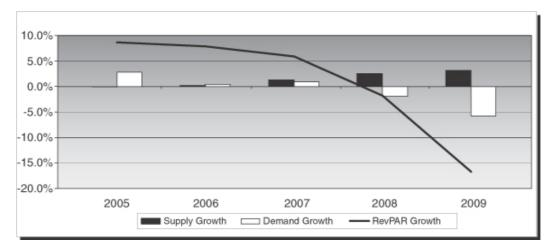
Our industry is influenced by the cyclical relationship between the supply of and demand for hotel rooms. Lodging demand growth typically is related to the vitality of the overall economy in addition to local market factors that stimulate travel to specific destinations. In particular, economic indicators such as GDP growth,

business investment and employment growth are some of the primary drivers of lodging demand. Between 2003 and 2007, broad growth in the economy led to increases in demand. By contrast, slower economic growth and lower levels of capital investment typically slow the rate of demand growth for the lodging industry. Lodging demand declined significantly in the second half of 2008 as the overall weakness in the U.S. economy, particularly the turnoil in the credit markets, weakness in the housing market, and volatile energy and commodity costs, resulted in considerable negative pressure on both consumer and business spending. This trend accelerated in 2009, as the global economic recession caused a significant decline in corporate group and transient lodging demand. While we have seen some signs that lodging demand has begun to stabilize, we believe that the industry will experience a continued decline in revenue until the key economic indicators discussed above display consistent growth, but that overall occupancy levels will increase slightly from 2009 to 2010.

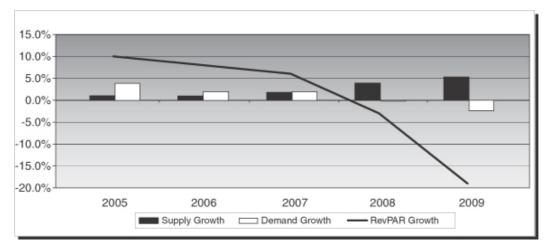
Lodging supply growth is generally driven by overall lodging demand, as extended periods of strong demand growth tend to encourage new development. However, the rate of supply growth also is influenced by a number of additional factors, including the availability of capital, interest rates, construction costs and unique market considerations. Additionally, the relatively long lead-time required to complete the development of hotels, while making supply growth relatively easier to forecast than demand growth, increases the volatility of the cyclical behavior of the lodging industry. As illustrated in the charts below, at different points in the cycle, demand and supply may increase or decrease in a dissimilar manner such that demand may increase when there is no new supply or supply may grow when demand is declining. Since the second half of 2008, the stress in the credit markets has made financing for new hotel construction extremely difficult to obtain. This, coupled with the decline in lodging demand due to the global economic recession, has caused a significant reduction in new hotel construction starts. We expect this trend will continue through 2010. We anticipate that the pace of supply growth will be below historical averages for at least 2010 and 2011, which is consistent with analysis provided by STR Global.

Revenue per available room ("RevPAR") is an operational measure commonly used in the hotel industry to evaluate hotel performance. RevPAR represents the product of the average daily room rate charged and the average daily occupancy achieved, but excludes other revenue generated by a hotel property, such as food and beverage, parking and other guest service revenues. The charts below detail the supply, demand and RevPAR growth for the U.S. lodging industry and for the luxury and upper-upscale segment for 2005 to 2009 based on data provided by STR Global.





Luxury and upper-upscale Supply, Demand and RevPAR Growth





Business Strategy

Our primary long-term business objective is to provide superior total returns to our stockholders through a combination of appreciation in asset values and growth in earnings and dividends. To achieve this objective we seek to:

- Acquire luxury and upper upscale properties in urban and resort/conference destinations that are operated by leading management companies. These investments will be primarily located in gateway cities, both domestic and international, with significant appeal to multiple customer segments;
- Maximize the value of our portfolio through aggressive asset management and strategic capital allocation;
- Maintain a strong balance sheet with a low leverage level and balanced debt maturities in order to minimize the cost of capital and to maximize our financial flexibility to take advantage of opportunities throughout the lodging business cycle;
- Expand our global portfolio holdings and revenue sources by creating investment funds and joint ventures that diversify our investments, while reducing market specific risk; and
- Dispose of non-core assets, including hotels that are at a competitive risk or that are located in suburban or slower-growth markets.

Asset Management. As the largest REIT owner of luxury and upper-upscale properties in the U.S., we are in a unique position to work with the managers of our hotels to maximize revenues while minimizing operating costs. The size and composition of our portfolio and our affiliation with most of the leading operators and brands in the industry allow us to benchmark similar hotels and identify best practices, evaluate return on investment and repositioning opportunities and identify efficiencies that can be communicated to our managers. Areas of focus include enhancing revenue management for rooms, food and beverage and other services, reducing operating costs and identifying operating efficiencies, all of which improve the long-term profitability of the hotel.

Another key component of our asset management strategy is our capital expenditure programs. These programs are designed to increase profitability by maximizing the value of our portfolio and maintaining our high standards for product quality, as well as those of our managers. We explore opportunities to improve the performance of our assets through investing in profit-generating projects and customer amenities that will improve cash flow. Our asset management and design and construction departments review potential capital investments to ensure that each of our properties is in high-quality physical condition, highly competitive in the market and consistent with brand standards on a continuing basis. Our capital expenditures generally fall into three broad categories: renewal and replacement expenditures, return on investment (or "ROI")/repositioning expenditures and value enhancement projects.

Renewal and replacement expenditures. We work closely with our managers to ensure that renewal and replacement expenditures are spent efficiently in order to maximize the profitability of the hotel. Typically, room refurbishments occur at intervals of approximately seven years, but the timing may vary based on the type of property and equipment being replaced. These refurbishments generally are divided into the following types: soft goods, case goods and infrastructure. Soft goods include items such as carpeting, bed spreads, curtains and wall vinyl and may require more frequent updates in order to maintain brand quality standards. Hard goods include items such as dressers, desks, couches, restaurant and meeting room chairs and tables and are generally not replaced as frequently. Infrastructure includes the physical plant of the hotel, including the roof, elevators, façade and fire systems, which are regularly maintained and then replaced at the end of their useful lives.

ROI/repositioning expenditures. We pursue opportunities to enhance asset value by completing selective capital improvements outside the scope of typical renewal and replacement capital expenditures. These projects include, for example, significant repositioning of guest rooms, lobbies or food and beverage platforms and

expanding ballroom, spa or conference facilities. These projects also include green initiatives at our properties designed to increase energy efficiency and decrease our properties' overall carbon footprint. In certain instances, these ROI/repositioning projects have coincided with the timing of regular maintenance cycles at the properties where we have used the opportunity to significantly improve and upgrade the hotel. These projects also are designed to take advantage of changing market conditions and the favorable location of our properties. Examples of these projects include:

- the construction of the 12,000 square foot ballroom at The Ritz-Carlton, Amelia Island in 2009;
- the construction of the 10,000 square foot ballroom at the Harbor Beach Marriott Resort & Spa, which is scheduled for completion in the first quarter of 2010;
- the completion of a 62,750 square foot ballroom addition at the Swissôtel Chicago in 2009;
- the construction of an 8,300 square foot meeting space addition and the renovation of over 60,000 square feet of public space and food and beverage facilities at the San Francisco Marriott in 2008; and
- the construction of new food and beverage facilities, renovation of meeting space and the construction of the new 26,000 square foot Atrium Ballroom at the Atlanta Marriott Marquis in 2007 and 2008.

Value enhancement projects. We seek opportunities to enhance the value of our portfolio by identifying and executing strategies that maximize the highest and best use of all aspects of our properties, such as the development of timeshare or condominium units on excess land, or the acquisition of air rights or developer entitlements that add value to our portfolio or enhance the value in the event we sell the property.

Acquisitions. Our acquisition strategy primarily focuses on acquiring either directly or through joint ventures, luxury and upper-upscale hotels domestically and internationally. We evaluate potential opportunities to acquire hotels at attractive yields and at discounts to replacement cost. Our acquisition strategy focuses on:

- properties with locations in key markets and gateway cities with high barriers to entry for prospective competitors with strong demand growth potential;
- properties operated under premium brand names;
- properties that further diversify our portfolio, both domestically and internationally; and
- acquisitions through various structures, including transactions involving portfolios or single asset transactions.

Domestic Acquisitions. We look for opportunities to take advantage of the lodging cycle's effect on property valuations in order to maximize the potential to achieve returns above our cost of capital and to diversify our risk. In the early part of the previous upturn in the lodging cycle, between 2003 and 2005, we acquired or agreed to acquire 34 hotel properties. This includes a 2005 agreement to purchase a portfolio of 25 domestic and three foreign properties (the "Starwood Portfolio") from Starwood Hotels & Resorts Worldwide, Inc. ("Starwood") that was consummated in 2006. Consistent with our strategic objectives, these acquisitions significantly increased our brand diversification as well as our exposure to new markets, both domestically and internationally, while creating a platform for new growth opportunities. During the period from the late 2006 through the first half of 2008, we believe that positive lodging fundamentals resulted in premium pricing for lodging assets. Therefore, we did not acquire any domestic hotels during the period as we believed it would have been less likely that we would achieve our targeted levels of return on investment and profitability at the then current pricing levels. Beginning in the second half of 2008 and throughout 2009, as lodging fundamentals became increasingly negative, almost no luxury and upper-upscale hotels were being marketed or sold. This decline in the acquisition/disposition market intensified as the economic recession became more widespread and the credit markets collapsed. Management believes that there may be an increase in the number of assets available for purchase in 2011 and 2012 as properties encumbered with very high levels of debt and experiencing reduced cash flows due to the current operating environment may result in owners and/or lenders making these



properties available for sale. We also may purchase mortgage debt that is secured by hotel properties or mezzanine debt where we believe we can buy the debt at a discount and earn attractive returns through principal and interest payments or the eventual ownership of the hotel through foreclosure. We did not complete any domestic acquisitions during 2009.

International Acquisitions. We established a joint venture in Europe in 2006, which now owns 11 hotels in six countries. We act as the asset manager for these hotels, as well as an additional hotel in Paris, France. We continue to look for acquisition opportunities in London, Paris, Rome and Brussels.

In 2008, we entered into a joint venture located in the Republic of Singapore as a 25% minority owner, which seeks to acquire hotels in various markets throughout Asia, including China, Japan, and India, and Australia. These acquisitions could include mid-scale hotels, as well as luxury and upper upscale hotels that are our typical focus. While we currently do not own any hotels in our Asian Joint Venture, we act as the asset manager for two hotels, one of which is located in Tokyo, Japan and one of which is located in Sydney, Australia in exchange for a fee.

Capital structure and liquidity profile. As a REIT, Host is required to distribute 90% of its taxable income (other than net capital gain) to its stockholders, and, as a result, generally must rely on external sources of capital to finance growth. Therefore, we will use a variety of debt and equity instruments to fund our external growth, including senior notes and mortgage debt, exchangeable debentures, common and preferred stock offerings, issuances of Host LP partnership units and joint ventures/limited partnerships to best take advantage of the prevailing market conditions.

Our capital structure is designed to maintain an appropriate balance of debt and equity that will allow us to weather weaker periods of lodging demand and provide us with substantial flexibility with respect to our sources of capital. As of February 17, 2010, approximately 80% of our debt consists of senior notes which are guaranteed by various subsidiaries and secured by pledges in subsidiaries, but are not collateralized by specific hotel properties. The remainder of our debt primarily consists of mortgage indebtedness. As of February 17, 2010, 99 of our hotels are unencumbered by mortgage debt. The structure of our balance sheet provides flexibility to allow us to access different forms of financing, primarily senior notes and exchangeable debentures, as well as mortgage debt. Currently, management believes it is prudent, over time, to continue to lower our debt to equity ratio on our balance sheet as we believe lower overall leverage will reduce our cost of capital and earnings volatility and provide us with the necessary flexibility to take advantage of opportunities that may develop in periods of market duress, which we consider a key competitive advantage. Management anticipates using different financing and investing strategies to lower our overall leverage. For example, as acquisition opportunities become available, we will look to purchase assets with proceeds from equity offerings. Also, when we believe the lodging cycle and, therefore, asset prices, are at or near their peak, we will look to sell assets and use the proceeds to further pay down debt.

Joint Ventures. We expect to continue to utilize joint ventures to finance external growth. We believe joint ventures provide a significant means to access external capital and spread the inherent risk of hotel ownership, while providing significant opportunities for positive returns on investment. Our primary focus for joint ventures is currently in international markets, such as in Europe and Asia, which will help to diversify our exposure to market risk. We will also explore joint venture opportunities in North America and Latin America. We intend to earn a promoted interest and a fee for the asset management of the properties owned by such joint ventures.

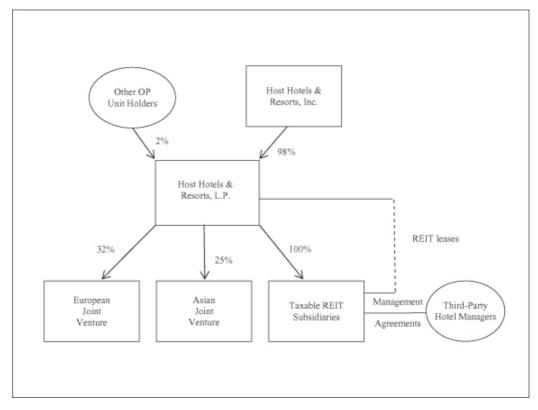
Dispositions. The ability of prospective purchasers to obtain acquisition financing has been adversely affected by the credit crisis and the overall lack of available debt in 2009. Despite the difficult market conditions for hotel dispositions, we were able to complete the sale of five hotels during 2009 and one in the first quarter of 2010. Including these recent dispositions, we have sold 29 hotels over the past five years, generally disposing of non-core hotels that are located in suburban and non-target markets. These assets represented properties where

we believed the potential for growth was lower or properties with significant capital expenditure requirements where we did not believe we would generate a significant return on the investment. However, we may also dispose of core assets when we have the opportunity to capitalize on value enhancement strategies and may apply the proceeds to other business objectives. Proceeds from dispositions have been, or will be, used to repay debt, fund acquisitions and/or fund ROI/repositioning projects.

Operating Structure

Host operates through an umbrella partnership REIT structure in which substantially all of its properties and assets are held by Host LP, of which Host is the sole general partner and holds approximately 98% of the outstanding partnership interests or OP units. As a result of the stock dividend issued in December 2009, each OP unit owned by holders other than Host is redeemable, at the option of the holder, for an amount of cash equal to the market value of one share of Host common stock multiplied by a factor of 1.021494. Host has the right, however, to acquire any OP unit offered for redemption directly from the holder in exchange for 1.021494 shares of Host common stock, instead of Host LP redeeming such OP unit for cash. When distinguishing between Host and Host LP, the primary difference is the approximately 2% of the OP units not held by Host as of February 17, 2009. See "Management's Discussion and Analysis and Results of Operations—Dividend Policy".

Our operating structure is as follows:



Because Host is a REIT, certain tax laws limit the amount of "non-qualifying" income that Host can earn, including income derived directly from the operation of hotels. As a result, we lease substantially all of our consolidated properties to certain of our subsidiaries designated as taxable REIT subsidiaries ("TRS subsidiaries") for federal income tax purposes or to third party lessees. Our TRS subsidiaries are subject to

income tax and are therefore not limited as to the amount of non-qualifying income they can generate. The lessees and our TRS subsidiaries enter into agreements with third parties to manage the operations of the hotels. Our TRS subsidiaries also may own assets engaging in other activities that produce non-qualifying income, such as the development of timeshare or condominium units, subject to certain restrictions. The difference between the hotels' net operating cash flow and the aggregate rents paid to Host LP is retained by our TRS subsidiaries as taxable income. Accordingly, the net effect of the TRS leases is that, while, as a REIT, Host is generally exempt from federal income tax to the extent that we meet specific distribution requirements, among other REIT requirements, a portion of the net operating cash flow from our properties is subject to federal, state and, if applicable, foreign income tax.

Our Hotel Properties

Overview. Our lodging portfolio consists of 110 luxury and upper-upscale hotels generally located in the central business districts of major cities, near airports and resort/conference destinations that, because of their locations, typically benefit from barriers to entry by competitors. These properties typically include meeting and banquet facilities, a variety of restaurants and lounges, swimming pools, exercise facilities and/or spas, gift shops and parking facilities, the combination of which enable them to serve business, leisure and group travelers. Forty-four of our hotels representing approximately 65% of our revenues have over 500 rooms. The average age of our properties is 26 years, although substantially all of the properties have benefited from significant renovations or major additions, as well as regularly scheduled renewal and replacement and other capital improvements.

The following chart details our hotel portfolio by brand as of February 17, 2010:

Brand	Number of Hotels	Rooms	Percentage of Revenues(1)
Marriott	66	38,067	59%
Sheraton	7	5,585	9
Westin	11	5,702	9
Ritz-Carlton	9	3,333	8
Hyatt	6	3,854	7
W	2	1,111	2
Fairmont	1	450	2
Four Seasons	2	608	1
Hilton/Embassy Suites	2	678	1
Swissôtel	1	661	1
Other	3	745	1
	110	60,794	100%

(1) Percentage of revenues is based on 2009 revenues. No individual property contributed more than 7% of total revenues in 2009.

Hotel Properties. The following table sets forth the location and number of rooms of our 110 hotels as of February 17, 2010:

Location Arizona	Rooms
Scottsdale Marriott Suites Old Town	243
Scottsdale Marriott at McDowell Mountains	270
The Ritz-Carlton, Phoenix	281
The Westin Kierland Resort & Spa	732
California	
Coronado Island Marriott Resort(1)	300
Costa Mesa Marriott Suites	253
Desert Springs, a JW Marriott Resort, Palm Desert	884
Hyatt Regency, San Francisco Airport	789
Manhattan Beach Marriott(1)	385
Marina del Rey Marriott(1)	370
Newport Beach Marriott Hotel & Spa	532
Newport Beach Marriott Bayview	254
San Diego Marriott Hotel and Marina(1)	1,362
San Diego Marriott Mission Valley	350
San Francisco Airport Marriott	685
San Francisco Marriott Fisherman's Wharf	285
San Francisco Marriott Marquis(1)	1,499
San Ramon Marriott(1)	368
Santa Clara Marriott(1)	759
Sheraton San Diego Hotel & Marina(1)	1,053
The Ritz-Carlton, Marina del Rey(1)	304
The Ritz-Carlton, San Francisco	336
The Westin Los Angeles Airport(1)	740
The Westin Mission Hills	512
The Westin South Coast Plaza(2)	390
Colorado	
Denver Marriott Tech Center	628
Denver Marriott West(1)	305
The Westin Tabor Center	430
Connecticut	
Hartford Marriott Rocky Hill(1)	251
Florida	
Tampa Airport Marriott(1)	296
Harbor Beach Marriott Resort and Spa(1)(3)	650
Hilton Singer Island Oceanfront Resort	223
Miami Marriott Biscayne Bay(1)	600
Orlando World Center Marriott Resort and Convention Center	2,000
Tampa Marriott Waterside Hotel and Marina	719
The Ritz-Carlton, Amelia Island	444
The Ritz-Carlton, Naples	450

	Rooms
Florida (continued)	205
The Ritz-Carlton Golf Resort, Naples	295
Georgia	1.000
Atlanta Marriott Marquis	1,663
Atlanta Marriott Suites Midtown(1)	254
Atlanta Marriott Perimeter Center	400 244
Four Seasons Hotel, Atlanta	
Grand Hyatt Atlanta in Buckhead	438 371
JW Marriott Hotel Buckhead	- · -
The Ritz-Carlton, Buckhead	517
The Westin Buckhead Atlanta	365
Hawaii	000
Hyatt Regency Maui Resort and Spa	806
The Fairmont Kea Lani, Maui	450
Illinois	
Chicago Marriott Suites Downers Grove	254
Courtyard Chicago Downtown	337
Chicago Marriott O'Hare	681
Chicago Marriott Suites O'Hare	256
Embassy Suites Chicago Hotel, Downtown/Lakefront	455
Swissôtel, Chicago	661
Indiana	
Sheraton Indianapolis(1)	560
South Bend Marriott	298
The Westin Indianapolis	573
Louisiana	
New Orleans Marriott	1,329
Maryland	
Gaithersburg Marriott Washingtonian Center	284
Massachusetts	
Boston Marriott Copley Place(1)	1,145
Hyatt Regency Cambridge, Overlooking Boston	469
Sheraton Boston	1,220
Sheraton Needham	247
The Westin Waltham-Boston	346
Michigan	
The Ritz-Carlton, Dearborn	308
Minnesota	
Minneapolis Marriott City Center(1)	583
Missouri	
Kansas City Airport Marriott(1)	383
New Hampshire	
Courtyard Nashua	245
New Jersey	
Newark Liberty International Airport Marriott(1)	591
Park Ridge Marriott(1)	289
Sheraton Parsippany	370
rr - <i>J</i>	2.0

Location New York	Rooms	Location	Rooms
	407	Virginia (continued)	200
New York Marriott Downtown	497	Residence Inn Arlington Pentagon City	299
New York Marriott Marquis Times Square(4)	1,949	The Ritz-Carlton, Tysons Corner(1)	398
Sheraton New York Hotel and Towers	1,756	Washington Dulles Airport Marriott(1)	368
W New York	687	Westfields Marriott Washington Dulles	336
North Carolina	200	Washington	150
Greensboro-Highpoint Marriott Airport(1)	299	Seattle Marriott SeaTac Airport	459
Ohio		The Westin Seattle	891
Dayton Marriott	399	W Seattle	424
The Westin Cincinnati(1)	456	Washington, D.C.	
Oregon		Hyatt Regency Washington on Capitol Hill	834
Portland Marriott Downtown Waterfront	503	JW Marriott Hotel, Washington, D.C.	772
Pennsylvania		Marriott at Metro Center	459
Four Seasons Hotel, Philadelphia	364	The Westin Grand	267
Philadelphia Airport Marriott(1)	419	Canada	
Philadelphia Marriott Downtown(3)	1,408	Calgary Marriott	384
Tennessee		Toronto Delta Meadowvale Resort and Conference Center	374
Memphis Marriott Downtown	600	Toronto Marriott Airport(3)	424
Texas		Toronto Marriott Downtown Eaton Center(1)	461
Dallas/Addison Marriott Quorum by the Galleria	547	Chile	
Houston Airport Marriott(1)	565	San Cristobal Tower, a Luxury Collection Hotel, Santiago	139
Houston Marriott Medical Center(1)	386	Sheraton Santiago Convention Center	379
JW Marriott Hotel on Westheimer by the Galleria	515	Mexico	
San Antonio Marriott Rivercenter(1)	1,001	JW Marriott Hotel, Mexico City(3)	312
San Antonio Marriott Riverwalk(1)	512	Total	60,794
St. Regis Hotel, Houston	232		
Virginia			
Hyatt Regency Reston	518		
Key Bridge Marriott(1)	582		

The land on which this hotel is built is leased from a third party under one or more long-term lease agreements.

(1) (2) (3) (4) The land on which this hotel is built is leased from a third party under one or more long-term lease agreements. The land, building and improvements are leased from a third party under a long-term lease agreement. This property is not wholly owned. This property is subject to a ground lease under which we have the option to purchase the land. In prior years, payments under the ground lease, which are determined annually and are not fixed in nature, reduced the deferred ground rent liability and, in 2008, were applied to the deferred purchase price of the land. Accordingly, no expense was included in our results of operations for ground rent expense in those years. In the first quarter of 2009, a portion of the payments fully funded the deferred purchase price, and the remainder of the payment for the first quarter of 2009 and all subsequent payments were accounted for as ground rent expense. We have the ability to buy the fee simple interest in the land under the hotel for an incremental payment of \$19.9 million through 2017.

Competition

The lodging industry is highly competitive. Competition is often specific to individual markets and is based on a number of factors, including location, brand, guest facilities and amenities, level of service, room rates and the quality of accommodations. The lodging industry is generally viewed as consisting of six different segments, each of which caters to a discrete set of customer tastes and needs: luxury, upper-upscale, upscale, midscale (with and without food and beverage service) and economy. The classification of a property is based on lodging industry standards, which take into consideration many factors such as guest facilities and amenities, level of service and quality of accommodations. Most of our hotels operate in urban and resort markets either as luxury properties, under such brand names as Ritz-Carlton[®], Fairmont[®], Four Seasons[®], The Luxury Collection[®], St. Regis[®] and W[®], or as upper-upscale properties, under such brand names as Marriott[®], Hyatt[®], Westin[®], Hilton[®], Sheraton[®], Swissôtel[®] and Delta[®]. (1) While our hotels primarily compete with other hotels in the luxury and upper-upscale segments, they also may compete with hotels in other lower-tier segments.

We believe our properties enjoy competitive advantages associated with the hotel brands under which they operate. The international marketing programs and reservation systems of these brands, combined with the strong management systems and expertise they provide, should enable our properties to perform favorably in terms of both occupancy and room rates. In addition, repeat guest business is enhanced by guest reward or guest recognition programs offered by most of these brands. Nevertheless, many management contracts for our hotels do not prohibit our managers from converting, franchising or developing other hotel properties in our markets. As a result, our hotels in a given market often compete with other hotels that our managers may own, invest in, manage or franchise.

We also compete with other REITs and other public and private investors for the acquisition of new properties and investment opportunities, both domestically and internationally, as we attempt to position our portfolio to take best advantage of changes in markets and travel patterns of our customers.

Seasonality

Our hotel sales traditionally have experienced moderate seasonality, which varies based on the individual hotel property and the region. Additionally, hotel revenues for our Marriott-managed hotels typically reflect approximately 16 weeks of results in the fourth quarter compared to approximately 12 weeks for each of the first three quarters of the fiscal year. For our non-Marriott managed hotels, the first quarter includes two months of operations, the second and third quarters include three months of operations and the fourth quarter includes four months of operations. See "Management's Discussion and Analysis of Financial Condition and Results of Operations – Reporting Periods" for more information on our fiscal calendar. Hotel sales have historically averaged approximately 20%, 26%, 22% and 32% for the first, second, third and fourth quarters, respectively.

Other Real Estate Investments

In addition to our hotels, we have minority partner interests in other real estate investments. We manage these investments and conduct business through a combination of general and limited partnership and limited liability company interests. All of the debt of these entities is non-recourse to us and our subsidiaries, and the entities are not consolidated in our financial statements.

European Joint Venture. We currently own a 32.1% general and limited partnership interest in a joint venture in Europe (the "European joint venture") with Stichting Pensioenfonds ABP, a Dutch pension fund, and Jasmine Hotels Pte Ltd, an affiliate of the real estate investment company of the Government of Singapore Investment Corporation Pte Ltd (GIC RE), the real estate investment company of the Government of Singapore Investment Corporation Pte Ltd. The initial term of the European joint venture is ten years (ending in 2016),

This annual report contains registered trademarks that are the exclusive property of their respective owners, which are companies other than us. None of the owners of these trademarks, their affiliates or any of their respective officers, directors, agents or employees, has or will have any responsibility or liability for any information contained in this annual report.

subject to two one-year extensions with partner approval. Due to the ownership structure of the European joint venture and the non-Host limited partners' rights to cause the dissolution and liquidation thereof at any time, it is not consolidated in our financial statements. We also act as the asset manager for the hotels owned by the joint venture, as well as one hotel in Paris, France, in exchange for a fee. As of February 17, 2010, the European joint venture owns the following hotels:

Hotel	City	Country	Rooms/Units
Hotel Arts Barcelona	Barcelona	Spain	483
The Westin Palace, Madrid	Madrid	Spain	468
The Westin Palace, Milan	Milan	Italy	228
The Westin Europa & Regina	Venice	Italy	185
Sheraton Roma Hotel & Conference Center	Rome	Italy	640
Sheraton Skyline Hotel & Conference Centre	Hayes	United Kingdom	350
Sheraton Warsaw Hotel & Towers	Warsaw	Poland	350
Renaissance Brussels Hotel	Brussels	Belgium	262
Brussels Marriott Hotel	Brussels	Belgium	218
Marriott Executive Apartments	Brussels	Belgium	57
Crowne Plaza Hotel Amsterdam City Centre	Amsterdam	The Netherlands	270
Total rooms			3,511

Asian Joint Venture. We currently own a 25% interest in a joint venture in Asia (the "Asian joint venture") with RECO Hotels JV Private Limited, an affiliate of GIC RE. The Asian joint venture is structured as a Singapore Corporation and will explore investment opportunities in various markets throughout Asia, including India, China and Japan, and Australia. The initial term of the Asian joint venture is a period of seven years (ending in 2015). Due to the ownership structure of the Asian joint venture, and our partner's rights to cause the dissolution and liquidation thereof at any time, it is not consolidated in our financial statements. Currently, the Asian joint venture does not own any hotels. We act as the asset manager for two hotel properties in exchange for fees and we are seeking additional asset management opportunities in Asia.

Other Investments. We own a leasehold interest in 53 Courtyard by Marriott properties and 18 Residence Inn by Marriott properties, which were sold to Hospitality Properties Trust, Inc. ("HPT") and leased back prior to 1997. In 1998, we subleased these 71 properties to a third party on similar terms with initial terms expiring between 2010 and 2012. The subleases are renewable at our option. Rent payable under the subleases is guaranteed by the parent of the subtenants up to a maximum of approximately \$21.6 million for the Courtyard leases, of which approximately \$6.7 million has been funded through December 31, 2009, and approximately \$10.8 million for the Residence Inn leases, of which approximately \$5.9 million has been funded through December 31, 2009. To the extent the parent of the subtenants fails to perform or fully funds its guarantee obligation, we will be responsible for funding any rent shortfalls to HPT. At the expiration of these leases, HPT will return our initial security deposit of approximately \$67 million, plus additional cash collateral of approximately \$7.8 million. We gave notice that we will terminate the lease on the 18 Residence Inn properties effective December 31, 2010, at which time we expect our \$17 million security deposit will be returned by HPT. In 2010, we also intend to give notice that we will terminate the lease on the 53 Courtyard by Marriott properties effective December 31, 2012.

We own a 49% limited partner interest in Tiburon Golf Ventures, L.P., which owns the golf club surrounding The Ritz-Carlton Golf Resort, Naples. For additional detail of our other real estate investments, including a summary of the outstanding debt balances of our affiliates, see "Management's Discussion and Analysis of Financial Condition and Results of Operations—Investments in Affiliates" and Note 3 "Investments in Affiliates" and Note 7 "Leases" in the accompanying consolidated financial statements.

On September 11, 2009, we sold our remaining 3.6% limited partnership interest in CBM Joint Venture Limited Partnership, which owned 115 Courtyard by Marriott properties ("CBM JV") for approximately



\$13 million and recorded a gain on property transactions of \$5 million, net of taxes. As a result of this transaction, we no longer have any ownership interest in CBM JV.

Foreign Operations

Excluding hotels owned by our European joint venture, we currently own four properties in Canada, one in Mexico and two in Chile, which collectively contain approximately 2,500 rooms. Approximately 3% of our revenues were attributed to the operations of these properties in each of 2009, 2008 and 2007.

Environmental and Regulatory Matters

Under various federal, state and local environmental laws, ordinances and regulations, a current or previous owner or operator of real property may be liable for the costs of removal or remediation of hazardous or toxic substances. These laws may impose liability whether or not the owner or operator knew of, or was responsible for, the presence of such hazardous or toxic substances. In addition, certain environmental laws and common law principles could be used to impose liability for release of asbestos-containing materials, and third parties may seek recovery from owners or operators of real properties for personal injury associated with exposure to released asbestos-containing materials. Environmental laws also may impose restrictions on the manner in which property may be used or businesses may be operated, and these restrictions may require corrective or other expenditures. In connection with our current or prior ownership or operation of hotels, we may be potentially liable for various environmental costs or liabilities. Although we are currently not aware of any material environmental claims pending or threatened against us, we can offer no assurance that a material environmental claim will not be asserted against us in the future.

Operational Agreements

All of our hotels are managed by third parties pursuant to management agreements or operating and license agreements (See "Operating Structure"). As of February 17, 2010, twenty of our hotels that are operated by Starwood, our Embassy Suites Chicago Hotel, Downtown/Lakefront, our San Francisco Marriott Fisherman's Wharf and our Hilton Singer Island Oceanfront Resort are operated pursuant to operating and license agreements, while our remaining hotels are operated pursuant to management agreements, the provisions of which are described in more detail below. Under these agreements, the managers or operators generally have sole responsibility and exclusive authority for all activities necessary for the day-to-day operation of the hotels, including establishing all room rates, processing reservations, procuring inventories, supplies and services, providing periodic inspection and consultation visits to the hotels by the managers' technical and operational experts and promoting and publicizing the hotels. The manager or operator provides all managerial and other employees for the hotels, reviews the operation and maintenance of the hotels, prepares reports, budgets and projections, and provides other administrative and accounting support services to the hotels. Generally, these support services include planning and policy services, financial planning, divisional financial services, product planning and development, employee staffing and training, corporate executive management and certain in-house legal services. For the majority of our properties, we have approval rights over the budget, capital expenditures and other matters.

Management Agreements. Our management agreements typically include the terms described below:

Term and fees for operational services. The initial term of our management agreements generally is 15 to 20 years with one or more renewal terms at the option of the manager. The manager receives compensation in the form of a base management fee, which is calculated as a percentage (typically 3%) of annual gross revenues, and an incentive management fee, which is typically calculated as a percentage (generally 20%) of operating profit after the owner has received a priority return on its investment in the hotel.

- *Chain services*. The management agreements require the managers to furnish chain services that are generally furnished on a centralized basis. Such services include: (1) the development and operation of certain computer systems and reservation services, (2) regional management and administrative services, regional marketing and sales services, regional training services, manpower development and relocation of regional personnel and (3) such additional central or regional services as may from time to time be more efficiently performed on a regional or group basis rather than at an individual hotel. Costs and expenses incurred in providing these services are generally allocated among all hotels managed by the manager or its affiliates that benefit from these services.
- *Working capital and fixed asset supplies*. Our management agreements typically require us to maintain working capital for each hotel and to fund the cost of certain fixed asset supplies (for example, linen, china, glassware, silver and uniforms). We also are responsible for providing funds to meet the cash needs for hotel operations if at any time the funds available from hotel operations are insufficient to meet the financial requirements of the hotels.
- *Furniture, fixtures and equipment replacements.* Under the management agreements, we are required to provide to the managers all necessary furniture, fixtures and equipment for the operation of the hotels (including funding any required furniture, fixtures and equipment replacements). The management agreements generally provide that, on an annual basis, the manager will prepare a list of furniture, fixtures and equipment to be acquired and certain routine repairs and maintenance to be performed in the next year and an estimate of the funds that are necessary, which is subject to our review and approval. For purposes of funding the furniture, fixtures and equipment replacements, a specified percentage (typically 5%) of the gross revenues of the hotel is deposited by the manager into an escrow account in our name, to which the manager has access. However, for 61 of our hotels, we have entered into an agreement with Marriott International to allow us to fund such expenditures directly as incurred from one account that we control, subject to maintaining a minimum balance of the greater of \$33.5 million, or 30% of total annual specified contributions, rather than escrowing funds at accounts at each hotel.
- Building alterations, improvements and renewals. The management agreements require the managers to prepare an annual estimate of the expenditures necessary for major repairs, alterations, improvements, renewals and replacements to the structural, mechanical, electrical, heating, ventilating, air conditioning, plumbing and elevators of each hotel which we review and approve based on their recommendations and our judgment. In addition to the foregoing, the management agreements generally provide that the manager may propose such changes, alterations and improvements to the hotel as are required, in the manager's reasonable judgment, to keep the hotel in a competitive, efficient and economical operating condition consistent with the manager's brand standards. We generally have approval authority over such changes, alterations and improvements.
- *Service marks*. During the term of the management agreements, the brand name, service mark, symbols and logos used by the manager may be used in the operation of the hotel. Any right to use the brand name, service marks, logos and symbols and related trademarks at a hotel will terminate with respect to that hotel upon termination of the applicable management or franchise agreement.
- *Sale of the hotel.* Most of the management agreements limit our ability to sell, lease or otherwise transfer the hotels by requiring that the transferee assume the related management agreements and meet specified other conditions, including the condition that the transferee not be a competitor of the manager.
- *Termination on sale*. While most of our management agreements are not terminable prior to their full term, we have negotiated rights with respect to 18 specified Marriott-branded hotels to terminate management agreements in connection with the sale of these hotels subject to certain limitations, including the number of agreements that can be terminated per year, limitations measured by EBITDA, and limitations requiring that a significant part of such hotels maintain the Marriott brand affiliation. The described termination rights may be exercised without payment of a termination fee, except for one of the specified hotels wherein a termination fee is required if it does not maintain the Marriott brand affiliation.

• *Performance termination.* The majority of our management agreements provide for termination rights in the case of a manager's prolonged failure to meet certain financial performance criteria, generally a set return on the owners' investment. We have agreed in the past, and may agree in the future, to waive certain of these termination rights in exchange for consideration from the hotel manager, which could take the form of cash compensation or amendments to the management agreement. Similarly, the majority of our management agreements condition the manager's right to renew pre-determined extension terms upon satisfaction of certain financial performance criteria.

Operating and License Agreements. Our operating and license agreements with Starwood (the operator with which we have the vast majority of these agreements) typically include the terms described below:

- *Term and fees for operational services*. The initial term of our operating agreements is 20 years, with two renewal terms of 10 years each at the option of the operator. The operator receives compensation in the form of a base fee of 1% of annual gross operating revenues and an incentive fee of 20% of annual gross operating profit, after the owner has received a priority return of 10.75% on its purchase price and other investments in the hotels.
- *License services*. The license agreements address matters relating to the subject brand, including rights to use service marks, logos, symbols and trademarks, such as those associated with Westin[®], Sheraton[®] and W[®], as well as matters relating to compliance with certain standards and policies and (including through other agreements in the case of certain hotels) the provision of certain system program and centralized services. The license agreements have an initial term of 20 years each, with two renewal terms of 10 years each at the option of the licensor. Licensors receive compensation in the form of license fees of 5% of gross operating revenue attributable to room sales and 2% of gross operating revenue attributable to food and beverage sales.
- *Programs and services*. The licensor or operator provides certain system programs and services to all or substantially all of our Starwood hotels by brand in a licensed area. Such services include participation in reservation services and the marketing program as well as the Starwood Preferred Guest Program. In addition to these services, under the operating agreements, centralized operating services are furnished to hotels by brand on a system basis. Costs and expenses incurred in providing such system programs and services and centralized operating services under the license and operating agreements or other agreements are fairly allocated among all hotels in the applicable brand operated or licensed by Starwood or its affiliates.
- Working capital and fixed asset supplies. The operating agreements require us to maintain working capital funds for each hotel in order to fund the cost of certain fixed asset supplies and to meet the ongoing cash needs for hotel operations if at any time the funds available from hotel operations are insufficient to meet the financial requirements of the hotels. For 18 of our hotels, the working capital accounts which would otherwise be maintained by Starwood operators for each of such hotels are maintained on a pooled basis, with operators being authorized to make withdrawals from such pooled account as otherwise contemplated with respect to working capital in accordance with the provisions of the operating agreements.
- *Furniture, fixtures and equipment replacements.* Under the operating and license agreements, we are required to provide all necessary furniture, fixtures and equipment for the operation of the hotels (including funding for any required furniture, fixtures and equipment replacements). To fund these items each month, the operator transfers into a reserve fund account an amount equal to 5% of the gross operating revenue of a hotel for the previous month. For 18 of our hotels, the periodic reserve fund contributions which would otherwise be deposited into reserve fund accounts maintained by operators for each hotel are distributed to us, and we are responsible for providing funding of expenditures which would otherwise be funded from the reserve funds for each of the subject hotels as such expenditures become necessary. In addition to routine capital expenditures, the reserve funds for the hotels also may be used for building capital improvements. Any approved reserve funding in excess of amounts

available in the pooled reserve funds is funded by us and results in appropriate increases of owner's investment and owner's priority amounts. For 18 hotels, the amount of any such additional reserve funding will be allocated to each of such hotels on a pro rata basis, determined with reference to the net operating income of each hotel and the total net operating income of all hotels for the most recent operating year. Any such additional reserve funding will result in corresponding increases in the owner's investment and owner's priority amounts with respect to each of such hotels.

- *Building alterations, improvements and renewals.* The operating agreements require the operators to prepare an annual operating plan that includes an estimate of the expenditures necessary for maintenance, repairs, alterations, improvements, renewals and replacements to the structural, mechanical, electrical, heating, ventilating, air conditioning, plumbing and elevators of each hotel, which plan and proposed expenditures we review and approve based on the operator's recommendations and our judgment.
- *Territorial.* The operating agreements provide area restrictions for a period of either five or 10 years, which limit the operator and its affiliates from owning, operating or licensing a hotel of the same brand in the area. The area restrictions vary with each hotel, from city blocks in urban areas to up to a 10-mile radius from the hotel in other areas.
- *Sale of the hotel/other*. The license agreements limit our ability to sell, lease or otherwise transfer the hotels. Generally, the agreements require that the transferee assume the related operating agreement and meet specified other conditions, including the condition that the transferee not be a competitor of the licensor. The operating agreements provide for termination rights beginning in 2016 in the case of the operator's failure to meet certain financial performance criteria. Generally, such rights arise in the event that the operator fails, for two consecutive years, to generate operating profit equal to or greater than a specified percentage of the owner's investment in the hotel, and the RevPAR performance of the hotel falls below that of other competitive hotels in the market during such two-year period.
- *Termination on sale.* As of February 17, 2010, we have termination rights relating to the operating agreements on ten specified hotels upon the sale of those hotels. Such termination rights are currently active with respect to one such hotel. With respect to nine of the ten specified hotels, we have the right beginning in 2016 to sell 35% of such hotels (measured by EBITDA), not to exceed two hotels annually, free and clear of the existing operating agreement over a period of time without the payment of a termination fee. With respect to any termination of an operating agreement on sale, the proposed purchaser would need to meet the requirements for transfer under the applicable license agreement.

Employees

As of December 31, 2009, we had 186 employees, including 177 at our Bethesda, Maryland office, two at our London, England office, one at our Amsterdam, The Netherlands office and six at our Republic of Singapore office. Employees at our consolidated hotels are employed by the operators that manage our hotels.

None of our direct employees are covered by collective bargaining agreements. However, employees at certain of our third-party managed hotels are covered by collective bargaining agreements that are subject to review and renewal on a regular basis. For a discussion of these relationships see "Risk Factors— We are subject to risks associated with the employment of hotel personnel, particularly with hotels that employ unionized labor."

Item 1A. Risk Factors

The statements in this section describe the major risks to our business and should be considered carefully. In addition, these statements constitute our cautionary statements under the Private Securities Litigation Reform Act of 1995.

Forward Looking Statements

Our disclosure and analysis in this 2009 Form 10-K and in our 2009 Annual Report to shareholders contain some forward-looking statements that set forth anticipated results based on management's plans and assumptions. From time to time, we also provide forward-looking statements in other materials we release to the public. Such statements give our current expectations or forecasts of future events; they do not relate strictly to historical or current facts. We have tried, wherever possible, to identify each such statement by using words such as "anticipate," "estimate," "expect," "project," "intend," "plan," "believe," "will," "target," "forecast" and similar expressions in connection with any discussion of future operating or financial performance. In particular, these include statements relating to future actions, future acquisitions or dispositions, future capital expenditure plans, future performance or results of current and anticipated expenses, interest rates, foreign exchange rates, or the outcome of contingencies, such as legal proceedings.

We cannot guarantee that any future results discussed in any forward-looking statements will be realized, although we believe we have been prudent in our plans and assumptions. Achievement of future results is subject to risks, uncertainties and potentially inaccurate assumptions, including those discussed in the risk factors below. Should known or unknown risks or uncertainties materialize, or should underlying assumptions prove inaccurate, actual results could differ materially from past results and those anticipated, estimated or projected. You should bear this in mind as you consider forward-looking statements.

We undertake no obligation to publicly update forward-looking statements, whether as a result of new information, future events or otherwise. You are advised, however, to consult any further disclosures we make or related subjects in our reports on Form 10-Q and Form 8-K that we file with the SEC. Also note that in the following risk factors we provide a cautionary discussion of risks, uncertainties and possibly inaccurate assumptions relevant to our businesses. These are factors that, individually or in the aggregate, we believe could cause our actual results to differ materially from past results and those anticipated, estimated or projected. We note these factors for investors as permitted by the Private Securities Litigation Reform Act of 1995. It is not possible to predict or identify all such risk factors. Consequently, you should not consider the following to be a complete discussion of all of the potential risks or uncertainties that could affect our businesse.

Financial Risks and Risks of Operation

Current economic conditions have already adversely affected and will continue to adversely affect our industry, business and results of operations.

The current weak economic environment, triggered by recent declines in GDP, business investment, corporate profits, consumer spending and continuing high levels of unemployment, has negatively impacted, and we believe will continue to negatively impact, overall lodging demand. The performance of the lodging industry has historically been closely linked with the performance of the general economy. Trends affecting overall lodging demand were weak in 2009 and continue to impact our results of operations (including our revenue and net income) and, we expect, will continue to be weak at least into the first half of 2010. We do not anticipate an improvement in lodging demand until the economy experiences sustained quarter-over-quarter growth. In addition, declines in demand and in consumer and business spending have resulted in rate reductions at our hotels, which have had a negative impact on our gross profit. The general economic trends discussed above make it difficult to predict our future operating results. We may experience further declines in hotel revenues or earnings at our properties beyond current expectations for any number of reasons, including, but not limited to, greater than anticipated weakness in the economy, changes in travel patterns and the continued impact of the trends identified above. Such reduced revenues or earnings also may reduce our working capital, impact our long-term business strategy, impact the value of our assets and our ability to meet certain covenants in our existing debt agreements.

Current economic conditions have adversely effected the valuation of our hotels which may result in further impairment charges on our properties.

We analyze our assets for impairment in several situations, including when a property has current or projected losses from operations, when it becomes more likely than not that a hotel will be sold before the end of its previously estimated useful life, or when other material trends, contingencies or changes in circumstances indicate that a triggering event has occurred that indicate an asset's carrying value may not be recoverable. For impaired assets, we record an impairment charge equal to the excess of the property's carrying value over its fair value. Our operating results for 2009 included \$131 million of impairment charges related to our consolidated hotels and our European joint venture. As a result of continued economic weakness, we may incur additional impairment charges, which will negatively affect our results of operations. We can provide no assurance that any impairment loss recognized would not be material to our results of operations. See "Management's Discussion and Analysis of Financial Condition and Results of Operations—Critical Accounting Policies."

Our revenues and the value of our properties are also subject to other conditions affecting the lodging industry.

The lodging industry is subject to changes in the travel patterns of business and leisure travelers, both of which are affected by the strength of the economy, as discussed above, as well as other factors. Changes in travel patterns of both business and leisure travelers may create difficulties for the industry over the long-term and adversely affect our results. Our results of operations and any forecast we make, may be affected and can change based on the following risks:

- changes in the international, national, regional and local economic climate;
- changes in business and leisure travel patterns;
- the effect of terrorist attacks and terror alerts in the United States and internationally, as well as other geopolitical disturbances;
- supply growth in markets where we own hotels, which may adversely affect demand at our properties;
- the attractiveness of our hotels to consumers relative to our competition;
- the performance of the managers of our hotels;
- outbreaks of disease;
- changes in room rates and increases in operating costs due to inflation and other factors; and
- unionization of the labor force at our hotels.

Disruptions in the financial markets may adversely affect our business and results of operations, our ability to obtain financing on reasonable and acceptable terms, our ability to hedge our foreign currency exchange risk and the market price of our common stock.

The United States and global stock and credit markets have experienced significant price volatility, dislocations and liquidity disruptions, all of which have caused market prices of the stocks of many companies to fluctuate substantially and the spreads on prospective and outstanding debt financings to widen considerably. These circumstances have materially impacted liquidity in the financial markets, which made terms for certain financings materially less attractive, and, in some cases, resulted in the lack of availability of certain types of financing. While conditions in the credit markets have improved since their initial disruption, continued uncertainty in the stock and credit markets may negatively impact our ability to access additional short-term and long-term financing on reasonable terms or at all, which would negatively impact our liquidity and financial condition. A prolonged downturn in the stock or credit markets may cause us to seek alternative sources of potentially less attractive financing and may negatively impact our ability to enter into derivative contracts in order to hedge risks associated with changes in interest rates and foreign currency exchange rates. These

disruptions in the financial markets also may adversely affect our credit rating and the market value of our common stock. While we believe we have adequate sources of liquidity with which to meet our anticipated requirements for working capital, debt service and capital expenditures for the foreseeable future, if our operating results worsen significantly and our cash flow or capital resources prove inadequate, or if interest rates increase significantly, we could face liquidity problems that could materially and adversely affect our results of operations and financial condition.

We depend on external sources of capital for future growth and we may be unable to access capital when necessary.

Unlike regular C corporations, we must finance our growth and fund debt repayments largely with external sources of capital because we are required to distribute to our stockholders at least 90% of our taxable income (other than net capital gain) in order to qualify as a REIT, including taxable income we recognize for federal income tax purposes but with regard to which we do not receive cash. Our ability to access the external capital we require could be hampered by a number of factors, many of which are outside of our control, including credit market conditions as discussed above, unfavorable market perception of our growth potential, decreases in our current and estimated future earnings, or decreases in the market price of Host's common stock. Our ability to access additional capital also may be limited by the terms of our existing indebtedness, which, under certain circumstances, restrict our incurrence of debt and the payment of distributions. The occurrence of any of these factors, individually or in combination, could prevent us from being able to obtain the external capital we require on terms that are acceptable to us or at all and the failure to obtain necessary external capital could have a material adverse effect on our ability to finance our future growth.

We have substantial debt and may incur additional debt.

As of February 17, 2010, we and our subsidiaries had total indebtedness of approximately \$5.4 billion. Our substantial indebtedness has important consequences in that it currently requires us to dedicate a significant portion of our cash flow from operations to debt service payments, which reduces the availability of our cash flow to fund working capital, capital expenditures, expansion efforts, dividends and other general corporate purposes. Additionally, it could:

- make it more difficult for us to satisfy our obligations with respect to our indebtedness;
- limit our ability in the future to undertake refinancings of our debt or obtain financing for expenditures, acquisitions, development or other general corporate purposes on terms and conditions acceptable to us, if at all; or
- affect adversely our ability to compete effectively or operate successfully under adverse economic conditions.

If our cash flow and working capital are not sufficient to fund our expenditures or service our indebtedness, we will have to raise additional funds through:

- sales of our equity;
- the incurrence of additional permitted indebtedness by Host LP; or
- the sale of our assets.

We cannot make any assurances that any of these sources of funds will be available to us or, if available, will be on terms that we would find acceptable or in amounts sufficient to meet our obligations or fulfill our business plan.

The terms of our debt place restrictions on us and our subsidiaries, which reduce our operational flexibility and create default risks.

The documents governing the terms of our existing senior notes and our credit facility contain covenants that place restrictions on us and our subsidiaries. These covenants restrict, among other things, our ability and the ability of our subsidiaries to:

- conduct acquisitions, mergers or consolidations, unless the successor entity in such transaction assumes our indebtedness;
- incur additional debt in excess of certain thresholds and without satisfying certain financial metrics;
- create liens securing indebtedness, unless an effective provision is made to secure our other indebtedness by such liens;
- sell assets without using the proceeds from such sales for certain permitted uses or to make an offer to repay or repurchase outstanding indebtedness;
- make capital expenditures in excess of certain thresholds;
- pay dividends without satisfying certain financial metrics; and
- conduct transactions with affiliates other than on an arms length basis and, in certain instances, without obtaining opinions as to the fairness of such transactions.

Certain covenants in the credit facility also require us and our subsidiaries to meet financial performance tests. If we fail to meet such tests, the restrictive covenants in the applicable indenture(s), the credit facility and the documents governing our other debt (including our mortgage debt) will reduce our flexibility in conducting our operations and will limit our ability to engage in activities that may be in our long-term best interest. Failure to comply with these restrictive covenants could result in an event of default that, if not cured or waived, could result in the acceleration of all or a substantial portion of our debt. For a detailed description of the covenants and restrictions imposed by the documents governing our indebtedness, see "Management's Discussion and Analysis of Financial Condition and Results of Operations—Financial Condition".

Our ability to pay dividends may be limited or prohibited by the terms of our indebtedness or preferred stock.

We are, and may in the future become, party to agreements and instruments that restrict or prevent the payment of dividends on our classes and series of capital stock. Under the terms of Host LP's credit facility and senior notes indenture, distributions to Host by Host LP, upon which Host depends in order to obtain the cash necessary to pay dividends, are permitted only to the extent that, at the time of the distribution, Host LP can satisfy certain financial covenant tests (concerning leverage, fixed charge coverage and unsecured interest coverage) and meet other requirements.

Under the terms of our outstanding Class E Preferred Stock, we are not permitted to pay dividends on our common stock unless all cumulative dividends have been paid (or funds for payment have been set aside for payment). The amount of aggregate dividends that accrue on the Class E Preferred Stock each quarter is approximately \$2.2 million. In the event that we fail to pay the accrued dividends on our Class E Preferred Stock for any reason, including any restriction on paying such dividends under the terms of our debt instruments (as discussed above), dividends will continue to accrue on such preferred stock and we will be prohibited from paying any dividends on our common stock until all such accrued but unpaid dividends on our Class E Preferred Stock have been paid (or funds for such payment have been set aside).

Defaulting on our mortgage debt could adversely affect our business.

As of February 17, 2010, 11 of our hotels and assets related thereto are subject to mortgages in an aggregate amount of approximately \$1.1 billion. Although the debt is generally non-recourse to us, if these hotels do not produce adequate cash flow to service the debt secured by such mortgages, the mortgage lenders could call a



default on these assets. Generally, we would expect to negotiate with the lender prior to the occurrence of a default to pursue other options, such as a deed in lieu of foreclosure. However, we may opt to allow such default to occur rather than make the necessary mortgage payments with funds from other sources. Host LP's senior notes indenture and credit facility contain cross-default provisions, which, depending upon the amount of secured debt in default, could cause a cross-default under both of these agreements. Host LP's credit facility, which contains a more restrictive cross-default provision than the senior notes indenture, provides that a credit facility default will occur in the event that Host LP defaults on non-recourse secured indebtedness in excess of 1% (or approximately \$150 million as of December 31, 2009) of its total assets (using undepreciated real estate book values). For this and other reasons, permitting a default could adversely affect our long-term business prospects.

Our mortgage debt contains provisions that may reduce our liquidity.

Certain of our mortgage debt requires that, to the extent cash flow from the hotels which secure such debt drops below stated levels, we escrow cash flow after the payment of debt service until operations improve above the stated levels. In some cases, the lender has the right under certain circumstances to apply the escrowed amount to the outstanding balance of the mortgage debt. If such provisions are triggered, there can be no assurance that the affected properties will achieve the minimum cash flow levels required to trigger a release of any escrowed funds. The amounts required to be escrowed may be material and may negatively affect our liquidity by limiting our access to cash flow after debt service from these mortgaged properties.

An increase in interest rates would increase our interest costs on our credit facility and on any floating rate debt we incur and could adversely impact our ability to refinance existing debt or sell assets.

Interest payments for borrowings on our credit facility, the mortgages on our Orlando World Center Marriott and JW Marriott, Washington, D.C. properties and the floating interest rate swaps linked to our Newport Beach Marriott/Ritz-Carlton Naples mortgage are based on floating rates. To the extent that we draw on the credit facility, an increase in interest rates will reduce our cash flow available for other corporate purposes, including investments in our portfolio. Further, rising interest rates could limit our ability to refinance existing debt when it matures and increase interest costs on any debt that is refinanced. We may from time to time enter into agreements such as interest rate swaps, caps, floors and other interest rate hedging contracts. While these agreements may lessen the impact of rising interest rates, they also expose us to the risk that other parties to the agreements will not perform or that the agreements will be unenforceable. In addition, an increase in interest rates could decrease the amount third parties are willing to pay for our assets, thereby limiting our ability to dispose of assets as part of our business strategy.

Rating agency downgrades may increase our cost of capital.

Our senior notes and our preferred stock are rated by Moody's Investors Service, Standard & Poor's Ratings Services and Fitch Ratings. These independent rating agencies may elect to downgrade their ratings on our senior notes and our preferred stock at any time. Such downgrades may negatively affect our access to the capital markets and increase our cost of capital.

Our expenses may not decrease if our revenue decreases.

Many of the expenses associated with owning and operating hotels, such as debt-service payments, property taxes, insurance, utilities, and employee wages and benefits, are relatively inflexible and do not necessarily decrease in tandem with a reduction in revenue at the hotels. Our expenses also will be affected by inflationary increases, and certain costs, such as wages, benefits and insurance, may exceed the rate of inflation in any given period and, in the event of a significant decrease in demand, we may not be able to reduce the size of hotel work-forces in order to decrease wages and benefits. Our managers may be unable to offset any such increased expenses with higher room rates. Any of our efforts to reduce operating costs or failure to make scheduled capital expenditures also could adversely affect the future growth of our business and the value of our hotel properties.

Our acquisition of additional properties may have a significant effect on our business, liquidity, financial position and/or results of operations.

As part of our business strategy, we seek to acquire luxury and upper upscale hotel properties. We may acquire properties through various structures, including transactions involving portfolios, single assets, joint ventures and acquisitions of all or substantially all of the securities or assets of other REITs or similar real estate entities. We anticipate that our acquisitions will be financed through a combination of methods, including proceeds from Host equity offerings, issuance of limited partnership interests of Host LP, advances under our credit facility, the incurrence or assumption of indebtedness and proceeds from the sales of assets. Continued disruptions in credit markets may limit our ability to finance acquisitions and may limit the ability of purchasers to finance hotels and adversely affect our disposition strategy and our ability to use disposition proceeds to finance acquisitions.

We may, from time to time, be in the process of identifying, analyzing and negotiating possible acquisition transactions and we expect to continue to do so in the future. We cannot provide any assurances that we will be successful in consummating future acquisitions on favorable terms or that we will realize the benefits that we anticipate from the acquisitions that we consummate. Our inability to consummate one or more acquisitions on such terms, or our failure to realize the intended benefits from one or more acquisitions, could have a significant adverse effect on our business, liquidity, financial position and/or results of operations, including as a result of our incurrence of additional indebtedness and related interest expense and our assumption of unforeseen contingent liabilities.

We do not control our hotel operations and we are dependent on the managers of our hotels.

Since federal income tax laws restrict REITs and their subsidiaries from operating or managing hotels, we do not operate or manage our hotels. Instead, we lease substantially all of our hotels to subsidiaries which qualify as "taxable REIT subsidiaries" under applicable REIT laws, and our taxable REIT subsidiaries retain third-party managers to operate our hotels pursuant to management agreements. Our cash flow from the hotels may be adversely affected if our managers fail to provide quality services and amenities or if they or their affiliates fail to maintain a quality brand name. While our taxable REIT subsidiaries monitor the hotel managers' performance, we have limited recourse under our management agreements if we believe that the hotel managers are not performing adequately. In addition, from time to time, we have had, and continue to have, differences with the managers of our hotels over their performance and compliance with the terms of our management agreements. We generally resolve issues with our managers through discussions and negotiations. However, if we are unable to reach satisfactory results through discussions and negotiations, we may choose to litigate the dispute or submit the matter to third-party dispute resolution. Failure by our hotel managers to fully perform the duties agreed to in our management agreements could adversely affect our results of operations. Our hotel managers or their affiliates manage, and in some cases own, have invested in, or provided credit support or operating guarantees to hotels that compete with our hotels, all of which may result in conflicts of interest. As a result, our hotel managers have in the past made, and may in the future make, decisions regarding competing lodging facilities that are not or would not be in our best interest.

We are subject to risks associated with the employment of hotel personnel, particularly with hotels that employ unionized labor.

We have entered into management agreements with third-party managers to operate our hotel properties. Our third-party managers are responsible for hiring and maintaining the labor force at each of our hotels. Although we do not directly employ or manage employees at our consolidated hotels, we are subject to many of the costs and risks generally associated with the hotel labor force, particularly those hotels with unionized labor. From time to time, hotel operations may be disrupted as a result of strikes, lockouts, public demonstrations or other negative actions and publicity. We also may incur increased legal costs and indirect labor costs as a result of contract disputes or other events. Additionally, hotels where our managers have collective bargaining agreements with employees (approximately 21% of our current portfolio, by revenues) are more highly affected

by labor force activities than others. The resolution of labor disputes or re-negotiated labor contracts could lead to increased labor costs, either by increases in wages or benefits or by changes in work rules that raise hotel operating costs. Furthermore, labor agreements may limit the ability of our managers to reduce the size of hotel workforces during an economic downturn because collective bargaining agreements are negotiated between the managers of our hotels and labor unions. We do not have the ability to control the outcome of these negotiations.

Our hotels have an ongoing need for renovations and potentially significant capital expenditures in order to remain competitive in the marketplace, maintain brand standards or to comply with applicable laws or regulations. The timing and costs of such renovations or improvements may result in reduced operating performance during construction and may not improve the return on these investments.

In addition to capital expenditures required by our loan agreements or agreements with our hotel managers, we will need to make capital expenditures in order to remain competitive with other hotels, to maintain the economic value of our hotels and to comply with applicable laws and regulations. The timing of these improvements can affect hotel performance, particularly if the improvements require closures of a significant number of rooms or other features of the hotels, such as ballrooms, meeting space and restaurants. These capital improvements reduce the availability of cash for other purposes and are subject to cost overruns and delays. In addition, because we depend on external sources of capital, we may not have the necessary funds to invest and, if we fail to maintain our properties in accordance with brand standards set by our managers, the manager may terminate the management agreement. Moreover, we may not necessarily realize a significant, or any, improvement in the performance of the hotels in which we make these investments.

The ownership of hotels outside the United States and the expansion of our business into new markets outside of the United States will expose us to risks relating to owning hotels in those international markets.

Part of our business strategy is to expand our presence internationally through joint ventures. We currently own directly seven hotels located outside the United States and are a party to joint ventures that own 11 hotels in Europe. We also are a party to another joint venture through which we are exploring investment opportunities throughout Asia and Australia. We may have difficulty managing our expansion into new geographic markets where we have limited knowledge and understanding of the local economy, an absence of business relationships in the area, or unfamiliarity with local governmental and permitting procedures and regulations. There are risks inherent in conducting business internationally, which include:

- employment laws and practices;
- tax laws which may provide for income or other tax rates that exceed those of the U.S. and which may provide that our foreign earnings are subject to dividend withholding requirements or other restrictions;
- compliance with and unexpected changes in regulatory requirements or monetary policy;
- the willingness of domestic or foreign lenders to provide financing and changes in the availability, cost and terms of such financing;
- adverse changes in local, political, economic and market conditions;
- insurance coverage related to terrorist events;
- changes in interest rates and/or the currency exchange rates;
- regulations regarding the incurrence of debts; and
- difficulties in complying with U.S. rules governing REITs while operating internationally.

Any of these factors could adversely affect our ability to obtain all of the intended benefits of our international expansion. If we do not effectively manage our geographic expansion and successfully integrate the foreign hotels into our organization, our operating results and financial condition may be adversely affected.

We may acquire hotel properties through joint ventures with third parties that could result in conflicts.

We have made a significant investment in a European joint venture which owns 11 hotels in Europe and have formed another joint venture to explore investment opportunities in Asia and Australia. We may, from time to time, invest as a co-venturer in other entities holding hotel properties instead of purchasing hotel properties directly. Co-venturers often share control over the operation of a joint venture. Actions by a co-venturer could subject the assets to additional risk as a result of any of the following circumstances:

- our co-venturer might have economic or business interests or goals that are inconsistent with our, or the joint venture's, interests or goals; or
- our co-venturer may be in a position to take action contrary to our instructions or requests or contrary to our policies or objectives.

Although we generally will seek to maintain sufficient control of any joint venture in order to permit our objectives to be achieved, we might not be able to take action without the approval of our joint venture partners.

Our management agreements could affect the sale or financing of our hotels.

Under the terms of our management agreements, we generally may not sell, lease or otherwise transfer our hotels unless the transferee is not a competitor of the manager and the transferee assumes the related management agreements and meets specified other conditions. Our ability to finance or sell our properties, depending upon the structure of such transactions, may require the manager's consent. If the manager does not consent to such sale or financing, we may be precluded from taking actions in our best interest.

Future terrorist attacks or changes in terror alert levels could adversely affect us.

Previous terrorist attacks in the United States and subsequent terrorist alerts have adversely affected the travel and hospitality industries over the past several years. The impact that terrorist attacks in the United States or elsewhere could have on domestic and international markets and our business in particular is indeterminable, but it is possible that such attacks or the threat of such attacks could have a material adverse effect on our business, our ability to finance our business, our ability to insure our properties and/or our results of operations and financial condition as a whole.

We may not be able to recover fully under our existing terrorism insurance for losses caused by some types of terrorist acts, and federal terrorism legislation does not ensure that we will be able to obtain terrorism insurance in adequate amounts or at acceptable premium levels in the future.

We obtain terrorism insurance as part of our all-risk property insurance program, as well as our general liability and directors' and officers' coverage. However, our all-risk policies have limitations, such as per occurrence limits, annual aggregate coverage limits and sublimits, all of which might have to be shared proportionally across participating hotels under certain loss scenarios. Also, all-risk insurers only have to provide terrorism coverage to the extent mandated by the Terrorism Risk Insurance Program Reauthorization Act ("TRIPRA"). Property damage related to war and to nuclear, radiological, biological and chemical incidents is excluded under our policies. While TRIPRA will reimburse insurers for losses resulting from nuclear, radiological, biological and chemical perils, TRIPRA does not require insurers to offer coverage for these perils and, to date, insurers are not willing to provide this coverage, even with government reinsurance. Host has a wholly-owned captive insurance company through which it obtains a policy of nuclear, biological, chemical and radiological ("NBCR") coverage. This captive insurer has the same ability as other insurance companies to apply to the U.S. Treasury for reimbursement, as provided for in TRIPRA, and is subject to the same deductibles and co-insurance obligations. This potential reimbursement applies to property insurance only, and not to general liability or directors' and officers' insurance, and there are no assurances that we will be able to recover any or all of our NCBR losses under this program.

²⁵

We may be unable to satisfy the insurance requirements of our lenders.

Certain of our mortgage debt agreements for our properties and properties held by our European joint venture require us to maintain property insurance provided by carriers maintaining minimum ratings from Standard & Poor's, A.M. Best or other rating agencies. Several of our mortgages contain requirements for the financial strength of insurers to be rated as high as AA by Standard & Poor's. Due to upheavals in the financial markets, the number of insurers that carry that rating has been decreasing for a number of years. In prior years, we have still been able to satisfy these requirements through the use of a fronting policy or credit wrap from an AA-rated insurer for a reasonable cost. With the stress in the financial markets, these arrangements have become scarce and expensive, and we are working with our lenders with respect to several mortgage loans in order to modify their financial strength requirements. In 2009, in all cases where our insurance carriers did not meet the minimum financial strength requirements, we were able to obtain waivers from the lenders or they have provided written assurances that they are satisfied with the makeup of our pool of insurance providers and thereby avoided the costs of obtaining a credit wrap. We cannot provide assurances that each of our lenders will continue to be satisfied with our insurance coverage, or with the rating levels of our carriers, or that our carriers will not be downgraded further. If any of these lenders becomes dissatisfied with our insurance coverage or the ratings of our insurance would be borne by the property or properties securing the loans. Also, the premiums associated with such coverage may be considerably higher than those associated with our current insurance coverage.

Some potential losses are not covered by insurance.

We, or our hotel managers, carry comprehensive insurance coverage for general liability, property, business interruption and other risks with respect to all of our hotels and other properties. These policies offer coverage features and insured limits that we believe are customary for similar types of properties. Generally, our "all-risk" property policies provide coverage that is available on a per-occurrence basis and that, for each occurrence, has an overall limit, as well as various sub-limits, on the amount of insurance proceeds we can receive. Sub-limits exist for certain types of claims, such as service interruption, debris removal, expediting costs, landscaping replacement and natural disasters such as earthquakes and hurricanes. The dollar amounts of these sub-limits are significantly lower than the dollar amounts of the overall coverage limit. In this regard, hotels in certain of our markets, including California and Florida, have in the past been and continue to be particularly susceptible to damage from earthquakes and hurricanes. Recovery under the applicable policies also is subject to substantial deductibles and complex calculations of lost business income. There is no assurance that this insurance, where maintained, will fully fund the rebuilding or restoration of a hotel that is impacted by an earthquake, hurricane, or other natural disaster, or the income lost as a result of the damage. Our property policies also provide that all of the claims from each of our properties resulting from a particular insurable event must be combined together for purposes of evaluating whether the aggregate limits and sub-limits contained in our policies have been exceeded and, in the case where the manager of one of our hotels provides this coverage, any such claims will be combined with the claims of other owners participating in the manager's program for the same purpose. Therefore, if an insurable event occurs that affects more than one of our hotels, or, in the case of hotels where coverage is provided by the management company, affects hotels owned by others, the claims from each affected hotel will be added together to determine whether the aggregate limit or sub-limits, depending on the type of claim, have been reached. Each affected hotel may only receive a proportional share of the amount of insurance proceeds provided for under the policy if the total value of the loss exceeds the aggregate limits available. We may incur losses in excess of insured limits and, as a result, we may be even less likely to receive complete coverage for risks that affect multiple properties, such as earthquakes, hurricanes, or certain types of terrorism.

In addition, there are other risks, such as certain environmental hazards, that may be deemed to fall completely outside the general coverage limits of our policies or may be uninsurable or too expensive to justify coverage. We also may encounter challenges with an insurance provider regarding whether it will pay a particular claim that we believe to be covered under our policy. Should a loss in excess of insured limits or an

uninsured loss occur, or should we be unsuccessful in obtaining coverage from an insurance carrier, we could lose all or a part of the capital we have invested in a property, as well as the anticipated future revenue from the hotel. In that event, we might nevertheless remain obligated for any mortgage debt or other financial obligations related to the property.

Finally, the current disruption in financial markets makes it more difficult to evaluate the stability and net assets or capitalization of insurance companies and any insurer's ability to meet its claim payment obligations.

Litigation judgments or settlements could have a significant adverse effect on our financial condition.

We are involved in various legal proceedings in the normal course of business. We are vigorously defending each of these claims. On February 8, 2010, we received an adverse jury verdict in a trial in the 166th Judicial District Court of Bexar County, Texas involving the sale of land encumbered by a ground lease for the San Antonio Marriott Rivercenter. See "Legal Proceedings" for more information on the verdict and see "Management's Discussion and Analysis of Financial Condition and Results of Operations—Other Income Statement Line Items" for a discussion of the fourth quarter 2009 litigation accrual. There are no other claims seeking relief that, if granted, would have a significant effect on our financial condition or results of operations. We could, however, become the subject of claims by the operators of our hotels, individuals or companies who use our hotels, our investors, our joint venture partners or regulating entities, which could have a significant adverse effect on our financial condition and performance.

We may be subject to unknown or contingent liabilities related to hotels or businesses we acquire.

Assets and entities that we have acquired, or may in the future acquire, may be subject to unknown or contingent liabilities for which we may have no recourse, or only limited recourse, against the sellers. In general, the representations and warranties provided under the transaction agreements may not survive long enough for us to become aware of such liabilities and seek recourse against our sellers. While we usually require the sellers to indemnify us with respect to breaches of representations and warranties that survive, such indemnification is often limited and subject to various materiality thresholds, a significant deductible or an aggregate cap on losses. As a result, there is no guarantee that we will recover any amounts with respect to losses due to breaches by the sellers of their representations and warranties. The total amount of costs and expenses that may be incurred with respect to liabilities associated with acquired hotels and entities may exceed our expectations, plus we may experience other unanticipated adverse effects, all of which may adversely affect our revenues, expenses, operating results and financial condition. Finally, indemnification agreements between us and the sellers typically provide that the sellers will retain certain specified liabilities relating to the assets and entities acquired by us. While the sellers are generally contractually obligated to pay all losses and other expenses relating to survival limitations, materiality thresholds, deductibles or caps on losses, there can be no guarantee that such arrangements will not require us to incur losses or other expenses as well.

We depend on our key personnel.

Our success depends on the efforts of our executive officers and other key personnel. None of our key personnel have employment agreements and we do not maintain key person life insurance for any of our executive officers. We cannot assure you that these key personnel will remain employed by us. While we believe that we could find replacements for these key personnel, the loss of their services could have a significant adverse effect on our financial performance.

Exchange rate fluctuations could adversely affect our financial results.

As a result of the expansion of our international operations, currency exchange rate fluctuations could affect our results of operations and financial position. We expect to generate an increasing portion of our revenue and expenses in such foreign currencies as the Euro, the Canadian Dollar, the Mexican Peso, the British Pound, the

Polish Zloty and the Chilean Peso. Although we may enter into foreign exchange agreements with financial institutions in order to reduce our exposure to fluctuations in the value of these and other foreign currencies, these hedging transactions, if entered into, will not eliminate that risk entirely. To the extent that we are unable to match revenue received in foreign currencies with costs paid in the same currency, exchange rate fluctuations could have a negative impact on our results of operations and financial condition. Additionally, because our consolidated financial results are reported in U.S. Dollars, if we generate revenues or earnings in other currencies, the conversion of those results into U.S. Dollars can result in an increase or decrease in the amount of those revenues or earnings.

Applicable REIT laws may restrict certain business activities.

As a REIT, Host is subject to various restrictions on its income, assets and activities. Business activities that could be impacted by applicable REIT laws include, but are not limited to, activities such as developing alternative uses of real estate, including the development and/or sale of timeshare or condominium units. Due to these restrictions, we anticipate that we will conduct certain business activities, including those mentioned above, in one or more of our taxable REIT subsidiaries. Our taxable REIT subsidiaries are taxable as regular C corporations and are subject to federal, state, local, and, if applicable, foreign taxation on their taxable income.

We may be unable to sell properties because real estate investments are inherently illiquid.

Real estate properties generally cannot be sold quickly and, accordingly, we may not be able to vary our portfolio promptly in response to economic or other conditions. The inability to respond promptly to changes in the performance of our investments could adversely affect our financial condition and our ability to service our debt. In addition, under the federal income tax laws applicable to REITs, we may be limited in our ability to recognize the full economic benefit from a sale of our assets.

Our ground lease payments may increase faster than the revenues we receive on the hotels situated on the leased properties.

As of December 31, 2009, 35 of our hotels are subject to third-party ground leases (encumbering all or a portion of the hotel). These ground leases generally require periodic increases in ground rent payments, which payments are often based on economic indicators such as the Consumer Price Index. Our ability to pay ground rent could be adversely affected to the extent that our hotel revenues do not increase at the same or a greater rate than the increases in rental payments under the ground leases. In addition, if we were to sell a hotel encumbered by a ground lease, the buyer would have to assume the ground lease, which may result in a lower sales price.

Environmental problems are possible and can be costly.

We believe that our properties comply in all material respects with applicable environmental laws. Unidentified environmental liabilities could arise, however, and could have a material adverse effect on our financial condition and performance. Federal, state and local laws and regulations relating to the protection of the environment may require a current or previous owner or operator of real estate to investigate and remediate hazardous or toxic substances or petroleum product releases at the property. The owner or operator may have to pay a governmental entity or third parties for property damage and for investigation and remediation costs incurred by the parties in connection with the contamination. These laws typically impose clean-up responsibility and liability without regard to whether the owner or operator knew of or caused the presence of the contaminants. Even if more than one person may have been responsible for the contamination, each person covered by the environmental laws may be held responsible for all of the clean-up costs incurred. In addition, third parties may sue the owner or operator of a site for damages and costs resulting from environmental contamination emanating from that site. Environmental laws also govern the presence, maintenance and removal of asbestos. These laws require that owners or operators of buildings containing asbestos properly manage and maintain the asbestos, that they notify and train those who may come into contact with asbestos and that they undertake special precautions, including removal or other abatement, if asbestos would be disturbed during renovation or demolition of a



building. These laws may impose fines and penalties on building owners or operators who fail to comply with these requirements and may allow third parties to seek recovery from owners or operators for personal injury associated with exposure to asbestos fibers.

Compliance with other government regulations can be costly.

Our hotels are subject to various other forms of regulation, including Title III of the Americans with Disabilities Act, building codes and regulations pertaining to fire and life safety. Compliance with those laws and regulations could require substantial capital expenditures. These regulations may be changed from time-to-time, or new regulations adopted, resulting in additional costs of compliance, including potential litigation. Any increased costs could have a material adverse effect on our business, financial condition or results of operations.

The acquisition contracts relating to some hotels limit our ability to sell or refinance those hotels.

For reasons relating to federal and state income tax considerations of the former and current owners of three hotels, we have agreed to restrictions on selling the hotels, or repaying or refinancing the mortgage debt for varying periods, depending on the hotel. Two of these agreements will expire in 2010 and the third will expire in 2028. As a result, even if it were in our best interest to sell these hotels or repay or otherwise reduce the level of the mortgage debt on such hotels, it may be difficult or costly to do so during their respective lock-out periods. In specified circumstances, we may agree to similar restrictions in connection with future hotel acquisitions.

Risks of Ownership of Host's Common Stock

There are limitations on the acquisition of Host common stock and changes in control.

Host's charter and bylaws, the partnership agreement of Host LP, and the Maryland General Corporation Law contain a number of provisions, the exercise or existence of which could delay, defer or prevent a transaction or a change in control that might involve a premium price for our stockholders or Host LP unit holders or otherwise be in their best interests, including the following:

Restrictions on transfer and ownership of Host's stock. To maintain Host's qualification as a REIT for federal income tax purposes, not more than 50% in value of Host's outstanding shares of capital stock may be owned in the last half of the taxable year, directly or indirectly, by five or fewer individuals, which, as defined in the Internal Revenue Code (the "Code"), may include certain entities. Because such ownership could jeopardize Host's qualification as a REIT, a person cannot own, directly or by attribution, 10% or more of an interest in a Host lessee, nor can a Host lessee of any partnership in which Host is a partner own, directly or by attribution, 10% or more of Host's shares, in each case unless exempted by Host's Board of Directors.

Host's charter prohibits ownership, directly or by virtue of the attribution provisions of the Code, by any person or persons acting as a group, of more than 9.8% in value or number, whichever is more restrictive, of shares of Host's outstanding common stock, preferred stock or any other stock, each considered as a separate class or series for this purpose. Together, these limitations are referred to as the "ownership limit."

Stock acquired or held in violation of the ownership limit will be transferred automatically to a trust for the benefit of a designated charitable beneficiary, and the intended acquiror of the stock in violation of the ownership limit will not be entitled to any distributions thereon, to vote those shares of stock or to receive any proceeds from the subsequent sale of the stock in excess of the lesser of the price paid for the stock or the amount realized from the sale. A transfer of shares of Host's stock to a person who, as a result of the transfer, violates the ownership limit may be void under certain circumstances, and, in any event, would deny that person any of the economic benefits of owning shares of Host's stock in excess of the ownership limit. These restrictions on transfer and ownership will not apply if Host's Board of Directors determines that it is no longer in our best interests to continue to qualify as a REIT or that compliance with the restrictions on transfer is no longer required for Host to qualify as a REIT.

- *Removal of Board of Directors.* Host's charter provides that, except for any directors who may be elected by holders of a class or series of shares of capital stock other than common stock, directors may be removed only for cause and only by the affirmative vote of stockholders holding at least two-thirds of all the votes entitled to be cast in the election of directors. Vacancies on Host's Board of Directors may be filled by the affirmative vote of the remaining directors (except that a vacancy resulting from an increase in the number of directors may be filled by a majority vote of the entire Board of Directors) and, in the case of a vacancy resulting from the removal of a director, by the stockholders by the affirmative vote of at least two-thirds of votes entitled to be cast in the election of directors.
- Preferred shares; classification or reclassification of unissued shares of capital stock without stockholder approval. Host's charter provides that the total number of shares of stock of all classes that we have authority to issue is 1,100,000,000, consisting of 1,050,000,000 shares of common stock and 50,000,000 shares of preferred stock. Host's Board of Directors has the authority, without a vote of stockholders, to classify or reclassify any unissued shares of stock, including common stock into preferred stock or vice versa, and to establish the preferences and rights of any preferred or other class or series of shares to be issued. Because the Board of Directors has the power to establish the preferences and rights of additional classes or series of stock without a stockholder vote, Host's Board of Directors may give the holders of any class or series of stock preferences, powers and rights, including voting rights, senior to the rights of holders of existing stock.
- *Maryland business combination law.* Under the Maryland General Corporation Law, specified "business combinations," including specified issuances of equity securities, between a Maryland corporation and any person who owns 10% or more of the voting power of the corporation's then outstanding shares, or an affiliate or associate of the corporation who, at any time during the two year period prior to the date in question, was the beneficial owner of 10% or more of the voting power of the outstanding stock of the corporation (each, an "interested stockholder"), or an affiliate of the interested stockholder, are prohibited for five years after the most recent date on which the interested stockholder becomes an interested stockholder. Thereafter, any of these specified business combinations must be approved by 80% of the votes entitled to be cast by the holders of outstanding voting shares and by two-thirds of the votes entitled to be cast by the holders of voting shares other than voting shares held by the interested stockholder unless, among other conditions, the corporation's common stockholders receive a minimum price, as defined in the Maryland General Corporation Law, for their shares and the consideration is received in cash or in the same form as previously paid by the interested stockholder. As a Maryland corporation, Host is subject to the Maryland business combination statute. The statute permits various exemptions from its provisions, including business combinations that are exempted by the board of directors before the time that the interested stockholder becomes an interested stockholder. The Board of Directors has not granted any such exceptions at this time.
- *Maryland control share acquisition law.* Under the Maryland General Corporation Law, "control shares" acquired in a "control share acquisition" have no voting rights except to the extent approved by the affirmative vote of holders of two-thirds of the votes entitled to be cast on the matter, excluding shares owned by the acquiror, by officers or by directors who are employees of the corporation. "Control shares" are voting shares which, if aggregated with all other voting shares owned by the acquiror or over which the acquiror is able to exercise or direct the exercise of voting power (except solely by virtue of a revocable proxy), would entitle the acquiror to exercise voting power in electing directors within one of the following ranges of voting power: (1) one-tenth or more but less than one-third, (2) one-third or more but less than a majority or (3) a majority or more of the voting power. Control shares do not include shares the acquiring person is then entitled to vote as a result of having previously obtained stockholder approval. A "control share acquisition" means the acquisition of control shares, subject to specified exceptions. Our bylaws contain a provision exempting us from the control share provisions of the Maryland General Corporation Law. There can be no assurance that this provision will not be amended or eliminated at any time in the future.

- *Merger, consolidation, share exchange and transfer of Host's assets.* Under Maryland law and Host's charter, subject to the terms of any outstanding class or series of capital stock, we can merge with or into another entity, consolidate with one or more other entities, participate in a share exchange or transfer Host's assets within the meaning of the Maryland General Corporation Law if approved (1) by Host's Board of Directors in the manner provided in the Maryland General Corporation Law and (2) by Host's stockholders holding two-thirds of all the votes entitled to be cast on the matter, except that any merger of Host with or into a trust organized for the purpose of changing Host's form of organization from a corporation to a trust requires only the approval of Host's stockholders holding a majority of all votes entitled to be cast on the merger. Under the Maryland General Corporation Law, specified mergers may be approved without a vote of stockholders and a share exchange is only required to be approved by a Maryland corporation by its board of directors if the corporation is the successor entity. Host's voluntary dissolution also would require approval of stockholders holding two-thirds of all the votes entitled to be cast on the matter.
- *Certain charter and bylaw amendments.* Host's charter contains provisions relating to restrictions on transfer and ownership of Host's stock, fixing the size of the Board of Directors within the range set forth in the charter, removal of directors, the filling of vacancies, exculpation and indemnification of directors, calling special stockholder meetings and others, all of which may be amended only by a resolution adopted by the Board of Directors and approved by Host's stockholders holding two-thirds of the votes entitled to be cast on the matter. Other charter amendments generally require approval of the Board and the affirmative vote of holders of a majority of the votes entitled to be cast on the matter. As permitted under the Maryland General Corporation Law, Host's bylaws provide that directors have the exclusive right to amend Host's bylaws. These provisions may make it more difficult to amend Host's charter and bylaws to alter the provisions described herein that could delay, defer or prevent a transaction or a change in control or the acquisition of Host common stock, without the approval of the Board of Directors.

Shares of Host's common stock that are or become available for sale could affect the share price of Host's common stock.

Sales of a substantial number of shares of Host's common stock, or the perception that sales could occur, could adversely affect prevailing market prices for Host's common stock. In addition, holders of units of limited partnership interest of Host LP, whose OP units may be redeemed, at Host's election, in exchange for common stock, will be able to sell those shares freely, unless the person is our affiliate and resale of the affiliate's shares is not covered by an effective registration statement. As of December 31, 2009, there are approximately 11.7 million OP units outstanding that are redeemable, at Host's election, for Host common stock. Further, a substantial number of shares of Host's common stock have been and will be issued or reserved for issuance from time to time under our employee benefit plans. We maintain two stock based compensation plans: the comprehensive stock plan, whereby we may award to participating employees and directors (i) restricted shares of common stock, (ii) options to purchase common stock and (iii) deferred shares of common stock, and an employee stock purchase plan. At December 31, 2009, there were approximately 19.2 million shares of common stock reserved and available for issuance under the comprehensive stock plan, and there were 5.7 million shares of restricted stock outstanding and 0.5 million options exercisable with a weighted average exercise price of \$5.46 per share.

Also as of December 31, 2009, Host LP has outstanding \$1,251 million principal amount of exchangeable senior debentures that could become exchangeable under certain conditions for shares of Host common stock. The principal portion for \$526 million face amount of such exchangeable debentures is cash-settled, and therefore no shares would be issued unless our share price exceeded the exchange rate for this series of debentures of \$31.23 as of December 31, 2009. For another \$400 million of such exchangeable debentures, Host has the option to issue cash, shares of Host common stock or any combination thereof in settlement of the debentures should they be presented for exchange.

In August 2009, Host entered into a Sales Agency Financing Agreement with BNY Mellon Capital Markets, LLC, through which Host may issue and sell, from time to time, shares of common stock having an aggregate offering price of up to \$400 million in "at the market" offerings. As of December 31, 2009, 28 million shares of common stock have been issued and sold pursuant to the program, and shares of common stock having an aggregate offering price of approximately \$110 million remain issuable from time to time under the agreement. Any additional shares of common stock issued by Host, whether issued under this program or otherwise, would be available in the future for sale in the public markets. We can make no prediction about the effect that future sales of common stock would have on the market price of Host common stock.

Our earnings and cash distributions will affect the market price of shares of Host's common stock.

We believe that the market value of a REIT's equity securities is based primarily upon the market's perception of the REIT's growth potential and its current and potential future cash distributions, whether from operations, sales, acquisitions, development or refinancings, and is secondarily based upon the value of the underlying assets. For that reason, shares of Host's common stock may trade at prices that are higher or lower than the net asset value per share. To the extent we retain operating cash flow for investment purposes, working capital reserves or other purposes rather than distributing the cash flow to stockholders, these retained funds, while increasing the value of our underlying assets, may negatively impact the market price of Host's common stock. Our failure to meet the market's expectation with regard to future earnings and cash distributions would likely adversely affect the market price of Host's common stock.

Market interest rates may affect the price of shares of Host's common stock.

We believe that one of the factors that investors consider important in deciding whether to buy or sell shares of a REIT is the dividend rate on the shares, considered as a percentage of the price of the shares, relative to market interest rates. If market interest rates increase, prospective purchasers of REIT shares may expect a higher dividend rate. Thus, higher market interest rates could cause the market price of Host's stock to decrease.

Federal Income Tax Risks

To qualify as a REIT, each of Host and its subsidiary REITs are required to distribute at least 90% of its taxable income, excluding net capital gain, regardless of available cash or outstanding obligations.

To continue to qualify as a REIT, Host is required to distribute to its stockholders with respect to each year at least 90% of our taxable income, excluding net capital gain. To the extent that we satisfy this distribution requirement but distribute less than 100% of our taxable income and net capital gain for the taxable year, we will be subject to federal and state corporate income tax on our undistributed taxable income and net capital gain. In addition, we will be subject to a nondeductible 4% excise tax on the amount, if any, by which distributions made by us with respect to the calendar year are less than the sum of 85% of our ordinary income and 95% of our net capital gain for that year and any undistributed taxable income from prior years less excess distributions from prior years. We intend to make distributions, subject to the availability of cash and in compliance with any debt covenants, to our stockholders in order to comply with the distribution requirement and to avoid the imposition of a significant nondeductible 4% excise tax and will rely for this purpose on distributions from Host LP and its subsidiaries. There are differences in timing between our recognition of taxable income and our receipt of cash available for distribution due to, among other things, the seasonality of the lodging industry and the fact that some taxable income will be "phantom" income, which is taxable income that is not matched by cash flow. Due to transactions entered into in years prior to Host's conversion to a REIT, Host could recognize substantial amounts of "phantom" income in the future. It is possible that these differences between taxable income and the receipt of related cash could require us to borrow funds or to issue additional equity to enable Host to meet the distribution requirement and, therefore, to maintain our REIT status, and to avoid the nondeductible 4% excise tax. In addition, because the REIT distribution requirement prevents Host from retaining earnings, we generally will be required to refinan

Host owns, through Host LP, 100% of the outstanding common stock (and a portion of the outstanding preferred stock) of two entities that have elected to be treated as REITs. Each of these subsidiary REITs of Host will be subject to the same requirements that Host must satisfy in order to qualify as a REIT, including the distribution requirements described above.

Adverse tax consequences would apply if Host or any of its subsidiary REITs fail to qualify as a REIT.

We believe that Host has been organized and has operated in such a manner so as to qualify as a REIT under the Code, commencing with our taxable year beginning January 1, 1999, and Host currently intends to continue to operate as a REIT during future years. In addition, Host owns, through Host LP, two entities as of December 31, 2009, that have elected to be treated as REITs. As the requirements for qualification and taxation as a REIT are extremely complex and interpretations of the federal income tax laws governing qualification and taxation as a REIT are limited, no assurance can be provided that Host currently qualifies as a REIT or will continue to qualify as a REIT or that each of Host's subsidiary REITs qualify as a REIT. If any of the subsidiary REITs were to fail to qualify as a REIT, it is possible that Host would fail to qualify as a REIT unless we (or the subsidiary REIT) could avail ourselves (itself) of certain relief provisions. New legislation, treasury regulations, administrative interpretations or court decisions could significantly change the tax laws with respect to an entity's qualification as a REIT or the federal income tax consequences of its REIT qualification. If Host or any of the subsidiary REITs were to fail to qualify as a REIT, and any available relief provisions did not apply, the non-qualifying REIT would not be allowed to take a deduction for distributions to its stockholders in computing its taxable income, and it would be subject to federal and state corporate income tax, including any applicable alternative minimum tax, on its taxable income at regular corporate rates. Moreover, unless entitled to statutory relief, the non-qualifying REIT would not qualify as a REIT for the four taxable years following the year during which REIT qualification was lost.

Any determination that Host or one of its subsidiary REITs does not qualify as a REIT would have a material adverse effect on our results of operations and could materially reduce the value of our common stock. The additional tax liability of Host or the subsidiary REIT for the year, or years, in which the relevant entity did not qualify as a REIT would reduce its net earnings available for investment, debt service or distributions to stockholders. Furthermore, the non-qualifying entity would no longer be required to make any distributions to stockholders as a condition to REIT qualification and all of its distributions to stockholders would be taxable as ordinary C corporation dividends to the extent of its current and accumulated earnings and profits. This means that if Host were to fail to qualify as a REIT, Host's stockholders currently taxed as individuals would be taxed on those dividends at capital gain rates and our corporate stockholders generally would be entitled to the dividends received deduction with respect to such dividends, subject in each case to applicable limitations under the Code. Host's failure to qualify as a REIT also would cause an event of default under Host LP's credit facility that could lead to an acceleration of the amounts due under the credit facility, which, in turn, would constitute an event of default under Host LP's outstanding debt securities.

If our leases are not respected as true leases for federal income tax purposes, each of Host and its subsidiary REITs would fail to qualify as a REIT.

To qualify as a REIT, Host must satisfy two gross income tests, pursuant to which specified percentages of our gross income must be passive income, such as rent. For the rent paid pursuant to the hotel leases with our TRS subsidiaries, which currently constitutes substantially all of Host's and each of our subsidiary REITs' gross income, to qualify for purposes of the gross income tests, the leases must be respected as true leases for federal income tax purposes and must not be treated as service contracts, joint ventures or some other type of arrangement. We believe that the leases will be respected as true leases for federal income tax purposes. There can be no assurance, however, that the IRS will agree with this characterization. If the leases were not respected as true leases for federal income tax purposes, neither Host nor any of our subsidiary REITs would be able to satisfy either of the two gross income tests applicable to REITs and each would likely lose its REIT status.

If our affiliated lessees fail to qualify as taxable REIT subsidiaries, each of Host and its subsidiary REITs would fail to qualify as a REIT.

Rent paid by a lessee that is a "related party tenant" of Host will not be qualifying income for purposes of the two gross income tests applicable to REITs. We lease substantially all of our hotels to our subsidiary that is taxable as a regular C corporation and that has elected to be treated as a taxable REIT subsidiary with respect to Host. So long as any affiliated lessee qualifies as a taxable REIT subsidiary, it will not be treated as a "related party tenant." We believe that our affiliated lessees have qualified and will continue to qualify, and that the taxable REIT subsidiaries of our subsidiary REITs have qualified and will continue to qualify, to be treated as taxable REIT subsidiaries for federal income tax purposes. There can be no assurance, however, that the IRS will not challenge the status of a taxable REIT subsidiary for federal income tax purposes or that a court would not sustain such a challenge. If the IRS were successful in disqualifying any of our affiliated lessees (including the taxable REIT subsidiaries of our subsidiary REITs) from treatment as a taxable REIT subsidiary, it is possible that Host or a subsidiary REIT would fail to meet the asset tests applicable to REITs and substantially all of its income would fail to qualify for the gross income tests. If Host or a subsidiary REIT failed to meet either the asset or gross income tests, each would likely lose its REIT status.

Despite the REIT status of each of Host and its subsidiary REITs, we remain subject to various taxes.

One of Host's subsidiary REITs will be required to pay federal income tax at the highest regular corporate rate on "built-in gain" recognized as a result of any sale of a hotel asset before the expiration of the applicable 10-year holding period of assets, including certain hotels acquired from Starwood and its affiliates in 2006. The total amount of gain on which the subsidiary REIT would be subject to corporate income tax if all of its built-in gain assets were sold in a taxable transaction prior to the expiration of the applicable 10-year holding period would be material to it. In addition, we expect that we could recognize other substantial deferred tax liabilities in the future without any corresponding receipt of cash.

Notwithstanding its status as a REIT, Host and our subsidiaries (including our subsidiary REITs) will be subject to some federal, state, local and foreign taxes on their income and property. For example, Host and our subsidiary REITs will pay tax on certain types of income that are not distributed and will be subject to a 100% excise tax on transactions with a taxable REIT subsidiary that are not conducted on an arm's length basis. Moreover, the taxable REIT subsidiaries of Host and our subsidiary REITs are taxable as regular C corporations and will pay federal, state and local income tax on their net income at the applicable corporate rates, and foreign taxes to the extent they own assets or conduct operations in foreign jurisdictions.

Host LP is obligated under its partnership agreement to pay all such taxes (and any related interest and penalties) incurred by Host.

If the IRS were to challenge successfully Host LP's status as a partnership for federal income tax purposes, Host would cease to qualify as a REIT and suffer other adverse consequences.

We believe that Host LP qualifies to be treated as a partnership for federal income tax purposes. As a partnership, it is not subject to federal income tax on its income. Instead, each of its partners, including Host, is required to pay tax on such partner's allocable share of its income. No assurance can be provided, however, that the IRS will not challenge Host LP's status as a partnership for federal income tax purposes, or that a court would not sustain such a challenge. If the IRS were successful in treating Host LP as a corporation for federal income tax purposes, Host would fail to meet the gross income tests and certain of the asset tests applicable to REITs and, accordingly, cease to qualify as a REIT. If Host LP fails to qualify as a partnership for federal income tax purposes or Host fails to qualify as a REIT, either failure would cause an event of default under Host LP's credit facility that, in turn, could constitute an event of default under Host LP's outstanding debt securities. Also, the failure of Host LP to qualify as a partnership for federal income tax purposes would cause it to become subject to federal, state and foreign corporate income tax, which would reduce significantly the amount of cash available for debt service and for distribution to its partners, including Host.

As a REIT, each of Host and its subsidiary REITs is subject to limitations on its ownership of debt and equity securities.

Subject to certain exceptions, a REIT is generally prohibited from owning securities in any one issuer to the extent that (1) the value of those securities exceeds 5% of the value of the REIT's total assets, (2) the securities owned by the REIT represent more than 10% of the issuer's outstanding voting securities, or (3) the REIT owns more than 10% of the value of the issuer's outstanding securities. A REIT is permitted to own securities of a subsidiary in an amount that exceeds the 5% value test and the 10% vote or value test if the subsidiary elects to be a taxable REIT subsidiary. However, a REIT may not own securities of taxable REIT subsidiaries that represent in the aggregate more than 25% of the value of the REIT's total assets. If Host or any of its subsidiary REITs were to violate these ownership limitations, each would likely lose its REIT status.

Each of Host or its subsidiary REITs may be required to pay a penalty tax upon the sale of a hotel.

The federal income tax provisions applicable to REITs provide that any gain realized by a REIT on the sale of property held as inventory or other property held primarily for sale to customers in the ordinary course of business is treated as income from a "prohibited transaction" that is subject to a 100% excise tax. Under existing law, whether property, including hotels, is held as inventory or primarily for sale to customers in the ordinary course of business is a question of fact that depends upon all of the facts and circumstances with respect to the particular transaction. We intend to hold our hotels for investment with a view to long-term appreciation, to engage in the business of acquiring and owning hotels and to make occasional sales of hotels consistent with our investment objectives. There can be no assurance, however, that the IRS might not contend that one or more of these sales are subject to the 100% excise tax.

Item 1B. Unresolved Staff Comments

None.

Item 2. Properties

See Section "Our Hotel Properties" of Item 1 above for a discussion of our hotel properties.

Item 3. Legal Proceedings

On February 8, 2010, we received an adverse jury verdict in a trial in the 166th Judicial District Court of Bexar County, Texas involving the sale of land encumbered by a ground lease for the San Antonio Marriott Rivercenter. The jury found that we tortiously interfered with the attempted sale by Keystone-Texas Property Holding Corporation of the land under the San Antonio Marriott Rivercenter and awarded Keystone \$34.3 million in damages plus statutory interest. In addition, the jury found that we slandered Keystone's title to the property and awarded Keystone \$39 million in damages plus statutory interest. Keystone would be entitled to elect only one damage award. On February 12, 2010, the jury awarded Keystone \$7.5 million in exemplary damages with respect to the second claim. The verdict is not yet final and is subject to post-trial motions. Based on the range of possible outcomes, we accrued an additional potential litigation loss of approximately \$41 million in the fourth quarter consistent with generally accepted accounting principles.

We initiated the suit against Keystone on April 27, 2005, seeking a declaration that a provision of the ground lease for the property under the San Antonio Marriott Rivercenter was valid and claiming that Keystone had breached that lease provision. On October 18, 2006, Keystone filed an amended counterclaim and later, a third party claim, alleging that we had tortiously interfered with Keystone's attempted sale of the property and that we slandered Keystone's title to the property. We believe that a number of legal rulings decided by the trial court were in error and had an adverse effect on the jury's verdict. We intend to vigorously pursue these issues in post trial motions and, if necessary, on appeal.

We are also involved in various other legal proceedings in the normal course of business and are vigorously defending these claims; however, no assurances can be given as to the outcome of any pending legal proceedings. We believe the final resolution of any of these other claims will not have a material adverse effect on our financial condition.

Item 4. Reserved

EXECUTIVE OFFICERS

In the following table we set forth certain information regarding those persons currently serving as our executive officers as of February 17, 2010.

<u>Name and Title</u> Richard E. Marriott <i>Chairman of the Board</i>	<u>Age</u> 71	Business Experience Prior to Becoming an Executive Officer of Host Richard E. Marriott joined our company in 1965 and has served in various executive capacities. In 1979, Mr. Marriott was elected to the Board of Directors. In 1984, he was elected Executive Vice President and in 1986, he was elected Vice Chairman of the Board of Directors. In 1993, Mr. Marriott was elected Chairman of the Board.
W. Edward Walter President, Chief Executive Officer and Director	54	W. Edward Walter joined our company in 1996 as Senior Vice President for Acquisitions, and was elected Treasurer in 1998, Executive Vice President in 2000, Chief Operating Officer in 2001, Chief Financial Officer in 2003 and President, Chief Executive Officer and Director in October 2007.
Elizabeth A. Abdoo Executive Vice President, General Counsel and Secretary	51	Elizabeth A. Abdoo joined our company in June 2001 as Senior Vice President and General Counsel and became Executive Vice President in February 2003. She was elected Secretary in August 2001.
Minaz Abji Executive Vice President, Asset Management	56	Minaz Abji joined our company in 2003 as Executive Vice President, Asset Management. Prior to joining us, Mr. Abji was President of Canadian Hotel Income Properties REIT, a Canadian REIT located in Vancouver, British Columbia where he worked since 1998.
Larry K. Harvey Executive Vice President, Chief Financial Officer	45	Larry K. Harvey rejoined our company in February 2003 as Senior Vice President and Corporate Controller. In February 2006, he was promoted to Senior Vice President, Chief Accounting Officer. He was elected Executive Vice President, Chief Financial Officer and Treasurer in November 2007 and served as Treasurer until February 2010. Prior to joining us, he served as Chief Financial Officer of Barceló Crestline Corporation, formerly Crestline Capital Corporation. Prior to that, he was our Vice President of Corporate Accounting, before the spin-off of Crestline in 1998.
Gregory J. Larson Executive Vice President, Corporate Strategy and Fund Management	45	Gregory J. Larson joined our company in October 1993. In 1998, Mr. Larson joined the Treasury group as Vice President of Corporate Finance. He assumed leadership of the Investor Relations department in 2000, was promoted to Senior Vice President in 2002, and was elected Treasurer in 2005. In November 2007, Mr. Larson was selected to lead our corporate strategy and fund management business and elected to Executive Vice President.
James F. Risoleo Executive Vice President, Chief Investment Officer	54	James F. Risoleo joined our company in 1996 as Senior Vice President for Acquisitions, and was elected Executive Vice President in 2000. He is responsible for our development, acquisition and disposition activities, including oversight of our European and Asian joint venture investments.

37

<u>Name and Title</u> Joanne G. Hamilton <i>Executive Vice President, Human Resources</i>	<u>Age</u> 52	Business Experience Prior to Becoming an Executive Officer of Host Joanne G. Hamilton joined our company as Executive Vice President, Human Resources in January 2010. Prior to joining our company, she was the Chief Human Resource Officer for Beers & Cutler, an accounting and consulting firm based in Vienna, Virginia from 2007 to 2010. Prior to joining Beers & Cutler, Ms. Hamilton served as Senior Vice President of Human Resources for Spirent PLC, a global telecommunications company, from 2002 to 2007. Prior to that time, Ms. Hamilton was Senior Vice President at Visual Networks and Vice President of Human Resources at Telecommunications Techniques Corporation.
Brian G. Macnamara Senior Vice President, Corporate Controller	50	Brian G. Macnamara joined our company in February 1996, was promoted to Vice President, Assistant Corporate Controller in February 2007, and was elected Senior Vice President, Corporate Controller in September 2007. Prior to serving as Assistant Corporate Controller, Mr. Macnamara served as Vice President, Financial Reporting and Corporate Real Estate.

PART II

Item 5. Market for Registrant's Common Stock, Related Stockholder Matters and Issuer Purchases of Equity Securities.

Our common stock is listed on the New York Stock Exchange and trades under the symbol "HST." The following table sets forth, for the fiscal periods indicated, the high and low closing sales prices per share of our common stock as reported on the New York Stock Exchange Composite Tape and dividends declared per share:

	Stock	Stock Price	
	High	Low	Declared Per Share
2008			
1st Quarter	\$17.41	\$15.57	\$ 0.20
2nd Quarter	18.76	15.28	0.20
3rd Quarter	15.51	11.14	0.20
4th Quarter	17.00	5.06	0.05
2009			
1st Quarter	\$ 8.10	\$ 3.40	\$ —
2nd Quarter	9.70	3.72	—
3rd Quarter	10.86	7.24	—
4th Quarter	12.13	9.68	0.25*

In reliance on the specific terms of guidance issued by the IRS and subject to certain elections by our stockholders and the effect of a 10% cash limitation, Host paid approximately 90% of the special dividend with Host common stock, or 13.4 million common shares, with the remaining 10% paid in cash of approximately \$15.6 million.

Under the terms of our senior notes indenture and the credit facility, our ability to pay dividends and make other payments is dependent on our ability to satisfy certain financial requirements. See "Management's Discussion and Analysis of Financial Condition and Results of Operations—Financial Condition" and "Risk Factors—Financial Risks and Risks of Operation—Our ability to pay dividends may be limited or prohibited by the terms of our indebtedness or preferred stock."

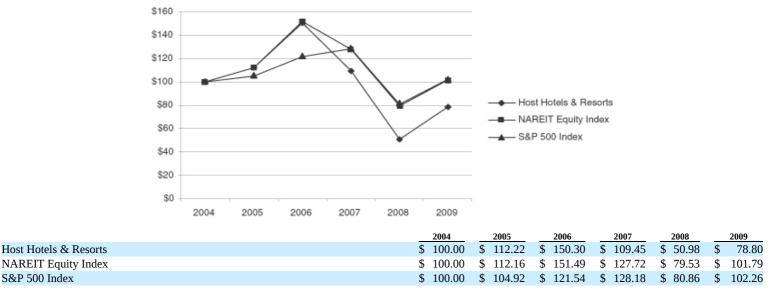
As of February 22, 2010, there were 30,316 holders of record of our common stock. However, because many of the shares of our common stock are held by brokers and other institutions on behalf of stockholders, we believe that there are considerably more beneficial holders of our common stock than record holders. As of February 22, 2010, there were 1,965 holders of OP units (in addition to Host). OP units are redeemable for cash, or, at our election, convertible into Host common stock.

Our ability to qualify as a REIT under the Internal Revenue Code is facilitated by limiting the number of shares of our stock that a person may own. Our charter provides that, subject to limited exceptions, no person or persons acting as a group may own, or be deemed to own by virtue of the attribution provisions of the Internal Revenue Code, more than 9.8% in value or in number, whichever is more restrictive, of shares of Host's outstanding common stock, preferred stock or any other stock, each considered as a separate class or series for this purpose. The Board of Directors has the authority to increase the ownership limit from time to time, but does not have the authority to do so to the extent that after giving effect to such increase, any five beneficial owners of capital stock could beneficially own in the aggregate more than 49.5% of the outstanding capital stock. See "Risk Factors—Risks Related to Ownership of Host's Common Stock—There are limitations on the acquisition of Host common stock and changes in control."

Stockholder Return Performance

The following graph compares the five-year cumulative total stockholder return on our common stock against the cumulative total returns of the Standard & Poor's Corporation Composite 500 Index and the National Association of Real Estate Investment Trust ("NAREIT") Equity Index. The graph assumes an initial investment of \$100 in Host common stock and in each of the indexes, and also assumes the reinvestment of dividends.

Comparison of Five-Year Cumulative Stockholder Returns 2004-2009



This performance graph shall not be deemed "filed" for purposes of Section 18 of the Securities Exchange Act of 1934, as amended, or incorporated by reference into any filing of Host or Host LP (or any of their respective subsidiaries) under the Securities Act of 1933, as amended, or the Securities Exchange Act except as shall be expressly set forth by specific reference in such filing.

Fourth Quarter 2009 Purchases of Equity Securities

<u>Period</u>	Total Number of Common Shares Purchased	erage Price Paid per nmon Share	Total Number of Common Shares Purchased as Part of Publicly Announced Plans or Programs	App of M	Maximum Number (Or Approximate Dollar Value) of Common Shares that May Yet Be Purchased Under the Plans or <u>Programs</u> (in millions)		
September 12, 2009—					. ,		
October 11, 2009		\$ —	—	\$	—		
October 12, 2009—							
November 11, 2009	1,270*	\$ 10.51*	—	\$			
November 12, 2009—							
December 11, 2009		\$ _	_	\$			
December 12, 2009—							
December 31, 2009		\$ —		\$	—		
Total	1,270	\$ 10.51		\$			

* Reflects 1,270 shares of restricted stock withheld and used for the purpose of paying taxes in connection with the release of restricted common shares to plan participants (the \$10.51 purchase price is the average price of Host common stock on the date of release).

Selected Financial Data Item 6.

The following table presents certain selected historical financial data which has been derived from audited consolidated financial statements for the five years ended December 31, 2009. The following information should be read in conjunction with the consolidated financial statements and related notes and "Management's Discussion and Analysis of Financial Condition and Results of Operations":

		Calendar year				
	2009	2008	2007	2006	2005	
Income Statement Data:		(in millions, o	except per share	amounts)		
Revenues	\$ 4,158	\$ 5,139	\$ 5,249	\$ 4,661	\$3,589	
Income (loss) from continuing operations	(248)	380	\$ 5, <u>2</u> 15	303	\$3,303 111	
Income (loss) from discontinued operations(1)	(10)	34	202	464	60	
Net income (loss)	(258)	414	734	767	171	
Net income (loss) attributable to Host Hotels &						
Resorts, Inc.	(252)	395	703	727	156	
Net income (loss) available to common stockholders	(261)	386	694	707	124	
Basic earnings (loss) per common share :						
Income (loss) from continuing operations	(.43)	.67	.94	.51	.18	
Income (loss) from discontinued operations	(.02)	.07	.39	.96	.17	
Net income (loss)	(.45)	.74	1.33	1.47	.35	
Diluted earnings (loss) per common share:						
Income (loss) from continuing operations	(.43)	.65	.94	.50	.18	
Income (loss) from discontinued operations	(.02)	.07	.38	.96	.17	
Net income (loss)	(.45)	.72	1.32	1.46	.35	
Dividends declared per common share(2)	.25	.65	1.00	.76	.41	
Balance Sheet Data:						
Total assets	\$12,555	\$11,950	\$11,811	\$11,808	\$8,244	
Debt	5,837	5,876	5,515	5,833	5,312	
Preferred stock	97	97	97	97	241	

(1) (2)

Discontinued operations reflects the operations of properties classified as held for sale, the results of operations of properties disposed of and the gain or loss on those dispositions. On September 14, 2009, Host's Board of Directors declared a special dividend of \$.25 per share on its common stock. Host paid approximately 90% of the special dividend with Host common stock, or 13.4 million common shares, with the remaining 10% paid with cash of approximately \$15.6 million. All dividends prior to 2009 were paid with cash.

Item 7. Management's Discussion and Analysis of Financial Condition and Results of Operations

The following discussion should be read in conjunction with the consolidated financial statements and related notes included elsewhere in this report.

Overview

As of February 17, 2010, we own 110 luxury and upper-upscale hotel properties and we are the largest lodging REIT in the National Association of Real Estate Investment Trust's composite index. A REIT is a legal entity that owns real estate assets and, through payments of dividends to stockholders, is permitted to reduce or eliminate federal income taxes at the corporate level. Host operates as a self-managed and self-administered REIT and owns approximately 98% of the partnership interests of Host LP.

Our hotels are operated under brand names that are among the most respected and widely recognized in the lodging industry. The majority of our properties are luxury and upper-scale that are located in central business districts of major cities, near airports and in resort/conference destinations that benefit from significant barriers to entry by competitors. In 2009, approximately 77% of our revenues were generated by our urban and resort/conference hotels. While our hotels are still subject to competitive pressures, we believe this strategy should allow us to achieve room rate and occupancy premiums in excess of those of our competitors. We seek to maximize the value of our portfolio through aggressive asset management by assisting the managers of our hotels in optimizing property operations and by completing strategic capital improvements.

Our Customers

The majority of our customers fall into three broad groups: transient business, group business, and contract business, which accounted for approximately 56%, 37% and 7%, respectively, of our 2009 room sales. Similar to the majority of the lodging industry, we further categorize business within these categories based on characteristics they have in common as follows:

Transient business broadly represents individual business or leisure travelers. Business travelers make up the majority of transient demand at our hotels. Therefore, we will be more significantly affected by trends in business travel versus leisure demand. The four key subcategories of the transient business group are:

- Premium: Sometimes referred to as "rack rate," this rate is typically applied to rooms booked close to arrival during high demand periods and is the highest rate category available. Room rates will fluctuate depending on anticipated demand levels (e.g. seasonality, weekday vs. weekend stays).
- Corporate: This is the benchmark rate that a hotel publishes and offers to the general public. It is typically the second highest category, and is for travelers that do not have access to negotiated or discount rates.
- Special Corporate: This is a negotiated rate offered to companies and organizations that provide significant levels of room night demand to the hotel or to hotel brands generally. These rates are typically negotiated annually at a discount to the anticipated corporate rate.
- Discount: This encompasses all discount programs, such as AAA and AARP discounts, government per diem, rooms booked through wholesale channels, frequent guest program redemptions, and promotional rates and packages offered by a hotel.

Group business represents clusters of guestrooms booked together, usually with a minimum of 10 rooms. Examples include a company training session or a social event such as a family reunion. The three key sub-categories of the group business category are:

- Association: group business related to national and regional association meetings and conventions.
- Corporate: group business related to corporate meetings (e.g., product launches, training programs, contract negotiations, and presentations).
- Other: group business predominately related to social, military, education, religious, fraternal and youth and amateur sports teams, otherwise known as SMERF business.

The final category is contract demand, which refers to blocks of rooms sold to a specific company for an extended period of time at significantly discounted rates. Contract rates are usually utilized by hotels that are located in markets that are experiencing consistently lower levels of demand. Airline crews are typical generators of contract demand for our hotels.

Understanding Our Performance

Our Revenues and Expenses. Our hotels are operated by third-party managers under long-term agreements under which they typically earn base and incentive management fees based on the levels of revenues and profitability of each individual hotel. We provide operating funds, or working capital, which the managers use to purchase inventory and to pay wages, utilities, property taxes and other hotel-level expenses. We generally receive a cash distribution from our hotel managers each four-week or monthly accounting period, which reflects hotel-level sales less property-level operating expenses (excluding depreciation).

Hotel revenue is approximately 97% of our total revenue. The following table presents the components of our hotel revenue as a percentage of our total revenue:

	% of 2009 Revenues
• <i>Rooms revenue</i> . Occupancy and average daily room rate are the major drivers of rooms revenue. The business mix of the hotel (group versus transient and premium versus discount business) is a significant driver of room rates.	60%
• <i>Food and beverage revenue.</i> Occupancy and the type of customer staying at the hotel are the major drivers of food and beverage revenue (i.e., group business typically generates more food and beverage business through catering functions when compared to transient business, which may or may not utilize the hotel's restaurants).	30%
• <i>Other revenue.</i> Occupancy, the nature of the property (i.e., resort, etc.) and its price point are the main drivers of other ancillary revenue, such as parking, golf course, spa, entertainment and other guest services.	7%

Hotel operating expenses are approximately 98% of our total operating costs and expenses. The following table presents the components of our hotel operating expenses as a percentage of our total operating costs and expenses:

	% of 2009 Operating Costs and Expenses
 Rooms expense. These costs include housekeeping, reservation systems, room supplies, laundry services and front desk costs. Occupancy is the major driver of rooms expense. These costs can increase based on increases in salaries and wages, as well as the level of service and amenities that are provided. 	17%
• <i>Food and beverage expense.</i> These expenses primarily include food, beverage and labor costs. Occupancy and the type of customer staying at the hotel (i.e., catered functions generally are more profitable than outlet sales) are the major drivers of food and beverage expense, which correlates closely with food and beverage revenue.	23%
 Other departmental and support expenses. These expenses include labor and other costs associated with the other ancillary revenues such as parking, golf courses, spas, entertainment and other guest services, as well as labor and other costs associated with administrative departments, sales and marketing, repairs and minor maintenance and utility costs. 	28%
• <i>Management fees.</i> Base management fees are computed as a percentage of gross revenue. Incentive management fees generally are paid when operating profits exceed certain threshold levels.	4%
 Other property-level expenses. These expenses consist primarily of real and personal property taxes, ground rent, equipment rent and property insurance. Many of these expenses are relatively inflexible and do not necessarily change based on changes in revenues at our hotels. 	10%
• <i>Depreciation and amortization expense</i> . This is a non-cash expense that changes primarily based on the acquisition and disposition of hotel properties and the level of past capital expenditures.	16%

The expense components listed above are based on those presented in our consolidated statements of operations. It is also worth noting that wage and benefit costs are spread among various line items, however, taken separately these costs represent approximately 55% of our hotel operating expenses.

Key Performance Indicators. Revenue per available room, or RevPAR, is a commonly used measure within the hotel industry to evaluate hotel operations. RevPAR is defined as the product of the average daily room rate charged and the average daily occupancy achieved. RevPAR does not include food and beverage or parking, telephone or other guest service revenues generated by the property. Although RevPAR does not include these ancillary revenues, it is generally considered the leading indicator of core revenues for many hotels.

RevPAR changes that are driven predominately by occupancy have different implications on overall revenue levels, as well as incremental operating profit than do changes that are driven predominately by average room rate. For example, increases in occupancy at a hotel would lead to increases in rooms revenues and ancillary revenues, such as food and beverage, as well as additional incremental costs (including housekeeping services, utilities and room amenity costs). RevPAR increases due to higher room rates, however, would not result in additional room-related costs. As a result, changes in RevPAR driven by increases or decreases in average room rates have a greater effect on profitability than changes in RevPAR caused by occupancy levels.

In discussing our operating results, we present RevPAR and certain other financial data for our hotels on a comparable hotel basis. Comparable hotels are those properties that we have owned for the entirety of the

reporting periods being compared. Comparable hotels do not include the results of properties acquired or sold, or that incurred business interruption due to significant property damage, large scale capital improvements or significant events during these periods.

We also evaluate the performance of our business through non-GAAP financial measures, including funds from operations ("FFO") per diluted share and comparable hotel adjusted operating profit. We use FFO per diluted share as a supplemental measure of company-wide profitability. Another key profitability indicator we use is hotel adjusted operating profit, which is a non-GAAP measure used to evaluate the profitability of our comparable hotels. Hotel adjusted operating profit measures property-level results before debt service and is a supplemental measure of individual property-level profitability. The comparable hotel adjusted operating profit that we discuss is an aggregation of the adjusted operating profit for each of our comparable hotels. Each of the non-GAAP measures should be considered by investors as supplemental measures to GAAP performance measures such as total revenues, operating profit and earnings per share. We provide a more detailed discussion of these non-GAAP financial measures, how management uses such measures to evaluate our financial condition and operating performance as well as certain limitations of such measures. See "—Non-GAAP Financial Measures."

Summary of 2009 Operating Results

During 2009, the economic recession, both domestically and internationally, and the continued fall-out from the collapse of the credit markets in 2008 contributed to a significant decrease in GDP, corporate profits and business and consumer spending, as well as a significant increase in the unemployment rate. These factors combined to depress overall lodging demand, which resulted in historical levels of decline in occupancy and average room rates. In addition to these economic drivers, political pressure and public relations concerns over corporate travel further diminished booking activity and reduced attendance at group events, resulting in lower banquet, food and beverage and other revenues. Meeting planners were able to take advantage of historically high room availability, which has resulted in a shift in pricing power, leading to lower average room rates. Overall, comparable RevPAR decreased 19.9% in 2009 as a result of a decrease in occupancy of 5.4 percentage points and a decrease of 13.5% in average room rate with a similar decline in food and beverage revenues of 20.4%. As a result, total revenue decreased \$981 million, or 19.1%, to approximately \$4.2 billion for the year.

Net income declined \$672 million in 2009 to a loss of \$258 million. The decline in net income primarily reflects the decline in operating profit due to the decrease in overall lodging demand described above. The net loss also reflects \$131 million of impairment charges incurred during 2009, \$31 million of which are included in discontinued operations. Diluted earnings per common share decreased \$1.17 to a \$.45 loss in 2009. FFO per diluted share decreased \$1.20, to \$.51, for 2009. The declines in diluted earnings per common share and FFO per diluted share reflect the decline in operations and the issuance of approximately 104 million common shares throughout the year. The declines in earnings and FFO per share during 2009 also reflect \$131 million of impairment charges and an expense accrual of approximately \$41 million related to a potential litigation loss. During 2008, impairment charges totaled \$3 million.

Management was able to partially mitigate the decline in our operations by working with our managers to minimize margin deterioration. During the year, we worked with our operators to implement significant contingency plans, which included right-sizing the work force to the amount of business being generated, reducing discretionary spending, delaying the implementation of brand standards, closing restaurant outlets or modifying hours of operations, as well as closing specific floors or towers to reflect the decrease in occupancy. In addition to our cost-cutting measures, our managers accessed additional revenue channels, particularly e-commerce channels, in an effort to offset the decline in revenues from more traditional sources.

Financing Activities

Maintaining financial flexibility was an important strategic focus throughout 2009. Despite the disruption in the credit markets, we raised approximately \$1.9 billion in cash during the year through debt and equity issuances and hotel sales. The proceeds have primarily been used to repay short-term debt maturities and to maintain higher than historical cash levels. As a result of these efforts:

- At year end, we held over \$1.6 billion in unrestricted cash and cash equivalents, a portion of which was used to repay or redeem \$470 million of debt in the first quarter of 2010, further reducing our debt to approximately \$5.4 billion at February 17, 2010. We have \$600 million available under our credit facility.
- During 2009, we repaid \$342 million of mortgage debt and repurchased \$149 million face amount of exchangeable senior debentures at a \$14 million discount to the face value. Excluding the recent \$470 million in first quarter 2010 debt paydowns, our significant remaining debt maturities and obligations through year-end 2012 consist of \$422 million of mortgage debt which matures in 2011 (including the \$300 million Orlando World Center Marriott mortgage, all or a portion of which can be extended for two one-year periods provided that debt coverage exceeds certain ratios and other conditions are met) and \$325 million and \$526 million of exchangeable senior debentures, which holders have the right to put to us in April 2010 and 2012, respectively.
- As of February 17, 2010, 99 of our 110 properties are unencumbered by mortgage debt.
- We maintained compliance with all of our senior note and credit facility covenants (see "—Financial Condition" for a detailed description of our financial covenants and our current levels of compliance).

We believe, as a result of these efforts and the overall strength of our balance sheet, we will have sufficient liquidity to withstand the current decline in our operating cash flow and to take advantage of investment opportunities going forward (for a detailed discussion, see "—Liquidity and Capital Resources").

Investing Activities

Acquisitions/Dispositions. Acquisition opportunities that conform to our portfolio criteria were nearly nonexistent in 2009 both domestically and internationally due to significantly depressed operating levels, ongoing capital market disruption and the uncertain economic outlook. We believe that the current operating environment, combined with the significant number of hotel properties encumbered with very high levels of debt coming due in the next several years, may result in owners and/or lenders making these properties available for sale due to their inability to repay the debt at maturity. We believe that these opportunities may begin to reach the market in 2011 and 2012 as distressed owners and their lenders will first explore other options. We have been actively exploring potential acquisitions and expect to be able to take advantage of these opportunities over time as they arise.

We disposed of six non-core properties in 2009 where we believed the potential for future returns were lower than our target levels and recognized proceeds of approximately \$204 million, including the return of reserves held by the manager, that were subsequently used to repay debt and invest in our portfolio. We recognized a gain on the dispositions totaling approximately \$26 million, net of tax.

On September 11, 2009, we sold our remaining 3.6% limited partnership interest in CBM JV for approximately \$13 million and recorded the gain on property transaction of \$5 million, net of taxes. As a result of this transaction, we will no longer have any continuing involvement in CBM JV.

Capital Expenditures. Our capital expenditures program consists of renewal and replacement, ROI/repositioning and value enhancement projects in a broad array of areas including lobbies and public spaces, food and beverage facilities, spas, retail outlets, meeting space and rooms as well as energy conservation and other non-public areas of the property. We completed \$340 million of capital expenditures in 2009, which included \$176 million in ROI/repositioning expenditures and value enhancement projects at numerous properties. These

projects included the completion of a 62,750 square foot ballroom addition at the Swissôtel Chicago for approximately \$52 million, the construction of the 12,000 square foot ballroom at The Ritz-Carlton, Amelia Island and the construction of the 10,000 square foot ballroom at the Harbor Beach Marriott Resort & Spa, which is scheduled for completion in the first quarter of 2010. In addition to the ROI/repositioning projects, we spent \$164 million on renewal and replacement capital expenditures.

We believe that our properties are in a strong competitive position with respect to their market competitors as a result of strategic focus on maintaining and upgrading our properties through a dedicated capital expenditures program. While overall spending on capital projects declined in 2009, we have invested over \$2.5 billion in the last five years, including the renovation of approximately 42,000 rooms and 2.3 million square feet of meeting space. We anticipate that we will spend \$270 million to \$300 million on capital projects for 2010, and we continue to look for additional ways to strategically reinvest in our portfolio using our scale and relationships to drive more cost efficient purchasing and improve the overall quality of our assets.

2010 Outlook

While economic indicators suggest that the economy and the lodging industry have begun a tentative recovery in the wake of the difficult recessionary environment in 2009, we believe that several factors, primarily uncertainty in the strength and sustainability of an economic recovery and persistently high unemployment, will continue to negatively affect lodging industry fundamentals in 2010. We do not anticipate a significant improvement in the lodging industry until key economic indicators, particularly GDP, business investment, employment, corporate profits and consumer spending, experience sustained quarter-over-quarter growth.

The factors discussed above will likely continue to negatively affect the group and transient demand segments in 2010. We believe occupancy, after reaching near historical lows, will begin to improve due to the back-log of demand from long-delayed meetings and travel. However, we believe the recovery in occupancy will be muted as concerns over corporate expenditures will continue to diminish booking activity and decrease attendance at group events, resulting in lower banquet, food and beverage and other revenues. Similarly, the reduction in corporate travel budgets and cost concerns will continue to negatively affect transient business and leisure travel. We believe the increase in occupancy will be offset by continued rate pressure in the lodging industry. Historically, as occupancy improves average rates will increase as the mix of business shifts away from lower-rated discount and contract business to higher-rated corporate and group business. Eventually, average rates will increase further as additional demand moves the pricing power away from the consumer. For example, while we have experienced an increase in short-term group bookings, our overall group booking pace remains below 2008 levels. We believe that this is the result of meeting planners taking advantage of the historically low occupancy in the industry to book unoccupied rooms at a discount closer to their meeting date. This shift to short-term group bookings also negatively affects our ability to predict our group bookings and overall results. Similarly, for our transient business, travelers will continue to take advantage of discount booking options until the industry can sustain occupancy growth.

We believe that the lodging supply growth for upper upscale and luxury hotels will begin to abate in 2010, and will be significantly lower in 2011 and 2012 as the recession and the disruption in the credit markets caused a significant decline in new hotel construction starts beginning in the second half of 2008. This may be particularly relevant for the markets and lodging sectors in which we compete due to the long-term planning and high level of investment associated with these properties. While we do not believe the anticipated decline in supply growth will have a significant effect on operations for 2010, we believe that it will have a positive effect on our hotels' performance in later years, as any demand growth which occurs will not be coupled with an increase in lodging supply.

The general economic trends discussed above make it difficult to predict our future operating results in 2010. We may experience further declines in hotel revenues or earnings at our properties for any number of reasons, including, but not limited to, greater than anticipated weakness in the economy, changes in travel patterns and the continued impact of the trends identified above.

Results of Operations

The following table reflects certain line items from our audited statements of operations and other significant operating statistics (in millions, except operating statistics and percentages):

	2009	2008	% Change 2008 to 2009	2007	% Change 2007 to 2008
Revenues					
Total hotel sales	\$ 4,051	\$ 5,020	(19.3)%	\$ 5,129	(2.1)%
Operating costs and expenses:					
Property-level costs(1)	3,944	4,349	(9.3)	4,306	1.0
Corporate and other expenses	116	58	100.0	69	(15.9)
Gain on insurance settlement	—	7	N/M(4)	51	(86.3)
Operating profit	98	739	(86.7)	925	(20.1)
Interest expense	379	375	1.1	444	(15.5)
Net (income) loss attributable to non-controlling interests	6	(19)	N/M(4)	(31)	(38.7)
Income (loss) from discontinued operations	(10)	34	N/M(4)	202	(83.2)
Net income (loss) attributable to Host Hotels & Resorts,					
Inc.	(252)	395	N/M(4)	703	(43.8)
All hotel operating statistics(2):					
RevPAR	\$112.57	\$140.35	(19.8)%	\$142.81	(1.7)%
Average room rate	\$170.93	\$196.70	(13.1)%	\$194.71	1.0%
Average occupancy	65.9%	71.4%	(5.5) pts.	73.3%	(1.9) pts.
Comparable hotel operating statistics(3):					
RevPAR	\$113.68	\$141.97	(19.9)%	\$ N/A	(2.6)%
Average room rate	\$171.61	\$198.30	(13.5)%	\$ N/A	0.7%
Average occupancy	66.2%	71.6%	(5.4) pts.	N/A	(2.4) pts.

(1)

(2) (3)

Amount represents operating costs and expenses per our consolidated statements of operations less corporate and other expenses and the gain on insurance settlement. Operating statistics are for all properties as of December 31, 2009, 2008 and 2007 and include the results of operations for hotels we have sold prior to their disposition. Comparable hotel operating statistics for 2009 and 2008 are based on 111 comparable hotels as of December 31, 2009. The percent change from 2007 to 2008 is based on 115 comparable hotels as of December 31, 2008. N/M=Not Meaningful

(4)

Hotel Sales Overview

				2007 (in millions)	% Change 2007 to 2008
Revenues					
Rooms	\$2,497	\$3,116	(19.9)%	\$ 3,185	(2.2)%
Food and beverage	1,243	1,556	(20.1)	1,593	(2.3)
Other	311	348	(10.6)	351	(0.9)
Total hotel sales	\$4,051	\$5,020	(19.3)	\$ 5,129	(2.1)

2009 Compared to 2008. The decrease in hotel sales and food and beverage revenues is primarily attributable to decreased occupancy, which drives lower room rates and less demand for catering and banquet business, as well as other ancillary revenues such as spas, golf, parking, internet connectivity and other fees. Sales for properties disposed of in both years have been reclassified as discontinued operations. See "-Discontinued Operations" below.

Consistent with the portfolio as a whole, comparable hotel RevPAR decreased 19.9%, with a 5.4 percentage point decrease in occupancy and a 13.5% decrease in average room rates. Another factor that contributed to the decrease in revenues was corporate travelers downgrading from luxury properties to other hotel segments due to political and public relations concerns regarding corporate expenditures on luxury services. This had a significant affect on our Ritz-Carlton properties as well as our resort locations.

While management evaluates the performance of each individual hotel against its competitive set in a given market, overall we evaluate the portfolio operating results using three different criteria: property type (i.e. urban, suburban, resort/conference or airport), geographic region and mix of business (i.e. transient, group or contract).

Comparable Hotel Sales by Property Type. The following tables set forth performance information for 2009 and 2008:

	As of Decembe	r 31, 2009	Year	ended December 31	, 2009	Year ended December 31, 2008				
	No. of Properties	No. of Rooms	Average Room Rate	Average Occupancy Percentages	RevPAR	Average Room Rate	Average Occupancy Percentages	RevPAR	Percent Change in RevPAR	
Urban	53	34,485	\$183.44	69.0%	\$126.64	\$211.15	73.6%	\$155.39	(18.5)%	
Suburban	31	11,646	138.72	60.2	83.45	160.68	66.1	106.19	(21.4)	
Resort/ Conference	13	8,082	215.19	61.1	131.57	248.61	69.0	171.45	(23.3)	
Airport	14	6,955	115.61	68.5	79.18	136.71	74.0	101.14	(21.7)	
All Types	111	61,168	171.61	66.2	113.68	198.30	71.6	141.97	(19.9)	

Comparable Hotels Portfolio by Property Type(a)

(a) Reporting Periods".

Consistent with 2008, our urban properties continued to outperform the portfolio as a whole. We believe the location of these assets provides a diversified demand base that helped drive higher levels of occupancy, which partially mitigated the decline in average room rate compared to other property types. As noted above, our resort/conference properties were particularly affected by traveler concerns regarding corporate expenditures for luxury hotels and services.

Comparable Hotel Sales by Geographic Region. The following tables set forth performance information for 2009 and 2008:

	As of December 31, 2009		Year	ended December 31	, 2009	Year ended December 31, 2008			
	No. of Properties	No. of Rooms	Average Room Rate	Average Occupancy <u>Percentages</u>	RevPAR	Average Room Rate	Average Occupancy <u>Percentages</u>	RevPAR	Percent Change in <u>RevPAR</u>
Pacific	27	15,943	\$169.46	67.4%	\$114.22	\$198.45	73.7%	\$146.16	(21.9)%
Mid-Atlantic	10	8,330	219.22	76.4	167.47	270.15	79.8	215.56	(22.3)
North Central	14	6,204	130.93	60.8	79.64	152.23	65.5	99.72	(20.1)
South Central	9	5,687	143.88	63.8	91.83	161.26	67.7	109.11	(15.8)
Florida	9	5,677	182.88	62.9	115.04	211.20	69.7	147.21	(21.9)
DC Metro	12	5,416	190.52	73.6	140.13	199.85	74.4	148.77	(5.8)
New England	8	4,297	161.76	63.7	103.11	179.11	71.9	128.85	(20.0)
Atlanta	8	4,252	152.32	58.2	88.63	172.87	66.0	114.01	(22.3)
Mountain	7	2,889	157.85	59.4	93.69	182.43	66.5	121.36	(22.8)
International	7	2,473	143.29	61.6	88.21	170.63	68.1	116.22	(24.1)
All Regions	111	61,168	171.61	66.2	113.68	198.30	71.6	141.97	(19.9)

Comparable Hotels by Region(a)

Other than the DC Metro region, all of our regions had substantial declines in RevPAR, though results reflect the different dynamics of the major markets within each region. RevPAR at hotels in our top performing DC Metro region declined 5.8%, though individual properties within the region varied from an increase of 7.4% to a decline of 25.4% in RevPAR, with the strongest performers being our downtown properties that benefited from government and government-related activity. Similarly, the 15.8% RevPAR decline in the South Central region included a RevPAR decrease of 3.7% in New Orleans and a decline of 21.4% in Houston.

Hotel Sales by Business Mix. The majority of our customers fall into three broad groups: transient, group and contract business. The information below is derived from business mix data for 111 of our hotels for which business mix data is available from our managers.

In 2009, transient RevPAR decreased 18.6% when compared to 2008, reflecting a slight decline in total room nights and a decline in average rate of 17.7%. The decline primarily reflects a shift from the higher-rated premium and corporate business to the price-sensitive transient discount business. Room nights for premium and corporate business declined 17.3%, despite a decline in average rates of 18.9%, which led to a RevPAR decline of 32.9% in this business. This was slightly offset by the 8.6% growth in room nights from price-sensitive transient discount business as customers, particularly leisure travelers, utilized discount programs implemented by our managers and third-party travel websites offering discounted rates.

Group RevPAR declined approximately 23.2% reflecting a decline in total room nights of 17.2% and a decline in average room rates of 7.2%. The decline in room rate was primarily due to corporate group discounts and short-term group rate concessions. The primary driver of the decline in room nights was a significant reduction in corporate group business of 32.8%. In addition to significant reductions in corporate group meetings, this also reflects low attendance at group meetings and groups increasingly renegotiating rates.

2008 Compared to 2007. Hotel sales declined in 2008 due to decreases in occupancy at our properties, as well as decreases in food and beverage and other revenue items. Sales for properties disposed of in both years have been reclassified as discontinued operations. See "—Discontinued Operations" below.

Comparable hotel RevPAR decreased 2.6%. The decrease in RevPAR was the result of a 2.4 percentage point decrease in occupancy which was slightly offset by a .7% increase in average room rates. Occupancy was negatively affected by the decrease in overall lodging demand.

Food and beverage revenues for our comparable hotels decreased 2.9%, primarily due to decreased sales from our catering and banquet business and meeting room rentals and the decline in occupancy at our hotels. Other revenues for our comparable hotels, which primarily represent spa, golf, parking, internet connectivity and other fees, were down slightly.

Comparable Hotels Portfolio by Property Type(a)

Comparable Hotel Sales by Property Type. The following tables set forth performance information for 2008 and 2007:

		•							
	As of Decembe	er 31, 2008	Year ended December 31, 2008			Year ended December 31, 2007			
	No. of Properties	No. of Rooms	Average Room Rate	Average Occupancy <u>Percentages</u>	RevPAR	Average Room Rate	Average Occupancy Percentages	RevPAR	Percent Change in <u>RevPAR</u>
Urban	53	32,388	\$215.42	74.1%	\$159.60	\$211.97	77.0%	\$163.22	(2.2)%
Suburban	34	12,904	158.42	65.5	103.81	157.39	67.9	106.90	(2.9)
Airport	15	7,208	138.39	74.0	102.45	139.04	75.3	104.72	(2.2)
Resort/Conference	13	8,082	248.61	69.0	171.45	253.45	70.7	179.12	(4.3)
All Types	115	60,582	199.10	71.6	142.51	197.76	74.0	146.39	(2.6)

For 2008, RevPAR decreased across all of our hotel property types. RevPAR at our resort/conference properties was particularly affected by the current economic recession due to reduced consumer spending and increased travel costs. In particular, our Hawaiian properties experienced a dramatic decline in RevPAR as a result of decreased airlift to the Hawaiian islands and overall weak demand in this market. RevPAR at our urban, airport and suburban hotels also declined due to the overall decline in lodging demand.

Comparable Hotel Sales by Geographic Region. The following tables set forth performance information for 2008 and 2007:

Comparable Hotels by Region(a)

	As of December 31, 2008		Year ended December 31, 2008			Ye			
	No. of Properties	No. of Rooms	Average Room Rate	Average Occupancy Percentages	RevPAR	Average Room Rate	Average Occupancy <u>Percentages</u>	RevPAR	Percent Change in RevPAR
Pacific	27	15,934	\$198.45	73.7%	\$146.16	\$200.99	75.9%	\$152.60	(4.2)%
Mid-Atlantic	11	8,684	266.72	79.2	211.16	260.84	82.6	215.51	(2.0)
North Central	14	6,175	152.23	65.5	99.72	153.96	69.3	106.63	(6.5)
Florida	9	5,676	211.20	69.7	147.21	209.60	69.6	145.95	0.9
New England	11	5,663	176.34	70.9	125.04	176.22	74.7	131.68	(5.0)
DC Metro	13	5,666	199.15	74.5	148.30	198.34	75.6	150.03	(1.2)
South Central	8	4,358	165.49	68.0	112.48	158.80	70.1	111.35	1.0
Mountain	8	3,364	170.73	64.6	110.35	166.75	67.9	113.22	(2.5)
Atlanta	7	2,589	190.52	65.4	124.68	197.10	68.6	135.13	(7.7)
International	7	2,473	170.63	68.1	116.22	156.37	69.3	108.30	7.3
All Regions	115	60,582	199.10	71.6	142.51	197.76	74.0	146.39	(2.6)

(a) The reporting period for 2008 is from December 29, 2007 to December 26, 2008 and for 2007 is from December 30, 2006 to December 28, 2007 for our Marriott hotels. For further discussion, see "Reporting Periods".

In terms of RevPAR growth, our International region was the top performing region due to RevPAR growth at our Chilean and Canadian hotels and the impact of favorable foreign currency exchange rates. Comparable hotel RevPAR growth in our Florida region was driven by RevPAR growth at the Harbor Beach Marriott where we benefited from prior year disruption caused by rooms' renovations and the Orlando World Center Marriott where significant discounting drove transient demand. RevPAR results were partially offset by rooms' renovations at three hotels in the Florida region, as well as the impact of Hurricane Fay. RevPAR growth in the South Central region was the result of year-over-year growth in our Houston market which had a strong fourth quarter due to Hurricane Ike induced demand as well as our San Antonio properties, which experienced strong group business because of recent renovations in the fourth quarter of 2007.

The RevPAR decline in our Pacific region was driven by the 17.1% RevPAR decline at our Hawaiian properties and a 3.8% decline at our San Diego properties. The region's best performer based on RevPAR growth was the San Francisco market which had a 1.9% increase in RevPAR. However, the RevPAR growth was concentrated in the first half of the year, as RevPAR in San Francisco declined significantly in the fourth quarter. RevPAR in our New England region also declined, reflecting decreased demand at our Boston hotels due to fewer city-wide events and softening leisure demand. In addition, we experienced higher group attrition and cancellations than in prior periods.

The North Central region underperformed other regions, as results in Chicago were particularly weak due primarily to renovations at three of our Chicago properties and lower transient demand. The Atlanta region also underperformed in comparison to the overall portfolio due to weak group bookings, lower transient demand and increased supply. RevPAR in our Mountain region also declined as the Phoenix market continued to struggle due to lower group and transient demand and rooms renovations at two hotels.

Hotel Sales by Business Mix. The information below is derived from business mix data for 108 of our hotels for which business mix data is available from our managers.

In 2008, overall transient average daily rates decreased 1.3% when compared to 2007 while our overall group average room rate increased almost 3.9% over the prior year as most of the business was contracted prior to any significant downturn.

Property-level Operating Expenses.

	<u>2009</u> (in mi	% Change <u>2008</u> <u>2009 to 2008</u> <u>2007</u> llions) (in millions)			% Change 2008 to 2007
Rooms	\$ 686	\$ 766	(10.4)%	\$ 759	0.9%
Food and beverage	940	1,139	(17.5)	1,157	(1.6)
Other departmental and support expenses	1,109	1,259	(11.9)	1,243	1.3
Management fees	160	242	(33.9)	263	(8.0)
Other property-level expenses	387	386	0.3	385	0.3
Depreciation and amortization	662	557	18.9	499	11.6
Total property-level operating expenses	\$3,944	\$4,349	(9.3)	\$ 4,306	1.0

2009 compared to 2008 and 2008 compared to 2007. The overall decrease in operating expenses is consistent with lower overall demand at our properties and our hotel managers actively implementing contingency plans and cost saving measures to manage operating margin decline. Our operating costs and expenses, which are both fixed and variable, are affected by changes in occupancy, inflationary increases and revenues (which affect management fees), though the effect on specific costs will differ. Property-level operating expenses exclude the costs associated with hotels we have sold during the periods presented, which are included in discontinued operations.

Rooms. The decrease in room expenses was primarily due to a decrease in occupancy. We also benefited from cost cutting measures implemented by our managers that reduced controllable expenses, such as closing rooms in unused sections of the hotels, and reducing management staff and labor hours per occupied room.

Food and Beverage. The decline in food and beverages costs was primarily driven by a decrease in occupancy, which led to a reduction in food and beverages cost of good sold, and reductions in restaurant hourly and management staff.

Other departmental and support expenses. The decline in these expenses reflected a reduction in controllable expenses such as marketing and general and administration expenses that were driven by a decrease in the wages and benefits allocated to these expenses, reflecting a decline in management staffing and bonus payouts. Additionally, utilities declined 11.5% as a result of a decline in prices, lower occupancy levels and milder weather.

Management fees. Our base management fees, which are generally calculated as a percentage of total revenues, declined 20% for the year, which is consistent with our revenue decline. The incentive management fees, which are based on the level of operating profit at each property after the owner has received a priority return on its investment, declined 67% during 2009 as a result of the decline in operating profit at the hotel level.

Other property-level expenses. These expenses generally do not vary significantly based on occupancy and include expenses such as property taxes and insurance. For 2009, the slight increase was primarily driven by the increase in ground rent expense related to the New York Marriott Marquis, which was largely offset by decreases in insurance, equipment rental and other property-level costs.

Depreciation and amortization. During 2009, the increase in depreciation expense was primarily due to \$66 million of impairment charges included in continuing operations as well as an increase in depreciation expense due to our extensive \$1.8 billion capital expenditure program from 2006 to 2008.

During 2009, we identified properties to be tested for impairment based on certain events or circumstances that occurred which indicated that their carrying amount may not be recoverable as compared to projected undiscounted cash flows, as prescribed by GAAP. We tested these properties for impairment based on management's estimate of expected future undiscounted cash flows over our expected holding period. As a result of these analyses, we recorded non-cash property impairment charges totaling \$97 million for the year based on the difference between the fair value of these properties and their carrying amounts. Of these property impairment charges, \$31 million has been included in discontinued operations for the year-to-date period. During 2008, we identified one property for impairment and recorded \$3 million of impairment charges, which are included in discontinued operations. See "—Critical Accounting Policies—Impairment testing" for further discussion of our policies regarding impairments.

In addition, our investment in the European joint venture exceeded its fair value on an other-than-temporary basis, and we recorded an impairment charge of \$34 million which is included in equity in earnings (losses) of affiliates. See "—Other Income Statement Line Items—Equity in Earnings (Losses) of Affiliates" for further detail.

Other Income Statement Line Items

Corporate and Other Expenses. Corporate and other expenses primarily consist of employee salaries and benefits, including stock-based compensation expense, as well as other costs such as travel, corporate insurance, audit fees, building rent and system costs. Corporate expenses increased approximately \$58 million in 2009 from 2008 and decreased approximately \$11 million in 2008 from 2007. The increase in 2009 includes an expense accrual of approximately \$41 million, or \$.07 per common share, based on a range of possible outcomes for a potential litigation loss. See "Legal Proceedings." Additionally, higher corporate expenses reflected an increase in stock expense in a return to more normalized levels, as well as an increase in the stock price during 2009.

Gain on Insurance Settlement. We recorded a gain on insurance settlement of \$7 million in 2008 and \$51 million in 2007. The gains primarily relate to the insurance proceeds received for both business interruption and property damage following Hurricanes Katrina and Wilma which occurred during September and October 2005, respectively. The hurricanes caused substantial business interruption and property damage at our New Orleans Marriott and at five of our hotels located in southern Florida. The gain represents the insurance proceeds received in excess of the insurance receivable recorded on the balance sheet at the date of loss. The insurance receivable reflected the book value of the property and equipment written off and repairs and maintenance costs incurred from the hurricanes. We recognize the gains on insurance settlements once all contingencies are met, and, as a result, none of the property insurance proceeds were recognized in income during 2005 or 2006.

Interest Income. The \$13 million decline in interest income for 2009 when compared to 2008 is primarily due to lower rates for 2009 compared to 2008. The \$17 million decline in interest income for 2008 when compared to 2007 is primarily due to lower interest rates during 2008, as well as a slightly lower weighted average cash balance for the full year 2008 compared to 2007.

Interest Expense. Interest expense increased 1% to \$379 million in 2009. Interest expense includes \$27 million, \$30 million and \$25 million of non-cash interest expense for 2009, 2008 and 2007, respectively, related to our exchangeable debentures associated with the implementation of the new U.S. GAAP requirement. See "—Critical Accounting Policies—Implementation of New Accounting Standards."

The decrease of \$69 million in interest expense for 2008 from 2007 is primarily due to an expense of \$45 million related to call premiums and the acceleration of the amortization of deferred financing costs associated with debt prepayments during 2007 compared to a \$14 million gain in 2008 related to the repurchase of \$100 million principal amount of our 2004 Debentures. The decline in interest expense also reflects the decrease in our weighted average interest rate of 0.4 percentage points to 6.4%.

Equity in Earnings (Losses) of Affiliates. In 2009, our share of losses from affiliates increased by \$22 million compared to 2008 primarily due to the \$34 million non-cash impairment charge related to our investment in the joint venture in Europe and the overall decline in operations at these hotels. Results also were affected by the settlement of a lawsuit in 2009 relating to the return of an initial deposit for a terminated acquisition, which resulted in a gain of \$8 million. We recognized a loss of \$11 million in 2008 due to uncertainties surrounding this litigation.

We evaluate the recoverability of our investment in affiliates based on our assessment of the fair value of our investment in comparison to our carrying value. In 2009, we determined that the carrying value of our investment in our joint venture in Europe exceeded its fair value on an other-than-temporary basis. As a result, we recorded an impairment charge of \$34 million which is included in equity in earnings (losses) of affiliates. See "—Critical Accounting Policies—*Other-than-Temporary Impairment of an Investment*" for further discussion.

Net Income/Loss Attributable to Non-controlling interests. Net income attributable to non-controlling interest decreased \$25 million in 2009 and \$12 million in 2008 due to a decline in the net income of Host LP during both years. Host LP net income reflects the operations at our hotels and is significantly affected by the gain on dispositions, which were \$26 million, \$24 million and \$164 million in 2009, 2008 and 2007, respectively.

Discontinued Operations. Discontinued operations consist of six hotels disposed of in 2009 (including one hotel for which the ground lease expired and will revert back to the ground lessor), two hotels disposed of during 2008 and nine hotels disposed of in 2007 and represent the results of operations and the gains on the disposition of these hotels during the periods. The following table summarizes the revenues, income before taxes, and the gain on dispositions, net of tax, of the hotels which have been reclassified to discontinued operations, which includes assets held for sale and the results of sold hotels prior to their disposition, in the consolidated statements of operations for the periods presented (in millions):

	2009	2008	2007
Revenues	\$ 58	\$156	\$212
Income (loss) before taxes	(37)	11	40
Gain on disposals, net of tax	26	24	164

Liquidity and Capital Resources

Overview. We seek to maintain a capital structure and liquidity profile with an appropriate balance of cash, debt and equity to provide financial flexibility to pursue opportunities given the cyclical nature of the lodging industry. Consistent with our strategic goals and the overall economic climate in 2009, we focused on preserving capital, increasing liquidity and extending debt maturities. We raised approximately \$1.9 billion through debt and equity issuances and hotel sales. We used the proceeds from these transactions and available cash to repay \$153 million face amount of senior notes and debentures with a carrying value of \$144 million for \$139 million, to repay \$410 million outstanding under our credit facility and to repay \$342 million in mortgage debt. We also repaid \$470 million of debt in the first quarter of 2010 as discussed below. We intend to use the remaining proceeds to repay debt, acquire new properties and invest in our portfolio through our capital expenditure program. We believe we have sufficient liquidity and access to the capital markets to withstand declines in operating cash flow, pay our near-term debt maturities and fund our capital expenditure programs. We expect to maintain higher than historical cash levels until the credit markets stabilize and operating conditions improve.

The chart below details our significant cash flows for the three years ended December 31, 2009:

	2009	2008	2007
Operating activities			
Cash provided by operating activities	\$ 552	\$1,020	\$ 1,001
Investing activities			
Acquisitions and investment	(7)	(77)	(49)
Dispositions and return of investment	251	38	400
Capital expenditures	(340)	(672)	(613)
Financing activities			
Issuances of debt	906	300	1,025
Net draws (repayments) on credit facility	(410)	410	(250)
Repurchase of senior notes, including exchangeable debentures	(139)	(82)	_
Debt prepayments and scheduled maturities	(342)	(245)	(1,015)
Common stock issuance	767	_	_
Common stock repurchase		(100)	
Dividends on common stock	(42)	(522)	(444)

Cash Requirements. We use cash for acquisitions, capital expenditures, debt payments, operating costs, corporate and other expenses and dividends to stockholders. As a REIT, we are required to distribute at least 90% of our taxable income (excluding net capital gain) to our stockholders. During 2009, we took advantage of guidance issued by the IRS to satisfy up to 90% of our REIT distribution requirements through the issuance of stock dividends. Therefore, we declared a \$.25 per share special dividend in the fourth quarter, which was paid

90% with common stock and 10% with cash. Funds used to make cash distributions are provided by Host LP. Our sources of cash are cash from operations, proceeds from the sale of assets, borrowings under our credit facility and debt and equity issuances.

Set forth below is a schedule of our debt maturities through 2012. As of December 31, 2009, our weighted average interest rate is 6.6% and our weighted average maturity is 4.4 years. Our remaining near term debt maturities in 2010 and 2011 are relatively low. Maturities in 2011 total \$430 million and include the \$300 million Orlando World Center Marriott mortgage, which is subject to extension, in whole or in part, at our option if certain requirements are met. See "— Financial Condition" for more information on our debt maturities. During the first quarter of 2010, we used the proceeds from the issuance of the 2009 Debentures and available cash to redeem the remaining \$346 million of 7% Series M senior notes which were due in August 2012 and to repay the \$124 million mortgage on the Atlanta Marriott Marquis. Due to these repayments, the \$470 million in maturities have been excluded in the chart below:

Remaining Debt Maturities 2010—2012 (in millions)

	2010	2011	2012
3.25% Exchangeable Senior Debentures(1)	\$325	\$—	\$—
Mortgage loan on four Canadian properties.		122	_
Orlando World Center Marriott mortgage(2)	—	300	—
2.625% Exchangeable Senior Debentures(3)		_	526
Senior notes	—	—	7
Principal amortization on other debt	9	8	8
Total maturities	\$334	\$430	\$541

(1) Our 3.25% Exchangeable Senior Debentures are due in 2024 but are subject to a put option by the holders on April 15, 2010. The \$325 million represents the face amount of the outstanding principal at December 31, 2009.

(2) This mortgage in whole or in part is subject to two, one-year extension options provided that debt coverage exceeds certain ratios and other conditions are met.

(3) Our 2.625% Exchangeable Senior Debentures are due in 2027, but are subject to a put option by the holders on April 15, 2012. The \$526 million represents the face amount of the outstanding principal at December 31, 2009.

Capital Resources. As of December 31, 2009, we had over \$1.6 billion of cash and cash equivalents, which was an increase of \$1.1 billion from December 31, 2008. We also had \$600 million available under our credit facility at December 31, 2009. During the first quarter of 2010, we redeemed or repaid \$470 million of outstanding debt with our available cash. We depend primarily on external sources of capital to finance future growth, including acquisitions. As a result, the liquidity and debt capacity provided by our credit facility and the ability to issue senior unsecured debt are key components of our capital structure. Therefore, our financial flexibility (including our ability to incur debt, pay dividends and make investments) is contingent on our ability to maintain compliance with the financial covenants, which include, among others, the allowable amounts of leverage, coverage and fixed charges. During 2009, as operations at our hotels declined, management completed several debt and equity transactions in order to mitigate the effects of the decline in operations on our financial flexibility. As a result of these efforts, we have significantly decreased our near-term debt maturities, reduced our secured mortgage indebtedness and maintained compliance with our senior note and credit facility covenants, despite the decline in operating results at our hotels.

If, at any time, we determine that market conditions are favorable, after taking into account our liquidity requirements, we may seek to issue and sell shares of Host common stock in registered public offerings, including through sales directly on the NYSE under our current "at the market" offering program referred to above, or to issue and sell shares of Host preferred stock. We may also seek to cause Host LP to issue, in offerings exempt from registration under the securities laws, debentures exchangeable for shares of our common



stock or senior notes. Given our total debt level, typically a portion will come due every year and for that reason we may also continue to redeem or refinance senior notes and mortgage debt from time to time, taking advantage of favorable market conditions when available. In February 2010, Host's Board of Directors authorized repurchases up to \$400 million of senior notes, exchangeable debentures and mortgage debt (other than in accordance with its terms). We may purchase senior notes for cash through open market purchases, privately negotiated transactions, a tender offer or, in some cases, through the early redemption of such securities pursuant to their terms. Repurchases of debt, if any, will depend on prevailing market conditions, our liquidity requirements, contractual restrictions and other factors. Any refinancing or retirement before the maturity date would affect earnings and FFO per diluted share, as defined below, as a result of the payment of any applicable call premiums and the acceleration of previously deferred financing costs. Accordingly, in light of our priorities in managing our capital structure and liquidity profile, and given the movement in prevailing conditions in the capital markets, we may, at any time, subject to applicable securities laws, be considering, or be in discussions with respect to, the purchase or sale of common stock, exchangeable debentures and/or senior notes. Any such transactions may, subject to applicable securities laws, occur contemporaneously.

As of February 17, 2010, subsequent to the repayment of the \$124 million mortgage loan on the Atlanta Marriott Marquis, our secured mortgage indebtedness totaled approximately \$1.1 billion, which represents approximately 20% of our overall indebtedness, and is secured by 11 of our hotels. Accordingly, 99 of our hotels are unencumbered by mortgage debt. Given the flexibility provided by the structure of our balance sheet, we will look to access the capital markets for senior notes and exchangeable debentures and the secured mortgage debt market, based on relative pricing and capacity to fund our cash requirements. We may, at any time, seek to access such markets in the event that we determine that the terms and conditions available to us are advantageous based upon prevailing market conditions, our liquidity requirements, contractual restrictions and other circumstances. See "—Financial Condition" for further discussion of our restrictive covenants.

Counterparty Credit Risk. We are subject to counterparty credit risk, which relates to the ability of counterparties to meet their contractual payment obligations or the potential non-performance of counterparties to deliver contracted commodities or services at the contracted price. As a result of the recent bankruptcy and insolvency of several high-profile, well-respected financial institutions, we have performed additional assessments to determine the impact, if any, of these market developments on our financial condition. We are exposed to credit risk with respect to cash held at various financial institutions, access to our credit facility and amounts due or payable under our derivative contracts. Our credit exposure in each of these cases is limited. Our exposure with regard to our cash and the \$600 million available under our credit facility is mitigated as the credit risk is spread among a diversified group of investment grade financial institutions. At December 31, 2009, our exposure risk related to our derivative contracts totaled \$3.4 million and the counterparties were investment grade financial institutions.

Sources and Uses of Cash. During 2009, our primary sources of cash included cash from operations, proceeds from debt and equity issuances and proceeds from the sale of assets. Uses of cash during the year primarily consisted of capital expenditures, operating costs and debt repayments and repurchases. Uses of cash during 2010 will include the repayment or repurchase of our debt maturing in the near-term, capital expenditures at our hotels and dividends on our preferred stock. Other uses may include, among other things, investment in our European, Asian or other joint ventures or hotel acquisitions. We anticipate that our primary sources of cash for 2010 will include cash from operations and proceeds from hotel dispositions and equity issuances.

Cash Provided by Operations. Our cash provided by operations for 2009 decreased \$468 million to \$552 million compared to 2008, due primarily to declines in operations at our hotels.

Cash Used in Investing Activities. Approximately \$116 million of cash was used in investing activities during 2009. This included approximately \$340 million of capital expenditures, partially offset by the return of a \$39 million investment in the European joint venture and \$212 million of net proceeds from the disposition of assets.

Capital Expenditures

In 2009, total capital expenditures decreased \$332 million to \$340 million. Our renewal and replacement capital expenditures for 2009 were approximately \$164 million, which reflects a decrease of approximately 56% from 2008 levels. Our renewal and replacement capital expenditures are generally funded by the furniture, fixture and equipment funds established at certain of our hotels (typically funded with approximately 5% of property revenues) and by our available cash. We also spent approximately \$176 million in 2009 on ROI/repositioning projects, which reflects a decrease of approximately 41% compared to 2008 levels. While capital expenditures declined in 2009, they have totaled approximately \$2.5 billion over the past five years. As a result, we believe that our properties are in a strong competitive position with respect to their market competitors.

Acquisitions/Dispositions and Investments

During 2009, we disposed of six non-core properties where we believed the potential for revenue growth was low. Proceeds from these sales were approximately \$204 million, including the return of reserves held by the manager, and were used to repay debt and invest in our portfolio. We recognized a gain on the dispositions totaling approximately \$26 million, net of tax, in 2009.

On September 11, 2009, we sold our remaining 3.6% limited partnership interest in CBM JV for approximately \$13 million and recorded the gain on property transaction of \$5 million, net of taxes. As a result of this transaction, we no longer have any continuing involvement in CBM JV.

We did not complete any acquisitions in 2009 or 2008. We believe that the current operating environment, combined with the significant number of hotel properties encumbered with very high levels of debt, may result in owners and/or lenders making these properties available for sale due to their inability to repay the debt at maturity. We believe that these opportunities may not reach the market until 2011 and 2012 or subsequent years as distressed owners and their lenders will first explore other options. However, we have been actively exploring potential acquisitions and expect to be able to take advantage of these opportunities over time as they arise. We may also purchase mortgage debt that is secured by hotel properties or mezzanine debt where we believe we can buy the debt at a discount and earn attractive returns through principal and interest payments or the eventual ownership of the hotel through foreclosure.

We may acquire additional properties through various structures, including transactions involving single assets, portfolios, joint ventures and acquisitions of all or substantially all of the securities or assets of other REITs or similar real estate entities. We anticipate that our acquisitions will be financed through a combination of methods, including proceeds from sales of properties from our existing portfolio, the incurrence of debt, available cash, advances under our credit facility, proceeds from equity offerings of Host, or issuance of OP units by Host LP.

The following table summarizes significant investment activities and dispositions that have been completed since the beginning of January 2008 (in millions):

Transaction Date		Description of Transaction		ment) Sale Price
Investment Activities				
January	2009	Return of investment in European joint venture(1)	\$	39
April-December	2008	Investment in European joint venture(1)		(76)
		Total acquisitions	\$	(37)
Dispositions				
February	2010	Disposition of Sheraton Braintree	\$	9
August	2009	Sale of 3.6% investment in CBM Joint Venture Limited Partnership		13
August	2009	Disposition of Hanover Marriott Hotel		27
July	2009	Disposition of Boston Marriott Newton		28
July	2009	Disposition of Sheraton Stamford/Washington Dulles Marriott Suites		36
February	2009	Disposition of Hyatt Regency Boston(2)		113
July	2008	Disposition of Host Airport Hotel Sacramento		15
April	2008	Disposition of Sheraton Suites Tampa Airport		24
		Total dispositions	\$	265

(1)Represents our investments for the acquisitions of the Crowne Plaza Amsterdam City Centre, as well as our investments to acquire a portfolio of hotels. The portfolio transaction was terminated in 2008 and, therefore, the European joint venture returned approximately \$39 million of these funds in January 2009. Includes \$5 million of reserves which were returned by the hotel manager.

(2)

Cash Provided by/Used in Financing Activities. Net cash provided by financing activities was \$698 million for 2009, as compared to cash used in financing activities of \$284 million in 2008. During 2009, we received proceeds of approximately \$1.7 billion through the issuance of debt and equity securities.

Debt Transactions

During 2009, we completed several significant debt transactions that provided financial flexibility and extended our debt maturity profile. On December 22, 2009, Host LP issued \$400 million, 2¹/₂% Exchangeable Senior Debentures (the "2009 Debentures") and received proceeds of \$391 million, net of underwriting fees and expenses. The debentures are currently exchangeable at a rate of \$14.08 per share and we have the option, upon exchange, to provide the exchange value in either cash, shares of Host common stock, or a combination thereof. In January 2010, the proceeds from the issuance and available cash were used to redeem the remaining \$346 million in 7% Series M senior notes and to repay the \$124 million mortgage on the Atlanta Marriott Marquis. Additionally, we received proceeds of \$380 million from the issuance of the \$400 million, 9% Series T notes in May 2009 and closed a \$120 million floating rate mortgage loan secured by our JW Marriott, Washington D.C. in March 2009. During 2009, proceeds from these transactions, along with the proceeds from our equity transactions and available cash, were used to repay \$153 million face amount of senior notes and debentures with a carrying value of \$144 million for \$139 million, to repay \$410 million outstanding under our credit facility and to repay \$342 million in mortgage debt.

The following table summarizes significant debt (net of deferred financing costs) transactions since the beginning of January 2008 (in millions):

Transaction Date Description of Transaction		nsaction mount	
Debt	_		
February	2010	Repayment of the 7.4% mortgage loan secured by the Atlanta Marriott Marquis	\$ (124)
January	2010	Redemption of the \$346 million face amount of 7% Series M senior notes	(352)
December	2009	Proceeds from issuance of \$400 million 2.5% Exchangeable Senior Debentures(1)	391
June-October	2009	Repurchase of approximately \$74 million face amount of the 2007 Exchangeable Senior Debentures	(66)
September	2009	Repayment of the credit facility term loan	(210)
September	2009	Repayment of the 5.08% mortgage loan secured by the Westin Kierland Resort & Spa	(135)
July	2009	Repayment of the 8.45% mortgage loan secured by the San Diego Marriott Hotel & Marina	(173)
June	2009	Repurchase of \$4 million face amount of Series M senior notes	(4)
May	2009	Repayment of the revolving portion of the credit facility	(200)
May	2009	Proceeds from issuance of \$400 million, 9% Series T senior notes	380
March	2009	Proceeds from the 7.50% mortgage loan secured by the JW Marriott, Washington, D.C.(2)	117
March	2009	Repayment of the 9.214% mortgage loan secured by the Westin Indianapolis	(34)
March	2009	Repurchase of \$75 million face amount of the 2004 Exchangeable Senior Debentures	(69)
December	2008	Repayment of 6.08% mortgage on the Scottsdale McDowell Mountains	(34)
October-November	2008	Repurchase of \$100 million face amount of the 2004 Exchangeable Senior Debentures	(82)
September	2008	Draw on the credit facility revolver	200
June	2008	Proceeds from 3.74% Orlando World Center Marriott mortgage refinancing(3)	296
June	2008	Repayment of the 7.48% mortgage on the Orlando World Center Marriott	(208)
May	2008	Proceeds from the credit facility term loan	44
April	2008	Repayment of the credit facility revolver	(100)
April	2008	Proceeds from the credit facility term loan	162
March	2008	Draw on the credit facility revolver	100
2009/2008		Principal amortization	30
		Net debt transactions	\$ (71)

(1) (2)

Of the proceeds, \$82 million was allocated to additional paid-in capital to recognize for the equity component of the debentures. The JW Marriott, Washington, D.C. mortgage has a floating interest rate of LIBOR plus 600 basis points, with a LIBOR floor of 1.5% and a LIBOR cap of 3%. The interest rate shown reflects the rate in effect at December 31, 2009. The Orlando World Center Marriott mortgage has a floating rate of interest of LIBOR plus 350 basis points. The interest rate shown reflects the rate in effect at December 31, 2009.

(3)

Equity Transactions

We issued approximately 104 million shares of common stock in 2009 for net proceeds of \$767 million. On April 29, 2009, we issued 75.75 million shares of common stock at \$6.60 per share and received net proceeds of approximately \$480 million, after underwriting discounts and commissions and transaction expenses.

On August 19, 2009, we entered into a Sales Agency Financing Agreement with BNY Mellon Capital Markets, LLC, through which we may issue and sell, from time to time, shares of common stock having an aggregate offering price of up to \$400 million (the "ATM Program"). The sales will be made in "at the market" offerings under SEC rules, including sales made directly on the New York Stock Exchange. BNY Mellon Capital Markets, LLC is acting as sales agent. During the fourth quarter, Host issued approximately 15 million shares of common stock for net proceeds of \$157 million, net of \$2 million of commissions, at an average net price per share of approximately \$10.49. Since the inception of the ATM Program, we have issued nearly 28 million shares for net proceeds of over \$287 million, net of \$3 million of commissions, at an average net price per share of approximately an average net price per share of approximately shares of common stock under this program from time-to-time based on market conditions, although we are not under an obligation to sell any shares.

During 2009, our cash common stock dividend payments decreased \$480 million from \$522 million in 2008 to \$42 million. In the fourth quarter of 2009, our Board of Directors declared a special dividend of \$0.25 per share on our common stock. The special dividend was paid on December 18, 2009 to stockholders of record as of November 6, 2009. In reliance on the specific terms of guidance issued by the IRS, we paid 90% of the dividend with Host common stock, with the remaining 10% paid with cash. Our 2009 dividend payments also include the fourth quarter 2008 dividend of \$.05 per share, which was paid in the first quarter of 2009. The dividend payments for 2008 include \$.20 per share dividends for each of the first, second and third quarters thereof, as well as the fourth quarter 2007 dividend of \$.40, which was paid in the first quarter of 2008.

The following table summarizes significant equity transactions since the beginning of January 2008 (in millions):

Transaction Date Equity		Description of Transaction	ransaction Amount
August-December	2009	Issuance of approximately 28 million common shares through the ATM Program	\$ 287
April	2009	Issuance of 75.75 million common shares	480
March-August	2008	Common stock repurchases	(100)
		Net proceeds from equity transactions	\$ 667

Financial Condition

As of December 31, 2009, our total debt was approximately \$5.8 billion of which 88% carried a fixed rate of interest. Total debt was comprised of (in millions):

	December 31, 2009	December 31, 2008
Series K senior notes, with a rate of $71/_8\%$ due November 2013	\$ 725	\$ 725
Series M senior notes, with a rate of 7% due August 2012(1)	344	348
Series O senior notes, with a rate of 63/8% due March 2015	650	650
Series Q senior notes, with a rate of $63/_4$ % due June 2016	800	800
Series S senior notes, with a rate of 6 ⁷ / ₈ % due November 2014	498	497
Series T senior notes, with a rate of 9% due May 2017	387	_
2004 Exchangeable Senior Debentures, with a rate of 3 1/4% due April 2024	323	383
2007 Exchangeable Senior Debentures, with a rate of $2^{5}/_{8}\%$ due April 2027	484	533
2009 Exchangeable Senior Debentures, with a rate of 2 1/2% due October 2029	316	
Senior notes, with rate of 10.0% due May 2012	7	7
Total senior notes	4,534	3,943
Mortgage debt (non-recourse) secured by \$1.5 billion and \$2.1 billion of real estate assets, with an average interest		
rate of 5.1% and 6.2% at December 31, 2009 and 2008, maturing through December 2023(1)(2)	1,217	1,436
Credit facility		410
Other	86	87
Total debt	\$ 5,837	\$ 5,876

During the first quarter of 2010, we redeemed the remaining \$346 million in 7% Series M senior notes and repaid the \$124 million mortgage debt on the Atlanta Marriott Marquis. (1) (2)

The assets securing mortgage debt represents the book value of real estate assets, net of accumulated depreciation. These amounts do not represent the current market value of the assets.

Aggregate debt maturities at December 31, 2009 are as follows (in millions):

2010, including \$470 million that was repaid in the first quarter of 2010(1)	\$ 804
2011(2)	430
2012	541
2013	842
2014	972
Thereafter	2,389
	5,978
Unamortized (discounts) premiums, net	(142)
Capital lease obligations	1
	\$5,837

The 2010 maturities include \$346 million of our Series M senior notes and the \$124 million mortgage on the Atlanta Marriott Marquis, which were repaid on January 20, 2010, and February 11, 2010, (1)

respectively. After these repayments, 2010 debt maturities total \$334 million. The debt maturing in 2011 includes the \$300 million mortgage loan on the Orlando World Center Marriott, which can be extended, in whole or in part, for two, one-year periods, subject to achieving a (2) certain debt coverage ratio and other conditions

Senior Notes. The following summary is a description of the material provisions of the indentures governing our various senior notes issued by Host LP, which we refer to collectively as the senior notes indenture. We pay interest on each series of our outstanding senior notes at specified dates in arrears at the respective annual rates indicated on the table above. Under the terms of our senior notes indenture, our senior

notes are equal in right of payment with all of Host LP's unsubordinated indebtedness and senior to all subordinated obligations of Host LP. The notes outstanding under our senior notes indenture are guaranteed by certain of our existing subsidiaries and are secured by pledges of equity interests in many of our subsidiaries. The guarantees and pledges ratably benefit the notes outstanding under our senior notes indenture, as well as our credit facility, certain other senior debt, and interest rate swap agreements and other hedging agreements with lenders that are parties to the credit facility. The pledges are permitted to be released in the event that our leverage ratio falls below 6.0x for two consecutive fiscal quarters. Because our leverage ratio is below this threshold, we have the right to release all pledges at any time. In October 2005, we exercised this right for pledges of capital stock that would have been otherwise required subsequent to this date.

Restrictive Covenants. Under the terms of the senior notes indenture, our ability to incur indebtedness and pay dividends is subject to restrictions and the satisfaction of various conditions, including the achievement of an EBITDA-to-interest coverage ratio of at least 2.0x by Host LP. Furthermore, Host LP is able to make distributions to enable Host to pay dividends on its preferred stock under the senior notes indenture when our EBITDA-to-interest coverage ratio is above 1.7 to 1.0. This ratio is calculated in accordance with the terms of our senior notes indenture based on pro forma results for the four prior fiscal quarters giving effect to transactions such as acquisitions, dispositions and financings, as if they occurred at the beginning of the period. Under the terms of our senior notes indenture, interest expense excludes items such as the gains and losses on the extinguishment of debt, deferred financing charges related to the senior notes or the credit facility, amortization of debt premiums or discounts that were recorded at acquisition of a loan to establish the debt at fair value and approximately \$27 million of interest expense recorded in 2009 related to our exchangeable debentures, all of which are included in interest expense on our consolidated statements of operations. Our subsidiaries are subject to the restrictive covenants in the indenture, however, in certain circumstances, we are permitted to designate certain subsidiaries as unrestricted subsidiaries. These unrestricted subsidiaries are not subject to the restrictive covenants (unless they are guarantors) and may engage in transactions to dispose of or encumber their assets or otherwise incur additional indebtedness without complying with the restrictive covenants in the indenture. If we were to designate additional subsidiaries as unrestricted subsidiaries, neither the EBITDA generated by nor the interest expense allocated to these entities would be included in our ratio calculations. Other covenants limiting our ability to incur indebtedness and pay dividends include maintaining total indebtedness of less than 65% of adjusted total assets (using undepreciated real estate book values), excluding intangible assets, and secured indebtedness of less than 45% of adjusted total assets. So long as we maintain the required level of interest coverage and satisfy these and other conditions in the senior notes indenture, we may pay preferred or common dividends and incur additional debt under the senior notes indenture, including debt incurred in connection with an acquisition. The decline in operations over the past two years has caused a decline in our EBITDA-to-interest coverage ratio. If economic conditions continue to weaken, we would expect this trend to continue. However, even if we are below the coverage levels otherwise required to incur debt and pay dividends, we are still permitted to incur certain types of debt, including (i) credit facility debt, (ii) refinancing debt, (iii) up to \$300 million of mortgage debt whose proceeds would be used to repay debt under credit facility (and permanently reduce our ability to borrow under the credit facility by such amount), and (iv) up to \$100 million of other debt. We also are permitted to pay dividends of estimated taxable income necessary to maintain Host's REIT status.

Our senior notes indenture also imposes restrictions on customary matters, such as our ability to pay dividends on, redeem or repurchase our equity interests; make investments; permit payment or dividend restrictions on certain of our subsidiaries; sell assets; guarantee indebtedness; enter into transactions with affiliates; create certain liens; and sell certain assets or merge with or into other companies. Our senior notes indenture also imposes a requirement to maintain unencumbered assets (as defined in the indenture as undepreciated property value) of not less than 125% of the aggregate amount of senior note debt plus other debt not secured by mortgages. This coverage requirement must be maintained at all times and is distinct from the coverage requirements necessary to incur debt or pay dividends discussed above (whose consequences, where we fall below the coverage level, are limited to restricting our ability to incur new debt or pay dividends, but which would not otherwise cause a default under our senior notes indenture).

We are in compliance with all of our financial covenants under the senior notes indenture. The following table summarizes the financial tests contained in the senior notes indenture as of December 31, 2009:

	Actual Ratio	Covenant Requirement
Unencumbered assets tests	304%	Minimum ratio of 125%
Total indebtedness to total assets	34%	Maximum ratio of 65%
Secured indebtedness to total assets	6.7%	Maximum ratio of 45%
EBITDA-to-interest coverage ratio	2.5x	Minimum ratio of 2.0x*

* 1.7x for preferred stock payments.

Exchangeable Debentures—General. We separately account for the liability and equity components of our exchangeable debentures to reflect the fair value of the liability component based on our non-convertible borrowing cost at the issuance date. Accordingly, for our 2 ¹/2% Exchangeable Senior Debentures (the "2009 Debentures"), our 2 ⁵/8% Exchangeable Senior Debentures (the "2007 Debentures") and our 3 ¹/4% Exchangeable Senior Debentures (the "2004 Debentures") (collectively, the "Debentures"), we record the liability components of the Debentures at fair value as of the date of issuance and amortize the resulting discount as an increase to interest expense over the expected life of the debt; however, there is no effect on our cash interest payments. We measured the fair value of the debt components of the 2009 Debentures, 2007 Debentures and 2004 Debentures at issuance based on effective interest rates of 6.9%, 6.5% and 6.8%, respectively. As a result, we attributed \$247 million of the proceeds received to the conversion feature of the Debentures. This amount represents the excess proceeds received over the fair value of the debt at the date of issuance and is included in additional paid-in capital on the condensed consolidated balance sheets. The following details the initial allocations between the debt and equity components of the debentures, net of the original issue discount, based on the effective interest rate at the time of issuance, as well as the debt balances at December 31, 2009:

	Date Issued	Initial Face Amount	Initial Liability Value	Initial Equity Value	Face Ar Outstan <u>12/31/</u> (in million	ding at 2009	Vá	Carrying alue at 31/2009	Disco	nortized ount at 1/2009
2009 Debentures	12/22/2009	\$ 400	\$ 316	\$ 82	\$	400	\$	316	\$	84
2007 Debentures	3/23/2007	600	502	89		526		484		42
2004 Debentures	3/16/2004	500	413	76		325		323		2
Total		\$ 1,500	\$1,231	\$ 247	\$	1,251	\$	1,123	\$	128

Interest expense recorded for the Debentures for the periods presented consists of the following (in millions):

	2009	2008	2007
Contractual interest expense (cash)	\$26	\$32	\$28
Non-cash interest expense due to discount amortization	27	30	25
Total interest expense	\$53	62	53
1			

2009 Exchangeable Senior Debentures. On December 22, 2009, Host LP issued \$400 million of 2 ^{1/2}% Exchangeable Senior Debentures and received proceeds of \$391 million, net of underwriting fees and expenses. The 2009 Debentures mature on October 15, 2029 and are equal in right of payment with all of our other senior notes. Interest is payable quarterly in arrears on January 15, April 15, July 15 and October 15 of each year. Holders have the right to require us to repurchase the 2009 Debentures on October 15, 2015, October 15, 2019 and October 15, 2024 for cash equal to 100% of the principal amount plus accrued interest. Holders may exchange their 2009 Debentures prior to maturity under certain conditions, including at any time at which the closing sale price of our common stock is more than 130% of the exchange price per share for at least 20 of 30 consecutive trading days during certain periods or any time up to two days prior to the date on which the

debentures have been called for redemption. On exchange, we must deliver cash, shares or a combination thereof at our option in an amount equal to the exchange value (which is the applicable exchange rate multiplied by the average exchange price of our common shares). The current exchange rate is 71.0101 shares for each \$1,000 of principal amount of the 2009 Debentures, which is equivalent to an exchange price of \$14.08 per share. The exchange rate is adjusted for certain circumstances, including the payment of common dividends. We can redeem for cash all or part of, the 2009 Debentures at any time on or after October 20, 2015 upon 15 days notice at a redemption price of 100% of the principal amount plus accrued interest. If we elect to redeem the debentures and the exchange value exceeds the cash redemption price, we would expect holders to elect to exchange their debentures at the exchange value described above rather than receive the cash redemption price. The 2009 Debentures are not currently exchangeable.

2007 Exchangeable Senior Debentures. On March 23, 2007, Host LP issued \$600 million 25/8% Exchangeable Senior Debentures and received proceeds of \$589 million, net of underwriting fees and expenses and original issue discount. During 2009, we repurchased approximately \$74 million face amount of the 2007 Debentures for approximately \$66 million. As of December 31, 2009, we have \$526 million face amount of the 2007 Debentures that remain outstanding. The outstanding 2007 Debentures mature on April 15, 2027 and are equal in right of payment with all of our other senior notes. Interest is payable quarterly in arrears on January 15, April 15, July 15 and October 15 of each year beginning on July 15, 2007. We can redeem for cash all, or part of, the 2007 Debentures at any time on or after April 20, 2012 upon 15 days notice at a redemption price of 100% of the principal amount plus accrued interest. Holders have the right to require us to repurchase the 2007 Debentures on April 15, 2012, April 15, 2017 and April 15, 2022 for cash equal to 100% of the principal amount plus accrued interest. Holders may exchange their 2007 Debentures prior to maturity under certain conditions, including when the closing sale price of Host's common stock is more than 130% of the exchange price per share for at least 20 of 30 consecutive trading days during certain periods or any time up to two days prior to the date on which the debentures have been called for redemption. On exchange, we must deliver cash in an amount equal to not less than the lower of the exchange value (which is the applicable exchange rate multiplied by the average price of our common shares) and the aggregate principal amount of the 2007 Debentures to be exchanged and, at our option, shares, cash or a combination thereof for any excess above the principal value. If we elect to redeem the debentures and the exchange value exceeds the cash redemption price, we would expect holders to elect to exchange their debentures at the exchange value described above rather than receive the cash redemption price. The exchange rate at December 31, 2009 was 32.0239 shares of our common stock per \$1,000 principal amount of debentures, which is equivalent to an exchange price of \$31.23 per share of Host common stock. The exchange rate may be adjusted under certain circumstances including the payment of common dividends exceeding \$.20 per share in any given quarter. The 2007 Debentures are not currently exchangeable.

2004 Exchangeable Senior Debentures. On March 16, 2004, Host LP issued \$500 million of 3.25% Exchangeable Senior Debentures and received proceeds of \$484 million, net of discounts, underwriting fees and expenses. During 2008 and 2009, we repurchased \$175 million face amount of the 2004 Debentures for approximately \$151 million and recorded gains on repurchase of approximately \$17 million. As of December 31, 2009, \$325 million face amount of the 2004 Debentures remain outstanding. The outstanding 2004 Debentures mature on April 15, 2024 and are equal in right of payment with all of our other senior notes. Interest is payable quarterly in arrears on January 15, April 15, July 15 and October 15 of each year. Holders have the right to require us to repurchase the 2004 Debentures on April 15, 2010, April 15, 2014 and April 15, 2019 for cash equal to 100% of the principal amount. Holders may exchange their 2004 Debentures prior to maturity under certain conditions, including at any time at which the closing sale price of our common stock is more than 120% of the exchange price per share, for at least 20 of 30 consecutive trading days during certain periods or any time up to two days prior to the date on which the debentures have been called for redemption. The exchange rate at December 31, 2009 was 65.3258 shares for each \$1,000 of principal amount of the 2004 Debentures, (which is equivalent to an exchange price of \$15.31 per share). The exchange rate is adjusted for certain circumstances, including the payment of common dividends. We can redeem for cash all, or part of, the 2004 Debentures at any time subsequent to April 19, 2009 upon 30 days notice at the applicable redemption price as set forth in the indenture. If we elect to redeem the debentures and the exchange value exceeds the cash redemption price, we

would expect holders to elect to exchange their debentures for stock rather than receive the cash redemption price. The 2004 Debentures are not currently exchangeable.

Credit Facility. On May 25, 2007, we entered into a second amended and restated bank credit facility with Deutsche Bank AG New York Branch, as Administrative Agent, Bank of America, N.A., as Syndication Agent, Citicorp North America Inc., Société Générale and Calyon New York Branch, as Co-Documentation Agents and certain other agents and lenders. The credit facility provides aggregate revolving loan commitments in the amount of \$600 million. During any period in which our leverage ratio equals or exceeds 7.0x, new borrowings are limited to such amount as does not cause the aggregate outstanding principal amount under the credit facility to exceed \$300 million. The credit facility also includes subcommitments for (i) the issuance of letters of credit in an aggregate amount of \$10 million and (ii) loans in certain foreign currencies in an aggregate amount of \$300 million, (A) \$150 million of which may be loaned to certain of our Canadian subsidiaries in Canadian Dollars and (B) \$300 million of which may be loaned to us in Pounds Sterling and Euros. The credit facility has an initial scheduled maturity of September 2011. We have an option to extend the maturity for an additional year if certain conditions are met as of September 2011. These conditions include the payment of a fee to the lenders, that no default or event of default exists and maintaining a leverage ratio below 6.75x. Subject to certain conditions, we also have the option to increase the amount of the facility by up to \$190 million to the extent that any one or more lenders, whether or not currently party to the credit facility, commits to be a lender for such amount.

In 2008, we entered into a \$210 million term loan under the credit facility. In 2008, we also borrowed \$200 million under the revolver portion of our credit facility at a rate of LIBOR plus 65 basis points based on our leverage. The term loan and the credit facility were repaid in 2009, and we currently have no amounts outstanding under the credit facility. Based on our leverage at December 31, 2009, we have \$600 million of available capacity under the revolver portion of our credit facility.

The obligations under the credit facility are guaranteed by certain of our existing subsidiaries and are currently secured by pledges of equity interests in many of our subsidiaries. The pledges are permitted to be released in the event that certain conditions are satisfied, including the requirement that our leverage ratio falls below 6.0x for two consecutive fiscal quarters. As a result of having satisfied such conditions, currently we are not required to pledge our equity interests in any newly acquired or formed subsidiary, and at our election, we may obtain a release of all existing pledges for so long as our leverage ratio continues to be below 6.0x. The guarantees and pledges ratably benefit our credit facility, as well as the notes outstanding under our senior notes indenture and interest rate swap agreements and other hedging agreements with lenders that are parties to the credit facility.

Financial Covenants. The credit facility contains covenants concerning allowable leverage, fixed charge coverage and unsecured interest coverage. Due to the decline in operations over the past two years, our unsecured interest coverage ratio and fixed charge coverage ratio have declined and our leverage ratio has increased. If economic conditions continue to weaken, we would expect this trend to continue. We are permitted to make borrowings and maintain amounts outstanding under the credit facility so long as our leverage ratio is not in excess of 7.25x and our unsecured coverage ratio is not less than 1.75x. If our leverage ratio equals or exceeds 7.0x, new borrowings are limited to such amount as does not cause the aggregate outstanding principal amount of the credit facility to exceed \$300 million. However, to the extent our borrowings under the credit facility revolver exceed \$300 million on the date that our leverage ratio exceeds 7.0x, we are not required to repay the excess for one year. The financial covenants for the credit facility do not apply when there are no borrowings under the credit facility. Hence, so long as there are no amounts outstanding, we would not be in default if we do not satisfy the financial covenants and we do not lose the potential to draw under the credit facility in the future if we were ever to come back into compliance with the financial covenants. These calculations are performed in accordance with our credit facility based on pro forma results for the prior four fiscal quarters giving effect to transactions such as acquisitions, dispositions and financings as if they occurred at the beginning of the period. Under the terms of the credit facility, interest expense excludes items such as the gains and losses on the

extinguishment of debt, deferred financing charges related to the senior notes or the credit facility, amortization of debt premiums or discounts that were recorded at acquisition of a loan to establish the debt at fair value and, approximately \$27 million of interest expense recorded in 2009 as a result of the adoption of a new accounting standard relating to our exchangeable debentures, all of which are included in interest expense on our consolidated statements of operations. Additionally, total debt used in the calculation of our leverage ratio is based on a "net debt" concept under which cash and cash equivalents in excess of \$100 million is deducted from our total debt balance.

We are in compliance with all of our financial covenants under the credit facility. The following table summarizes the financial tests contained in the credit facility as of December 31, 2009:

	Actual Ratio	Covenant Requirement				
			2009	2010	2011	
Leverage ratio	5.3x	Maximum ratio of:	7.25x	7.25x	7.25x	
Fixed charge coverage ratio	1.7x	Minimum ratio of:	1.05x	1.10x	1.15x	
Unsecured interest coverage ratio(a)	2.7x	Minimum ratio of:	1.75x	1.75x	1.75x	

(a) If at any time our leverage ratio is above 7.0x, our minimum unsecured interest coverage ratio will lower to 1.5x.

Interest and Fees. We pay interest on revolver borrowings under the credit facility at floating rates plus a margin that is set with reference to our leverage ratio. In the case of LIBOR borrowings in U.S. Dollars, as well as Euros and Pounds Sterling denominated borrowings, the rate of interest ranges from 65 basis points to 150 basis points over LIBOR. We also have the option to pay interest based on the higher of the overnight Federal Funds Rate plus 50 basis points and the Prime Lending Rate, plus, in both cases, the applicable spread ranging from 0 to 50 basis points. Based on our leverage ratio at December 31, 2009 of 5.3x, we can borrow at a rate of LIBOR plus 90 basis points or Prime plus 0 basis points. To the extent that amounts under the credit facility remain unused, we pay a quarterly commitment fee on the unused portion of the loan commitment of 10 to 15 basis points, depending on our average revolver usage during the applicable period.

Other Covenants. The credit facility contains restrictive covenants on customary matters. Certain covenants become less restrictive at any time that our leverage ratio falls below 6.0x. In particular, at any time that our leverage ratio is below 6.0x, we will not be subject to limitations on capital expenditures, and the limitations on acquisitions, investments and dividends contained in the credit facility will be superseded by the generally less restrictive corresponding covenants in our senior notes indenture. Additionally, the credit facility's restrictions on incurrence of debt and the payment of dividends are generally consistent with our senior notes indenture. These provisions, under certain circumstances, limit debt incurrence to debt incurred under the credit facility or in connection with a refinancing, and limit dividend payments to those necessary to maintain our tax status as a REIT.

Mortgage and Other Debt. As of December 31, 2009, we had 12 hotels that were secured by mortgage debt. After the repayment of the \$124 million mortgage on the Atlanta Marriott Marquis, we currently have 11 hotels that are secured by mortgage debt. Substantially all of our mortgage debt is recourse solely to specific assets except in instances of fraud, misapplication of funds and other customary recourse provisions. As of December 31, 2009, secured debt represented approximately 21% of our total debt and our aggregate secured debt had an average interest rate of 5.1% and an average maturity of 3.2 years.

The following table summarizes our outstanding debt and scheduled amortization and maturities related to mortgage and other debt as of December 31, 2009 (in millions):

	Dece	ance as of ember 31, 2009	2010	2011	2012	2013	2014	The	<u>reafter</u>
Mortgage Debt									
JW Marriott, Washington, D.C., 7.50%, due									
4/2/2013(1)	\$	119	\$ 2	\$3	\$3	\$111	\$—	\$	—
Orlando World Center Marriott, 3.74%, due									
7/1/2011(2)		300	—	300		—	_		—
Atlanta Marriott Marquis, 7.4%, due									
2/11/2023(3)		124	124			_			_
Harbor Beach Marriott Resort and Spa, 5.55%, due									
3/1/2014		134	—			—	134		—
The Ritz-Carlton, Naples and Newport Beach Marriott Hotel and Spa, 3.27%, due 3/1/2014(4)		300	_	—		—	300		—
Desert Springs, a JW Marriott Resort and Spa, 7.8%, due 12/11/2022(5)		77	4	4	4	4	5		56
The Westin Tabor Center, 8.51%, due									
12/11/2023(6)		39	1	1	1	2			34
Other mortgage debt(7)		124	2	122		—	—		—
Total mortgage debt		1,217	133	430	8	117	439		90
Other Debt					. <u></u>				
Philadelphia Airport Marriott industrial revenue bonds, $73/_4$ %, due $12/1/2017$		40	_	_	_	_	_		40
Industrial revenue bonds and other(8)		46	_	_		_	33		13
Total other debt		86	_	_	_	_	33		53
Total mortgage and other debt	\$	1,303	\$133	\$430	\$8	\$117	\$472	\$	143

This floating rate mortgage is based on LIBOR plus 600 basis points, with a LIBOR floor of 1.5% and a LIBOR cap of 3%. The rate shown reflects the rate in effect at December 31, 2009. (1)

This floating rate mortgage is based on LIBOR plus 350 basis points. The rate shown reflects the rate in effect at December 31, 2009. The loan may be extended in whole or in part, at our option, for two one-year periods, subject to certain conditions. We anticipate that the property will have sufficient funds to cover debt service and all operating requirements in 2010. However, based on the December 31, 2009 debt service coverage ratio, the loan agreement requires that we deposit excess cash flow generated by the hotel into a lender restricted escrow. (2)

(3) This loan was repaid in February 2010.

During 2009, we entered into three interest rate swap agreements for the total notional amount outstanding on this loan. The rate shown reflects the weighted average interest rate in effect at December 31, (4)2009.

Beginning in June 2010, the interest rate on this loan increases a minimum of 200 basis points and all excess cash (as defined in the loan agreement) generated by the partnership that owns this property is applied to principal; however, the loan can be repaid without a premium or penalty on that date. The amortization presented is the minimum principal payment considering the increase in interest rate, but does not include additional principal payments based on excess cash flow. Currently, the cash flow from this property is substantially below the debt service and we are evaluating our options with respect (5) to this property and the associated mortgage debt.

Beginning in 2013, the interest rate on this loan increases a minimum of 500 basis points and all excess cash (as defined in the loan agreement) generated by the partnership that owns this property is (6) applied to principal; however, the loan can be repaid without a premium or penalty on that date. The amortization presented is the minimum principal payment considering the increase in interest rate, but does not include additional principal payments based on excess cash flow. Other mortgage debt consists of individual mortgage debt amounts that are less than \$40 million, have an average interest rate of 5.2% at December 31, 2009 and mature through 2011.

(7) (8)

Industrial revenue bonds and other consist of loans with an average interest rate of 7.1% that mature through 2016, and capital leases with varying interest rates and maturity dates.

Mortgage Debt of Consolidated and Unconsolidated Partner Interests. For the entities that we consolidate in our financial statements that have third party non-controlling partnership interests, the portion of mortgage debt included in the above table that is attributable to the non-controlling interests, based on their percentage of ownership of the partnerships, is approximately \$68 million. Additionally, we have non-controlling interests in partnerships and joint ventures that are not consolidated and are accounted for under the equity method. The portion of the mortgage and other debt of these partnerships attributable to us, based on our percentage of ownership of the partnerships, was \$332 million at December 31, 2009. Nearly all of this debt balance is attributable to our 32.1% ownership interest in the European joint venture. The mortgage debt related to our European joint venture hotels contains operating covenants that could result in the joint venture being required to escrow cash from operations or make principal repayments without penalty. The debt of all our unconsolidated partnerships is non-recourse to us. See "—Off-Balance Sheet Arrangements and Contractual Obligations."

Credit Ratings. As of December 31, 2009, we have approximately \$4.5 billion of senior notes outstanding and \$100 million of preferred stock that are rated by Moody's Investors Service, Standard & Poor's and Fitch Ratings. Moody's rating on our senior note debt is Ba1 and our preferred stock is Ba2, both with a negative outlook. During 2009, Standard & Poor's downgraded our senior note debt one notch from BBB-, the lowest investment grade rating, to BB+. Standard & Poor's rating on our preferred stock is at B. In addition, Standard & Poor's has maintained its negative outlook. During 2009, Fitch Ratings downgraded our senior note debt from BB+ to BB-. The rating on our preferred stock was also downgraded from BB- to B. Fitch Ratings has also placed us on negative outlook. If our operations or our credit ratios continue to decline, the ratings on our securities could be further reduced. If we were unable to subsequently improve our credit ratings, our cost to issue senior notes, either in connection with a refinancing or otherwise, or additional preferred stock would likely increase.

Dividend Policy. Host is required to distribute at least 90% of its annual taxable income, excluding net capital gain, to its stockholders in order to maintain its qualification as a REIT, including taxable income recognized for federal income tax purposes but with regard to which we do not receive cash. Funds used by Host to pay dividends on its common and preferred stock are provided through distributions from Host LP. As of February 17, 2010, Host is the owner of substantially all of the preferred OP units and approximately 98% of the common OP units. The remaining 2% of the common OP units are held by various third-party limited partners.

Host intends to reinstate its quarterly common dividend payment and to pay a \$.01 per share dividend with respect to its common stock beginning in the first quarter of 2010 even if we do not have taxable income in 2010. Host's policy on common dividends is generally to distribute, over time, 100% of its taxable income. We suspended our regular quarterly common dividend beginning in the fourth quarter of 2008 and, for 2009, instead declared a \$.25 per share special common dividend in the fourth quarter, described in more detail below. Host currently intends to continue paying dividends on its preferred stock, regardless of the amount of its taxable income, unless contractually restricted. The amount of any future dividend will be determined by Host's Board of Directors.

On September 14, 2009, Host's Board of Directors authorized a special dividend of \$0.25 per share of common stock of Host, payable in cash and shares of Host common stock, at the election of the stockholder. The dividend was paid on December 18, 2009 to holders of record as of November 6, 2009. In order to comply with Host's remaining REIT taxable income distribution requirements for the year ended December 31, 2008, while retaining capital and maintaining maximum financial flexibility, Host's Board of Directors determined that the cash component of the dividend (other than cash paid in lieu of fractional shares) would not exceed 10% in the aggregate. After giving effect to stockholder elections and the effect of the cash limitation, the dividend paid consisted of approximately 13.4 million shares of Host common stock (90% of the dividend) and \$15.6 million of cash (10% of the dividend).

Pursuant to the Third Amended and Restated Agreement of Limited Partnership of Host LP, as amended (the "Partnership Agreement"), common OP unit holders received the cash distribution of 10% of the \$0.25 per

share dividend paid by Host to its common stockholders, or \$0.025 per OP unit, but did not receive an equivalent per unit distribution for the 90% of the dividend paid with Host common stock. Therefore, subsequent to the issuance of shares of common stock to stockholders of Host, the conversion factor used to convert OP units into shares of Host common stock was adjusted from 1.0 to 1.021494, so that upon redemption, to the extent Host exercises its right to provide payment of the redemption price with shares of Host common stock, each OP unit may now be redeemed for 1.021494 shares of Host common stock. The above adjustment to the conversion factor was made to avoid any unintended dilution as a result of the portion of Host's dividend paid with shares of its common stock to its stockholders.

Investors should take into account the 2% non-controlling position of Host LP common OP units when analyzing common and preferred dividend payments by Host to its stockholders, as these holders share, on a pro rata basis, in amounts being distributed by Host LP to holders of its corresponding common and preferred OP units. For example, if Host paid a \$1 per share dividend on its common stock, it would be based on payment of a \$1.021494 per common unit distribution by Host LP to Host, as well as to other common OP unit holders. Additionally, when Host pays a preferred dividend, Host LP pays an equivalent per unit distribution on its preferred OP units.

Off-Balance Sheet Arrangements and Contractual Obligations

Off-Balance Sheet Arrangements. We are party to various transactions, agreements or other contractual arrangements with unconsolidated entities (which we refer to as "off-balance sheet arrangements") under which we have certain contingent liabilities and guarantees. As of December 31, 2009, we are party to the following material off-balance sheet arrangements:

Unconsolidated Investments. In March 2006, we formed a joint venture, HHR Euro CV, to acquire hotels in Europe. We serve as the general partner for the European joint venture and have a 32.1% ownership interest (including our general and limited partner interests). Due to the ownership structure and the non-Host limited partners' rights to cause the dissolution and liquidation of the European joint venture at any time, it is not consolidated in our financial statements. Our investment balance at December 31, 2009 in the joint venture is approximately €96 million (\$138 million), which includes the effect of the impairment of the investment recorded in 2009 (described below).

As of December 31, 2009, the aggregate size of the European joint venture was approximately ≤ 1.1 billion (\$1.6 billion), including total capital contributions of approximately ≤ 448 million (\$602 million), of which a total of approximately ≤ 142 million (\$190 million) was from our contribution of cash and the Sheraton Warsaw Hotel & Towers. Under the joint venture's partnership agreement, the aggregate size of the European joint venture can increase to approximately ≤ 540 million of equity (of which approximately ≤ 170 million would be contributed by Host LP) and, once all funds have been invested, would represent approximately ≤ 1.5 billion of assets.

The European joint venture has €718 million in mortgage debt, none of which is recourse to us, and all of which either has, or has the potential to trigger covenant defaults, cash sweeps or non-payment defaults. The European joint venture has initiated discussions with the lenders of mortgage loans totaling €414 million that are due in 2013 and 2014 that have breached financial covenants. These loans are secured by nine properties in total, comprising one portfolio of six hotels located in Spain, Italy, Poland and the United Kingdom and one portfolio of three hotels located in Brussels. Each portfolio is cross-collateralized, meaning that a default under one loan in the portfolio could trigger a default on the loans for the other properties in the portfolio. The joint venture has the right to cure certain covenants, including debt service coverage and loan-to-value covenants, a limited number of times by making cash deposits. If discussions with the lenders are unsuccessful, and the European joint venture does not elect to cure the defaults, the lenders may, among other remedies, accelerate the loans. These mortgage loans are non-recourse to Host and our partners and a default under these loans does not trigger a default under any of Host's debt.

The terms of this joint venture agreement limit the life of the investment to 2016, with two one-year extensions. During the second quarter, we determined that our investment was impaired based on the reduction of distributable cash flows from the joint venture, which has been caused primarily by a decline in cash flows generated by the properties. We believe this impairment to be other-than-temporary as defined by GAAP because the time period over which the joint venture may be able to improve operations such that our investment would be fully recoverable is constrained by the remaining life of the joint venture. As a result, we recorded a non-cash impairment charge totaling \$34 million during 2009 based on the difference between the estimated fair value of our investment and its carrying value. This impairment is included in equity in earnings (losses) of affiliates in the consolidated statement of operations. See "-Critical Accounting Policies—*Other-than-Temporary Impairment of an Investment*" and Note 3, "Investments in Affiliates," in the accompanying consolidated financial statements.

During 2008, we entered into three foreign currency forward purchase contracts to hedge approximately 50% of the foreign currency exposure resulting from the eventual repatriation of our net investment in the European joint venture. We hedged €60 million (approximately \$88 million) of our investment and the forward purchase will occur between August 2011 and May 2014. During 2009 and 2008, we recorded approximately \$(4) million and \$6 million, respectively related to the change in the fair value of the forward purchase contracts. The current value of the forward contracts of \$2 million is included in accumulated other comprehensive income in the accompanying balance sheet. The derivatives are considered a hedge of the foreign currency exposure of a net investment in a foreign operation, and, in accordance with SFAS 133, are marked-to-market with changes in fair value recorded to accumulated other comprehensive income within the stockholders' equity portion of our balance sheet. For additional detail on the foreign currency forward purchase contracts and our exposure to changes in foreign currency exchange rates, see "Item 7A. Quantitative and Qualitative Disclosures about Market Risk."

On March 25, 2008, we entered into a joint venture, structured as a Singapore Corporation, to explore investment opportunities in various markets throughout Asia, including India, China and Japan, and Australia (the "Asian joint venture"). We own a 25% interest in the Asian joint venture. The initial term of the Asian joint venture is for a period of seven years. Due to the ownership structure of the Asian joint venture, and our partner's rights to cause the dissolution and liquidation of the Asian joint venture at any time, it is not consolidated in our financial statements. Currently, the Asian joint venture does not own any hotels. We are currently the asset manager for two third-party owned hotel properties in Asia in exchange for fees, and we are seeking additional asset management opportunities in Asia.

Tax Sharing Arrangements. Under tax sharing agreements with former affiliated companies (such as Marriott International, HMS Host and Barceló Crestline Corporation), we are obligated to pay certain taxes (federal, state, local and foreign, including any related interest and penalties) relating to periods in which the companies were affiliated with us. For example, a taxing authority could adjust an item deducted by a former affiliate during the period that this former affiliate was owned by us. This adjustment could produce a tax liability that we may be obligated to pay under the tax sharing agreement. Additionally, under the partnership agreement between Host and Host LP, Host LP is obligated to pay certain taxes (federal, state, local and foreign, including any related interest and penalties) incurred by Host, as well as any liabilities the IRS may successfully assert against Host. We do not expect any amounts paid under the tax sharing arrangements to be material.

Tax Indemnification Agreements. For reasons relating to federal and state income tax considerations of the former and current owners of three hotels, we have agreed to restrictions on selling the hotels, or repaying or refinancing the mortgage debt for varying periods depending on the hotel. Two of these agreements will expire in 2010 and the third will expire in 2028.

Guarantees. We have certain guarantees, which consist of commitments we have made to third parties for leases or debt, that are not on our books due to various dispositions, spin-offs and contractual arrangements, but that we have agreed to pay in the event of certain circumstances including default by an unrelated party. We consider the likelihood of any material payments under these guarantees to be remote. The largest guarantees (by dollar amount) are listed below:

- We remain contingently liable for rental payments on certain divested non-lodging properties. These primarily represent certain divested restaurants that were sold subject to our guarantee of the future rental payments. The aggregate amount of these future rental payments is approximately \$20 million as of December 31, 2009.
- In 1997, we owned Leisure Park Venture Limited Partnership, which owns and operates a senior living facility. We no longer have an ownership interest in the partnership, but we remain obligated under a guarantee of interest and principal with regard to \$14.7 million of municipal bonds issued by the New Jersey Economic Development Authority through their maturity in 2027. However, to the extent we are required to make any payments under the guarantee, we have been indemnified by Barceló Crestline Corporation, who, in turn, is indemnified by the current owner of the facility.
- In connection with the sale of two hotels in January 2005, we remain contingently liable for the amounts due under the respective ground leases. The
 future minimum lease payments are approximately \$13 million through the full term of the leases, including renewal options. We believe that any
 liability related to these ground leases is remote, and in each case, we have been indemnified by the purchaser of the hotel.

Information on other guarantees and other off-balance sheet arrangements may be found in Note 17 to our consolidated financial statements.

Contractual Obligations. The table below summarizes our obligations for principal and estimated interest payments on our debt, future minimum lease payments on our operating and capital leases, projected capital expenditures and other long-term liabilities, each as of December 31, 2009 (in millions):

	Payments due by period					
	Total	Less than 1 year	1 to 3 years	3 to 5 years	More than 5 years	
Long-term debt obligations(1)(2)	\$7,570	\$ 1,152	\$ 1,602	\$ 2,295	\$ 2,521	
Capital lease obligations	2	1	1	—	—	
Operating lease obligations(3)	1,483	143	234	101	1,005	
Purchase obligations(4)	126	116	10			
Other long-term liabilities reflected on the balance sheet(5)	14		5		9	
Total	\$9,195	\$ 1,412	\$ 1,852	\$ 2,396	\$ 3,535	

(1) The amounts shown include amortization of principal, debt maturities and estimated interest payments. Interest payments have been included in the long-term debt obligations based on the weighted average interest rate.

(2) The less than one year obligations include \$346 million of our Series M senior notes and the \$124 million mortgage on the Atlanta Marriott Marquis, which were repaid on January 20, 2010, and February 11, 2010, respectively.

(3) Future minimum lease payments have not been reduced by aggregate minimum sublease rentals from restaurants and the HPT subleases of approximately \$7 million and \$198 million, respectively, payable to us under non-cancelable subleases.

(4) Our only purchase obligations consist of commitments for capital expenditures at our hotels. Under our contracts, we have the ability to defer some of these expenditures into later years.
 (5) The amounts shown include deferred management fees and the estimated amount of tax expense. Under terms of our management agreements, we have deferred payment of management fees to our hotel managers for some of our properties that have not achieved the required income thresholds for payment of owner's priority to us. The timing of the payments, if any, is based on future operations, the termination of the management agreement or the sale of the hotel, and, is therefore, not determinable. The estimated amount of tax expense relates to uncertain tax liabilities from prior years.

Critical Accounting Policies

Our consolidated financial statements have been prepared in conformity with GAAP, which requires management to make estimates and assumptions that affect the reported amount of assets and liabilities at the date of our financial statements and the reported amounts of revenues and expenses during the reporting period. While we do not believe the reported amounts would be materially different, application of these policies involves the exercise of judgment and the use of assumptions as to future uncertainties and, as a result, actual results could differ from these estimates. We evaluate our estimates and judgments, including those related to the impairment of long-lived assets, on an ongoing basis. We base our estimates on experience and on various other assumptions that are believed to be reasonable under the circumstances. All of our significant accounting policies are disclosed in the notes to our consolidated financial statements. The following represent certain critical accounting policies that require us to exercise our business judgment or make significant estimates.

Purchase Price Allocations to Hotels. Investments in hotel properties are stated at acquisition cost and allocated to land, property and equipment, identifiable intangible assets and assumed debt and other liabilities at fair value. Any remaining unallocated acquisition costs would be treated as goodwill. Property and equipment are recorded at fair value based on current replacement cost for similar capacity and allocated to buildings, improvements, furniture, fixtures and equipment using appraisals and valuations performed by management and independent third parties. Identifiable intangible assets are typically contracts including ground and retail leases and management and franchise agreements, which are recorded at fair value, although no value is generally allocated to contracts which are at market terms. Above-market and below-market contract values are based on the present value of the difference between contractual amounts to be paid pursuant to the contracts acquired and our estimate of the fair value of contract rates for corresponding contracts measured over the period equal to the remaining non-cancelable term of the contract. Intangible assets are amortized using the straight-line method over the remaining non-cancelable term of the related agreements. In making estimates of fair values for purposes of allocating purchase price, we may utilize a number of sources that may be obtained in connection with the acquisition or financing of a property and other market data, including third-party appraisals and valuations.

Impairment Testing. We analyze our assets for impairment throughout the year when events or circumstances occur that indicate the carrying value may not be recoverable and, as a result, recorded \$97 million of property impairments in the first and second quarters of 2009. We consider a property to be impaired when the sum of future undiscounted cash flows over our remaining estimated holding period is less than the carrying value of the asset. For impaired assets, we record an impairment charge equal to the excess of the property's carrying value over its fair value. To the extent that a property has a substantial remaining estimated useful life and management does not believe that it is more likely than not the property will be disposed of prior to the end of its useful life, it would be unusual for undiscounted cash flows to be insufficient to recover the property's carrying value. In the absence of other factors, we assume that the estimable life is equal to the GAAP depreciable life, because of the continuous property maintenance and improvement capital expenditures required under our management agreements. We adjust our assumptions with respect to the remaining useful life of the property if situations dictate otherwise, such as an expiring ground lease, or it is more likely than not that the asset will be sold prior to its previously expected useful life.

We test for impairment in several situations, including when a property has current or projected loss from operations, when it becomes more likely than not that a hotel will be sold before the end of its previously estimated useful life, or when other events, trends, contingencies or changes in circumstances indicate that a triggering event has occurred and an asset's carrying value may not be recoverable. In the evaluation of the impairment of our assets, we make many assumptions and estimates, including:

- projected cash flows, both from operations and the eventual disposition;
- expected useful life and holding period;
- future required capital expenditures; and
- fair values, including consideration of capitalization rates, discount rates and comparable selling prices.

While we consider all of the above indicators, as a preliminary indicator to determine if the carrying value may not be recovered by undiscounted cash flows, we reviewed the actual year-to-date and the projected cash flows from operations to identify properties with actual or projected annual operating losses or minimal operating profit as of December 31, 2009. The projected cash flows are prepared by our third-party managers and consider items such as booking pace, occupancy, room rate and property-level operating costs. We review the projections and may adjust them as we deem appropriate. As a result of our review, we identified 16 properties that required further consideration of property and market specific conditions or factors to determine if the property was impaired using an undiscounted cash flow analysis. We assumed a 2.5% rate of growth of projected cash flows over the estimated useful life of the individual properties, which growth rate was adjusted lower than the historical growth rate in order to reflect the current economic climate. Management considered a range of RevPAR and operating margin declines compared to the prior year operating results in evaluating the projected cash flows from operations. Based on this test, no properties exhibited an impaired value at December 31, 2009. For purposes of this test, if we had assumed a growth rate of 0%, two of the 16 properties identified above would have required further analysis, including testing the property using a probability weighted undiscounted cash flow analysis. Management believes its assumptions and estimates reflect current market conditions. Management will adjust these measures as appropriate for changes therein in future periods and we could incur additional impairment changes if economic conditions continue to remain weak.

Other-than-Temporary Impairment of an Investment. We review our equity method investments for other-than-temporary impairment based on the occurrence of any triggering events that would indicate that the carrying amount of the investment exceeds its fair value on an other-than-temporary basis. Triggering events can include a decline in distributable cash flows from the investment, a change in the expected useful life or other significant events which would decrease the value of the investment. Our investments primarily consist of joint ventures which own hotel properties; therefore, we will generally have few observable inputs and will determine the fair value based on a discounted cash flow analysis of the investment, as well as considering the impact of other elements (i.e. control premiums, etc.). We use certain inputs, such as available third-party appraisals and forecast net operating income for the hotel properties, to estimate the expected cash flows. If an equity method investment is impaired, a loss is recorded for the difference between the fair value and the carrying value of the investment.

Classification of Assets as "Held for Sale". Our policy for the classification of a hotel as held for sale is intended to ensure that the sale of the asset is probable, will be completed within one year and that actions required to complete the sale are unlikely to change or that the planned sale will be withdrawn. This policy is consistent with our experience with real estate transactions under which the timing and final terms of a sale are frequently not known until purchase agreements are executed, the buyer has a significant deposit at risk and no financing contingencies exist which could prevent the transaction from being completed in a timely manner. Specifically, we will typically classify properties that we are actively marketing as held for sale when all of the following conditions are met:

- our Board of Directors has approved the sale (to the extent the dollar amount of the sale requires Board approval);
- a binding agreement to purchase the property has been signed;
- the buyer has committed a significant amount of non-refundable cash; and
- no significant contingencies exist which could cause the transaction not to be completed in a timely manner.

To the extent a property is classified as held for sale and its fair value less selling costs is lower than the net book value of the property, we will record an impairment loss. See the discussion above concerning the use of estimates and judgments in determining fair values for impairment tests.

Depreciation and Amortization Expense. Depreciation expense is based on the estimated useful life of our assets and amortization expense for leasehold improvements is the shorter of the lease term or the estimated useful life of the related assets. The lives of the assets are based on a number of assumptions including cost and

timing of capital expenditures to maintain and refurbish the assets, as well as specific market and economic conditions. While management believes its estimates are reasonable, a change in the estimated lives could affect depreciation expense and net income (loss) or the gain or loss on the sale of any of our hotels.

Valuation of Deferred Tax Assets. We have approximately \$71 million, net of a valuation allowance of \$37 million, of consolidated deferred tax assets as of December 31, 2009. The objective of financial accounting and reporting standards for income taxes is to recognize the amount of taxes payable or refundable for the current year and deferred tax liabilities and assets for the future tax consequences of events that have been recognized in a company's financial statements or tax returns. We have considered various factors, including future reversals of existing taxable temporary differences, future projected taxable income and tax planning strategies in determining a valuation allowance for our deferred tax assets, and we believe that it is more likely than not that we will be able to realize the \$71 million of deferred tax assets in the future. When a determination is made that all, or a portion, of the deferred tax assets may not be realized, an increase in income tax expense would be recorded in that period.

Valuation of Derivative Contracts. We will occasionally enter into derivative products including interest rate and foreign currency swaps, caps and collars. Derivative instruments are subject to fair value reporting at each reporting date and the increase or decrease in fair value is recorded in net income (loss) or accumulated other comprehensive income, based on the applicable hedge accounting guidance. We estimate the fair value of these instruments through the use of third party valuations, which utilize the market standard methodology of netting the discounted future cash receipts and the discounted expected cash payments. We incorporate credit valuation adjustments to appropriately reflect both our own nonperformance risk and the respective counterparty's nonperformance risk in the fair value measurements. In adjusting the fair value of our derivative contracts for the effect of nonperformance risk, we have considered the impact of netting any applicable credit enhancements, such as collateral postings, thresholds, mutual puts and guarantees. The variable cash flow streams are based on an expectation of future interest and exchange rates derived from observed market interest and exchange rate curves. The values of these instruments will change over time as cash receipts and payments are made and as market conditions change. Any event that impacts the level of actual and expected future interest or exchange rates will impact our valuations. The fair value of our derivatives is likely to fluctuate from year to year based on changing levels of interest and exchange rates and shortening terms to maturity.

Stock Compensation. We recognize costs resulting from our share-based payment transactions in our financial statements over their vesting periods. We classify share-based payment awards granted in exchange for employee services as either equity awards or liability awards. The classification of our restricted stock awards as either an equity award or a liability award is based upon cash settlement options. Equity classified awards are measured based on the fair value on the date of grant. Liability classified awards are remeasured to fair value each reporting period. The value of these restricted stock awards, less estimated forfeitures, is recognized over the period during which an employee is required to provide service in exchange for the award – the requisite service period (usually the vesting period). No compensation cost is recognized for awards for which employees do not render the requisite service. These awards were classified as liability awards due to settlement features that allowed the recipient to have a percentage of the restricted stock awards withheld to meet tax requirements in excess of the minimum required by tax statutes.

During 2009, we implemented a new employee stock plan for our senior management that included the following awards:

Restricted stock awards with vesting based on market conditions. These awards are classified as liability awards due to their cash settlement features. Therefore, they are remeasured to fair value each reporting period. We utilize a simulation, or Monte Carlo model, to determine the fair value of our restricted stock awards with vesting based on market conditions. The utilization of this model requires us to make certain estimates related to the volatility of the share price of our common stock, risk-free interest rates, the risk profile of our common shares compared to our peer group and the amount of our awards expected to be forfeited.

Restricted stock awards with vesting based on performance conditions. These awards are earned based on an employee's achieving a specified performance target, which will be based on the employee's specific management business objectives. Compensation cost will be recognized when the achievement of the performance condition is considered probable of achievement. If a performance condition has more than one outcome that is probable of achievement, recognition of compensation cost will be based on the condition that is the most likely outcome. These awards are also considered liability awards due to the cash-settlement provisions. Therefore, the value of the shares to be issued will be based on the share price on the reporting date.

Stock option awards. The stock option awards are equity awards, as they do not include cash settlement features. Therefore, the value of the award is determined on the grant date using a binomial pricing model and is not adjusted for future changes in the fair value. Vesting for these awards is based on service conditions. The utilization of the binomial model requires us to make certain estimates related to the volatility of the share price of our common stock, risk-free interest rates and the amount of our awards expected to be forfeited.

Other awards. During 2009, we granted restricted stock awards to all of our employees with vesting based on service conditions. These awards are equity classified awards as they do not have an option for excess tax withholding similar to that for awards to senior management.

Consolidation Policies. Judgment is required with respect to the consolidation of partnership and joint venture entities in the evaluation of control, including assessment of the importance of rights and privileges of the partners based on voting rights, as well as financial interests that are not controllable through voting interests. We have investments in entities that own hotel properties and other investments which we record using the equity method of accounting. These entities are considered to be voting interest entities. The debt on these investments is non-recourse to us and the effect of their operations on our results of operations is not material. While we do not believe we are required to consolidate any of our current partnerships or joint ventures presented under the equity method, if we were required to do so, then all of the results of operations and the assets and liabilities would be included in our financial statements.

Application of New Accounting Standards.

Business Combinations. This new accounting pronouncement provides principles on the recognition and measurement of the identifiable assets acquired, the liabilities assumed, any non-controlling interest in the acquiree and goodwill acquired in a business combination. The pronouncement particularly requires the assets acquired, liabilities assumed and non-controlling interests to be measured at the acquisition date fair value, including contingent considerations. Furthermore, the pronouncement prohibits acquisition-related costs, such as due diligence, legal and accounting fees, from being applied in determining the fair value of the acquired assets. We adopted the provisions of this pronouncement on January 1, 2009. We do not believe the adoption of this pronouncement will materially affect the recognition and measurement related to our future business combinations.

Consolidation of Variable Interest Entities. The FASB recently amended its guidance surrounding a company's analysis to determine whether any of its variable interests constitute controlling financial interests in a variable interest entity. This analysis identifies the primary beneficiary of a variable interest entity as the enterprise that has both of the following characteristics:

- The power to direct the activities of a variable interest entity that most significantly impact the entity's economic performance.
- The obligation to absorb losses of the entity that could potentially be significant to the variable interest entity or the right to receive benefits from the entity that could potentially be significant to the variable interest entity.

Additionally, an enterprise is required to assess whether it has an implicit financial responsibility to ensure that a variable interest entity operates as designed when determining whether it has the power to direct the

activities of the variable interest entity that most significantly impact the entity's economic performance. The new guidance also requires ongoing reassessments of whether an enterprise is the primary beneficiary of a variable interest entity. The guidance is effective for the first annual reporting period that begins after November 15, 2009 and, accordingly, we will reevaluate our interests in variable interest entities for the period beginning on January 1, 2010 to determine that the entities are reflected properly in the financial statements as investments or consolidated entities. We do not anticipate that the implementation of this guidance will have any material effect on our financial statements.

Comparable Hotel Operating Statistics

We present certain operating statistics (i.e., RevPAR, average daily rate and average occupancy) and operating results (revenues, expenses and adjusted operating profit) for the periods included in this report on a comparable hotel basis. We define our comparable hotels as properties (i) that are owned or leased by us and the operations of which are included in our consolidated results, whether as continuing operations or discontinued operations for the entirety of the reporting periods being compared and (ii) that have not sustained substantial property damage or business interruption, or undergone large-scale capital projects during the reporting periods being compared.

All of the 111 hotels that we owned on December 31, 2009 have been classified as comparable hotels. The operating results of the eight hotels we disposed of in 2009 and 2008 are not included in comparable hotel results for the periods presented herein. Moreover, because these statistics and operating results are for our hotel properties, they exclude results for our non-hotel properties and other real estate investments.

We evaluate the operating performance of our comparable hotels based on both geographic region and property type. These divisions are generally consistent with groupings recognized in the lodging industry.

Geographic regions consist of the following (only states in which we own hotels are listed):

- Pacific—California, Hawaii, Oregon and Washington;
- Mountain—Arizona and Colorado;
- North Central—Illinois, Indiana, Michigan, Minnesota, Missouri and Ohio;
- South Central—Louisiana, Tennessee and Texas;
- New England—Connecticut, Massachusetts and New Hampshire;
- Mid-Atlantic—Pennsylvania, New Jersey and New York;
- DC Metro—Maryland, Virginia and Washington, D.C.;
- Atlanta—Georgia and North Carolina;
- Florida—Florida; and
- International—Canada, Mexico and Chile.

Property types consist of the following:

- Urban—Hotels located in primary business districts of major cities;
- Suburban—Hotels located in office parks or smaller secondary markets;
- Resort/conference—Hotels located in resort/conference destinations such as Arizona, Florida, Hawaii and Southern California; and
- Airport—Hotels located at or near airports.

Reporting Periods.

For Consolidated Statement of Operations. The results we report are based on results of our hotels reported to us by our hotel managers. Our hotel managers use different reporting periods. Marriott, the manager of a significant percentage of our properties, uses a year ending on the Friday closest to December 31 and reports twelve weeks of operations for the first three quarters and sixteen or seventeen weeks for the fourth quarter of the year for its Marriott-managed hotels. In contrast, other managers of our hotels, such as Hyatt and Starwood, report results on a monthly basis. Host, as a REIT, is required by federal income tax law to report results on a calendar year. As a result, we elected to adopt the reporting periods used by Marriott modified so that our fiscal year always ends on December 31 to comply with REIT rules. Our first three quarters of operations end on the same day as Marriott but our fourth quarter ends on December 31 and our full year results, as reported in our statement of operations, always includes the same number of days as the calendar year.

Two consequences of the reporting cycle we have adopted are: (1) quarterly start dates will usually differ between years, except for the first quarter which always commences on January 1, and (2) our first and fourth quarters of operations and year-to-date operations may not include the same number of days as reflected in prior years. For example, set forth below are the quarterly start and end dates for 2010, 2009 and 2008. Note that the second and third quarters of each year both reflect twelve weeks of operations. In contrast, the first and fourth quarters reflect differing days of operations.

	2010		2009		2008	
	Start-End Dates	No. of Days	Start-End Dates	No. of Days	Start-End Dates	No. of Days
First Quarter	January 1—March 26	85	January 1—March 27	86	January 1—March 21	81
Second Quarter	March 27—June 18	84	March 28—June 19	84	March 22—June 13	84
Third Quarter	June 19—September 10	84	June 20—September 11	84	June 14—September 5	84
Fourth Quarter	September 11—December 31	112	September 12—December 31	111	September 6—December 31	117

While the reporting calendar we adopted is more closely aligned with the reporting calendar used by Marriott, another consequence of our calendar is we are unable to report the month of operations that ends after our fiscal quarter-end until the following quarter because our hotel managers using a monthly reporting period do not make mid-month results available to us. Hence, the month of operation that ends after our fiscal quarter-end is included in our quarterly results of operations in the following quarter for those hotel managers (covering approximately 43% of total revenues of our hotels). As a result, our quarterly results of operations include results from hotel managers reporting results on a monthly basis as follows: first quarter (January, February), second quarter (March to May), third quarter (June to August) and fourth quarter (September to December). While this does not affect full year results, it does affect the reporting of quarterly results.

For Hotel Operating Statistics and Comparable Hotel Results. In contrast to the reporting periods for our consolidated statement of operations, our hotel operating statistics (i.e., RevPAR, average daily rate and average occupancy) and our comparable hotel results are reported based on the reporting cycle used by Marriott for our Marriott-managed hotels. However, for years such as 2008, where Marriott reports its operations based on a 53-week year and a fourth quarter of 17 weeks, for comparable purposes, we exclude the extra week of operations, and we still reflect 52 weeks for the full year and 16 weeks for the fourth quarter. This facilitates year-to-year comparisons, as each reporting period will be comprised of the same number of days of operations as in the prior year. This means, however, that the reporting periods we use for hotel operating statistics and our comparable hotel results will typically differ slightly from the reporting periods used for our statements of operations for the first and fourth quarters and the full year. Set forth below are the quarterly start and end dates that are used for our hotel operating statistics and comparable hotel results reporting on a monthly basis are included in our operating statistics and comparable hotel results consistent with their reporting in our consolidated statement of operations.

⁷⁹

Hotel Result Reporting Periods for Operating Statistics and Comparable Hotel Results—for Marriott Managed Properties

	2010		2009		2008	
	Start-End Dates	No. of Days	Start-End Dates	No. of Days	Start-End Dates	No. of Days
First Quarter	January 2—March 26	84	January 3—March 27	84	December 29—March 21	84
Second Quarter	March 27—June 18	84	March 28—June 19	84	March 22—June 13	84
Third Quarter	June 19—September 10	84	June 20—September 11	84	June 14—September 5	84
Fourth Quarter	September 11—December 31	112	September 12—January 1	112	September 6—December 26	112

Non-GAAP Financial Measures

We use certain "non-GAAP financial measures," which are measures of our historical financial performance that are not calculated and presented in accordance with GAAP, within the meaning of applicable SEC rules. They are as follows: (i) FFO per diluted share, and (ii) Comparable Hotel Operating Results. The following discussion defines these terms and presents why we believe they are useful measures of our performance.

FFO Per Diluted Share. We present FFO per diluted share as a non-GAAP measure of our performance in addition to our earnings per share (calculated in accordance with GAAP). We calculate FFO per diluted share for a given operating period as our FFO (defined as set forth below) for such period divided by the number of fully diluted shares outstanding during such period. NAREIT defines FFO as net income (calculated in accordance with GAAP) excluding gains (or losses) from sales of real estate, the cumulative effect of changes in accounting principles, real estate-related depreciation and amortization and adjustments for unconsolidated partnerships and joint ventures. FFO is presented on a per share basis after making adjustments for the effects of dilutive securities, including the payment of preferred stock dividends, in accordance with NAREIT guidelines.

We believe that FFO per diluted share is a useful supplemental measure of our operating performance and that presentation of FFO per diluted share, when combined with the primary GAAP presentation of earnings per share, provides beneficial information to investors. By excluding the effect of real estate depreciation, amortization and gains and losses from sales of real estate, all of which are based on historical cost accounting and which may be of lesser significance in evaluating current performance, we believe that such a measure can facilitate comparisons of operating performance between periods and between other REITs, even though FFO per diluted share does not represent an amount that accrues directly to holders of our common stock. Historical cost accounting for real estate assets implicitly assumes that the value of real estate assets diminishes predictably over time. As noted by NAREIT in its April 2002 "White Paper on Funds From Operations," since real estate values have historically risen or fallen with market conditions, many industry investors have considered presentation of operating results for real estate companies that use historical cost accounting to be insufficient by themselves. For these reasons, NAREIT adopted the definition of FFO in order to promote an industry-wide measure of REIT operating performance.

We calculate FFO per diluted share, in accordance with standards established by NAREIT, which may not be comparable to measures calculated by other companies who do not use the NAREIT definition of FFO or calculate FFO per diluted share in accordance with NAREIT guidance. In addition, although FFO per diluted share is a useful measure when comparing our results to other REITs, it may not be helpful to investors when comparing us to non-REITs. This information should not be considered as an alternative to net income, operating profit, cash from operations, or any other operating performance measure prescribed by GAAP. Cash expenditures for various long-term assets (such as renewal and replacement capital expenditures) and other items have been and will be incurred and are not reflected in the FFO per diluted share presentations. Management compensates for these limitations by separately considering the impact of these excluded items to the extent they are material to operating decisions or assessments of our operating performance. Our consolidated statements of operations and cash flows include depreciation, capital expenditures and other excluded items, all of which should be considered when evaluating our performance, as well as the usefulness of our non-GAAP financial

measures. FFO per diluted share should not be considered as a measure of our liquidity or indicative of funds available to fund our cash needs, including our ability to make cash distributions. In addition, FFO per diluted share does not measure, and should not be used as a measure of, amounts that accrue directly to our stockholders' benefit.

The following tables provide a reconciliation of net income available to common shareholders per share to FFO per diluted share (in millions, except per share amounts):

Reconciliation of Net Income Available to Common Stockholders to Funds From Operations per Diluted Share

	Year e Decemb	
	2009	2008
Net income (loss)	\$ (258)	\$ 414
Less: Net (income) loss attributable to non-controlling interests	6	(19)
Dividends on preferred stock	(9)	(9)
Net income (loss) available to common stockholders	(261)	386
Adjustments:		
Gains on dispositions, net of taxes	(31)	(23)
Amortization of deferred gains and other property transactions, net of taxes	(4)	(4)
Depreciation and amortization(a)	604	578
Partnership adjustments	4	27
FFO of non-controlling interests of Host LP	(7)	(37)
Adjustments for dilutive securities(b):		
Assuming conversion of 2004 Exchangeable Senior Debentures	—	26
Assuming deduction of gain recognized for the repurchase of 2004 Exchangeable Debentures(c)	(2)	(8)
Diluted FFO(d)(e)	\$ 303	\$ 945
Diluted weighted average shares outstanding(d)(e)	589.0	552.8
Diluted FFO per share(d)(e)	\$.51	\$ 1.71

(a) In accordance with the guidance on FFO per diluted share provided by the National Association of Real Estate Investment Trusts, we do not adjust net income for the non-cash impairment charges when determining our FFO per diluted share.

(b) FFO per diluted share in accordance with NAREIT is adjusted for the effects of dilutive securities. Dilutive securities may include shares granted under comprehensive stock plans, preferred OP Units held by non-controlling partners, exchangeable debt securities and other non-controlling interests that have the option to convert their limited partnership interest to common OP Units. No effect is shown for securities if they are anti-dilutive.

buring the first quarter of 2009 and fourth quarter of 2008, we repurchased \$75 million and \$100 million face amount, respectively, of the 2004 Debentures with a carrying value of \$72 million and \$96 million face amount, respectively, of the 2004 Debentures with a carrying value of \$72 million and \$96 million face amount, respectively, of the 2004 Debentures with a carrying value of \$72 million and and \$96 million face amount, respectively, of the 2004 Debentures with a carrying value of \$72 million and and \$14 million gain on repurchase in 2009 and 2008, respectively, net of interest expense on the repurchased debentures.

d) FFO per diluted share and earnings per diluted share were significantly affected by certain transactions, the effects of which are shown in the table below (in millions, except per share amounts):

		Year ended I	December 31	
	20	09	20	08
	Net Income (Loss)	FFO	Net Income (Loss)	FFO
Gain on dispositions, net of taxes	\$ 31	\$	\$ 23	\$ —
Loss on litigation(1)	(41)	(41)		
Non-cash impairment charges	(131)	(131)	_	_
Gain (loss) on debt extinguishments and the CMBS defeasance(2)	7	7	_	_
(Gain) loss attributable to non-controlling interests(3)	3	3	(1)	
Total	\$ (131)	\$ (162)	\$ 22	\$ —
Diluted shares	587.2	589.7	527.4	552.8
Per diluted share	<u>\$ (.23)</u>	\$ (.28)	\$.04	\$ —

(1) Includes the accrual of a potential litigation loss in the fourth quarter of 2009.

(2) Includes gains/losses associated with the repurchase of our 2007 Debentures and the repayment of the term loan. Additionally, as prescribed by the sharing agreement with the successor borrower in connection with the 2007 defeasance of a \$514 million collateralized mortgage-backed securities, we received \$7 million and recorded the gain as a reduction of interest expense in the second quarter 2009. The loan had an initial maturity date of September 15, 2009, and was prepayable beginning on May 1, 2009. We had been legally released from all obligations under the loan upon the defeasance in 2007.

(3) Represents the portion of the significant items attributable to non-controlling partners of Host LP.

(e) FFO per diluted share and loss per diluted share include a \$12 million tax benefit, or \$.02 per common share, related to the reversal of an excess deferred tax liability that was established in prior periods associated with our investment in CBM JV, which was sold on September 11, 2009.

Comparable Hotel Operating Results. We present certain operating results for our hotels, such as hotel revenues, expenses, and adjusted operating profit, on a comparable hotel, or "same store" basis as supplemental information for investors. We present these comparable hotel operating results by eliminating corporate-level costs and expenses related to our capital structure, as well as depreciation and amortization. We eliminate corporate-level costs and expenses to arrive at property-level results because we believe property-level results provide investors with more specific insight into the ongoing operating performance of our hotels. We eliminate depreciation and amortization, because even though depreciation and amortization are property-level expenses, these non-cash expenses, which are based on historical cost accounting for real estate assets, implicitly assume that the value of real estate assets diminishes predictably over time. As noted earlier, because real estate values historically have risen or fallen with market conditions, many industry investors have considered presentation of operating results for real estate companies that use historical cost accounting to be insufficient by themselves.

As a result of the elimination of corporate-level costs and expenses and depreciation and amortization, the comparable hotel operating results we present do not represent our total revenues, expenses or operating profit and these comparable hotel operating results should not be used to evaluate our performance as a whole. Management compensates for these limitations by separately considering the impact of these excluded items to the extent they are material to operating decisions or assessments of our operating performance. Our consolidated statements of operations include such amounts, all of which should be considered by investors when evaluating our performance.

We present these hotel operating results on a comparable hotel basis because we believe that doing so provides investors and management with useful information for evaluating the period-to-period performance of our hotels and facilitates comparisons with other hotel REITs and hotel owners. In particular, these measures assist management and investors in distinguishing whether increases or decreases in revenues and/or expenses are due to growth or decline of operations at comparable hotels (which represent the vast majority of our portfolio) or from other factors, such as the effect of acquisitions or dispositions. While management believes

that presentation of comparable hotel results is a "same store" supplemental measure that provides useful information in evaluating our ongoing performance, this measure is not used to allocate resources or assess the operating performance of these hotels, as these decisions are based on data for individual hotels and are not based on comparable portfolio hotel results. For these reasons, we believe that comparable hotel operating results, when combined with the presentation of GAAP operating profit, revenues and expenses, provide useful information to investors and management.

The following table presents certain operating results and statistics for our comparable hotels for the periods presented herein:

Comparable Hotel Results (in millions, except hotel statistics)

	Year en Decembe	
	2009	2008
Number of hotels	111	111
Number of rooms	61,168	61,168
Percent change in Comparable Hotel RevPAR	(19.9)%	
Comparable hotel sales		
Room	\$ 2,533	\$ 3,166
Food and beverage	1,266	1,591
Other	321	362
Comparable hotel sales(a)	4,120	5,119
Comparable hotel expenses		
Room	694	779
Food and beverage	957	1,164
Other	160	189
Management fees, ground rent and other costs	1,438	1,639
Comparable hotel expenses(b)	3,249	3,771
Comparable hotel adjusted operating profit	871	1,348
Non-comparable hotel results, net(c)	3	(1)
Office buildings and select service properties, net(d)	1	7
Comparable hotels classified as held-for-sale, net	1	—
Depreciation and amortization	(662)	(557)
Corporate and other expenses	(116)	(58)
Operating profit	\$ 98	\$ 739

(a) The reconciliation of total revenues per the consolidated statements of operations to the comparable hotel sales is as follows:

	Year e Decem	
	2009	2008
Revenues per the consolidated statements of operations	\$4,158	\$5,139
Hotel sales for comparable hotels classified as held-for-sale	11	12
Business interruption revenues for comparable hotels		7
Hotel sales for the property for which we record rental income, net	42	51
Rental income for office buildings and select service hotels	(84)	(91)
Adjustment for hotel sales for comparable hotels to reflect Marriott's fiscal year for Marriott-managed hotels	(7)	1
Comparable hotel sales	\$4,120	\$5,119

(b) The reconciliation of operating costs per the consolidated statements of operations to the comparable hotel expenses is as follows:

	Year e Deceml	
	2009	2008
Operating costs and expenses per the consolidated statements of operations	\$4,060	\$4,400
Hotel expenses for comparable hotels classified as held-for-sale	12	12
Hotel expenses for the property for which we record rental income	42	51
Rent expense for office buildings and select service hotels	(83)	(84)
Adjustment for hotel expenses for comparable hotels to reflect Marriott's fiscal year for Marriott-managed hotels	(4)	
Depreciation and amortization	(662)	(557)
Corporate and other expenses	(116)	(58)
Gain on insurance settlement	_	7
Comparable hotel expenses	\$3,249	\$3,771
• •		

Non-comparable hotel results, net, includes the following items: (i) the results of operations of our non-comparable hotels whose operations are included in our consolidated statements of operations as continuing operations and (ii) the difference between the number of days of operations reflected in the comparable hotel results and the number of days of operations reflected in the consolidated statements of operations. Represents rental income less rental expense for select service properties and office buildings. (c)

(d)

Item 7A. Quantitative and Qualitative Disclosures about Market Risk

Interest Rate Sensitivity

Our future income, cash flows and fair values relevant to financial instruments are dependent upon prevalent market interest rates. Market risk refers to the risk of loss from adverse changes in market prices and interest rates. Currently, we have no derivative financial instruments held for trading purposes. We use derivative financial instruments to manage, or hedge, interest rate risks.

Currently, our interest payments on 88% of our debt are fixed in nature (this percentage does not include \$300 million of mortgage debt for which we have swapped fixed interest payments for floating interest payments), which largely mitigates the effect of changes in interest rates on our cash interest payments. Valuations for mortgage debt and the credit facility are determined based on the expected future payments, discounted at risk-adjusted rates. Senior notes and the exchangeable senior debentures are valued based on quoted market prices. If market rates of interest on our variable rate debt increase or decrease by 100 basis points, interest expense would increase or decrease, respectively, our future earnings and cash flows by approximately \$7 million in 2010.

The table below presents scheduled maturities and related weighted average interest rates by expected maturity dates.

	Expected Maturity Date							
	2010	2011	2012	<u>2013</u> (\$ in mi	2014	Thereafter	Total	Fair Value
Liabilities				(3 11 111	mons)			
Debt:								
Fixed rate(1)(2)	\$ 767	\$ 95	\$ 518	\$ 715	\$ 952	\$ 2,371	\$5,418	\$ 5,567
Average interest rate	6.88%	6.92%	6.96%	6.97%	7.12%	7.47%		
Variable rate								
Variable rate	\$2	\$ 303	\$3	\$ 111	\$ —	\$ —	\$ 419	\$ 423
Average interest rate(3)	4.79%	5.37%	7.50%	7.50%	— %	— %		
Total debt							\$5,837	\$ 5,990
Interest rate derivative								
Interest rate swaps								
Fixed to variable	\$ —	\$ —	\$ —	\$ —	\$ 300	\$ —	\$ 300	\$ 269
Average pay rate(3)	3.27%	3.27%	3.27%	3.27%	3.27%	— %		
Average receive rate	5.531%	5.531%	5.531%	5.531%	5.531%	— %		

(1) The 2010 maturities include \$346 million of our Series M senior notes and the \$124 million mortgage on the Atlanta Marriott Marquis, which were repaid on January 20, 2010, and February 11, 2010,

respectively. After these repayments, 2010 debt maturities total \$334 million.

(2) The amounts are net of unamortized discounts and premiums.
 (3) The interest rate for our floating rate payments is based on the rate in effect as of December 31, 2009. No adjustments are made for forecasted changes in the rate.

Fair Value Interest Rate Hedges. During 2009, we entered into three interest rate swap agreements for a notional amount totaling \$300 million related to The Ritz-Carlton, Naples and Newport Beach Marriott Hotel & Spa mortgage loan in the amount of \$300 million. We entered into the derivative instruments to hedge changes in the fair value of the fixed-rate mortgage that occur as a result of changes in the 3-month LIBOR rate. As a result, we will pay a floating interest rate equal to the 3-month LIBOR, plus a spread which ranges from 2.7% to 3.2%, as opposed to the fixed rate of 5.531%, on the notional amount of \$300 million through March 1, 2014. We have designated these derivatives as fair value hedges. The derivatives are valued based on the prevailing market yield

curve on the date of measurement. We also evaluate counterparty credit risk in the calculation of the fair value of the swaps. As of December 31, 2009, we recorded a liability of \$1 million related to the fair value of the swaps. At the same time, we record the change in the fair value of the underlying debt due to change in the 3-month LIBOR rate as a reduction to the carrying amount of the debt, or \$.7 million, at December 31, 2009. The difference between the change in the fair value of the swap and the change in the fair value in the underlying debt is considered the ineffective portion of the hedging relationship. We recognized a loss of \$.3 million related to the ineffective portion of the hedging relationship in 2009. Changes in the fair value of these instruments are recognized as gains/losses on derivatives.

Interest Rate Cap Derivative. In connection with the mortgage debt secured by the JW Marriott, Washington, D.C., we entered into an interest rate cap agreement which caps the LIBOR rate at 3% through the life of the loan. At December 31, 2009, the variable interest rate on the loan was 7.5% and the fair value of the cap was \$1.8 million. We also evaluate counterparty credit risk in the calculation of the fair value of the cap. We recognized a gain of \$.3 million based on the changes in the fair value of the derivative during the year. Changes in the fair value of these instruments are recognized as gains/losses on derivatives.

Exchange Rate Sensitivity

As we have non-U.S. operations (specifically, the ownership of hotels in Canada, Mexico and Chile and an investment in our European joint venture), currency exchange risk arises as a normal part of our business. To manage the currency exchange risk applicable to ownership in non-U.S. hotels, where possible, we may enter into forward or option contracts. The foreign currency exchange agreements that we have entered into were strictly to hedge foreign currency risk and not for trading purposes.

During 2008, we entered into three foreign currency forward purchase contracts totaling 60 million (approximately \$88 million) to hedge a portion of the foreign currency exposure resulting from the eventual repatriation of our net investment in the European joint venture. Pursuant to these transactions, we will sell the Euro amount, and receive the U.S. Dollar amount on the forward purchase date. These derivatives are considered a hedge of the foreign currency exposure of a net investment in a foreign operation and are marked-to-market with changes in fair value and recorded to accumulated other comprehensive income within the equity portion of our balance sheet. We also evaluate counterparty credit risk in the calculation of the fair value of the swaps. The following table summarizes our three foreign currency purchase contracts (in millions):

	Tran	saction	Tran	saction	Forward	А	Value s of nber 31,	Chan Fair V	
Transaction Date		t in Euros		in Dollars	Purchase Date		009	2009	2008
February 2008	€	30	\$	43	August 2011	\$	(.1)	\$(1.8)	\$1.7
February 2008		15		22	February 2013		.7	(1.2)	1.9
May 2008		15		23	May 2014		1.1	(1.4)	2.5
Total	€	60	\$	88		\$	1.7	\$(4.4)	\$6.1

Item 8. Financial Statements and Supplementary Data

The following financial information is included on the pages indicated:

Host Hotels & Resorts, Inc.

	Page
Reports of Independent Registered Public Accounting Firm	88
Consolidated Balance Sheets as of December 31, 2009 and 2008	90
Consolidated Statements of Operations for the Years Ended December 31, 2009, 2008 and 2007	91
Consolidated Statements of Equity and Comprehensive Income (Loss) for the Years Ended December 31, 2009, 2008 and 2007	92
Consolidated Statements of Cash Flows for the Years Ended December 31, 2009, 2008 and 2007	94
Notes to Financial Statements	96

Report of Independent Registered Public Accounting Firm

The Board of Directors and Stockholders Host Hotels & Resorts, Inc.:

We have audited Host Hotels & Resorts, Inc.'s internal control over financial reporting as of December 31, 2009, based on criteria established in *Internal Control—Integrated Framework* issued by the Committee of Sponsoring Organizations of the Treadway Commission (COSO). Host Hotels & Resorts, Inc.'s management is responsible for maintaining effective internal control over financial reporting and for its assessment of the effectiveness of internal control over financial reporting, included in Item 9a *Controls and Procedures - Internal Control over Financial Reporting* of Form 10-K. Our responsibility is to express an opinion on the Company's internal control over financial reporting based on our audit.

We conducted our audit in accordance with the standards of the Public Company Accounting Oversight Board (United States). Those standards require that we plan and perform the audit to obtain reasonable assurance about whether effective internal control over financial reporting was maintained in all material respects. Our audit included obtaining an understanding of internal control over financial reporting, assessing the risk that a material weakness exists, and testing and evaluating the design and operating effectiveness of internal control based on the assessed risk. Our audit also included performing such other procedures as we considered necessary in the circumstances. We believe that our audit provides a reasonable basis for our opinion.

A company's internal control over financial reporting is a process designed to provide reasonable assurance regarding the reliability of financial reporting and the preparation of financial statements for external purposes in accordance with generally accepted accounting principles. A company's internal control over financial reporting includes those policies and procedures that (1) pertain to the maintenance of records that, in reasonable detail, accurately and fairly reflect the transactions and dispositions of the assets of the company; (2) provide reasonable assurance that transactions are recorded as necessary to permit preparation of financial statements in accordance with generally accepted accounting principles, and that receipts and expenditures of the company are being made only in accordance with authorizations of management and directors of the company; and (3) provide reasonable assurance regarding prevention or timely detection of unauthorized acquisition, use, or disposition of the company's assets that could have a material effect on the financial statements.

Because of its inherent limitations, internal control over financial reporting may not prevent or detect misstatements. Also, projections of any evaluation of effectiveness to future periods are subject to the risk that controls may become inadequate because of changes in conditions, or that the degree of compliance with the policies or procedures may deteriorate.

In our opinion, Host Hotels & Resorts, Inc. maintained, in all material respects, effective internal control over financial reporting as of December 31, 2009, based on criteria established in *Internal Control - Integrated Framework* issued by the Committee of Sponsoring Organizations of the Treadway Commission.

We also have audited, in accordance with the standards of the Public Company Accounting Oversight Board (United States), the consolidated balance sheets of Host Hotels & Resorts, Inc. and subsidiaries as of December 31, 2009 and 2008, and the related consolidated statements of operations, equity and comprehensive income (loss), and cash flows for each of the years in the three-year period ended December 31, 2009, and our report dated February 26, 2010 expressed an unqualified opinion on those consolidated financial statements.

/s/ KPMG LLP

McLean, Virginia February 26, 2010

Report of Independent Registered Public Accounting Firm

The Board of Directors and Stockholders Host Hotels & Resorts, Inc.:

We have audited the accompanying consolidated balance sheets of Host Hotels & Resorts, Inc. and subsidiaries as of December 31, 2009 and 2008, and the related consolidated statements of operations, equity and comprehensive income (loss), and cash flows for each of the years in the three-year period ended December 31, 2009. In connection with our audits of the consolidated financial statements, we also have audited the financial statement schedule III as listed in the index as item 15(a)(ii). These consolidated financial statements and financial statement schedule are the responsibility of the Company's management. Our responsibility is to express an opinion on these consolidated financial statements and financial statement schedule based on our audits.

We conducted our audits in accordance with the standards of the Public Company Accounting Oversight Board (United States). Those standards require that we plan and perform the audit to obtain reasonable assurance about whether the financial statements are free of material misstatement. An audit includes examining, on a test basis, evidence supporting the amounts and disclosures in the financial statements. An audit also includes assessing the accounting principles used and significant estimates made by management, as well as evaluating the overall financial statement presentation. We believe that our audits provide a reasonable basis for our opinion.

In our opinion, the consolidated financial statements referred to above present fairly, in all material respects, the financial position of Host Hotels & Resorts, Inc. and subsidiaries as of December 31, 2009 and 2008, and the results of their operations and their cash flows for each of the years in the three-year period ended December 31, 2009, in conformity with U.S. generally accepted accounting principles. Also in our opinion, the related financial statement schedule, when considered in relation to the basic consolidated financial statements taken as a whole, presents fairly, in all material respects, the information set forth therein.

We also have audited, in accordance with the standards of the Public Company Accounting Oversight Board (United States), Host Hotels & Resorts, Inc.'s internal control over financial reporting as of December 31, 2009, based on criteria established in *Internal Control—Integrated Framework* issued by the Committee of Sponsoring Organizations of the Treadway Commission (COSO), and our report dated February 26, 2010 expressed an unqualified opinion on the effectiveness of the Company's internal control over financial reporting.

/s/ KPMG LLP

McLean, Virginia February 26, 2010

HOST HOTELS & RESORTS, INC. AND SUBSIDIARIES CONSOLIDATED BALANCE SHEETS December 31, 2009 and 2008 (in millions, except per share amounts)

	2009	2008
ASSETS		
Property and equipment, net	\$10,231	\$10,739
Assets held for sale	8	—
Due from managers	29	65
Investments in affiliates	153	229
Deferred financing costs, net	49	46
Furniture, fixtures and equipment replacement fund	124	119
Other	266	200
Restricted cash	53	44
Cash and cash equivalents	1,642	508
Total assets	\$12,555	\$11,950
LIABILITIES AND EQUITY		
Debt		
Senior notes, including \$1,123 million and \$916 million, respectively, net of discount, of Exchangeable Senior Debentures	\$ 4,534	\$ 3,943
Mortgage debt	1,217	1,436
Credit facility		410
Other	86	87
Total debt	5,837	5,876
Accounts payable and accrued expenses	174	119
Other	194	183
Total liabilities	6,205	6,178
Non-controlling interests—Host Hotels & Resorts, L.P.	139	158
Host Hotels & Resorts, Inc. stockholders' equity		
Cumulative redeemable preferred stock (liquidation preference \$100 million), 50 million shares authorized; 4.0 million shares		
issued and outstanding	97	97
Common stock, par value \$.01, 1,050 million shares and 750 million shares authorized, respectively; 646.3 million shares and		
525.3 million shares issued and outstanding, respectively	6	5
Additional paid-in capital	6,875	5,868
Accumulated other comprehensive income	12	5
Deficit	(801)	(385)
Total equity of Host Hotels & Resorts, Inc. stockholders	6,189	5,590
Non-controlling interests—other consolidated partnerships	22	24
Total equity	6,211	5,614
Total liabilities, non-controlling interests and equity	\$12,555	\$11,950

See Notes to Consolidated Financial Statements.

HOST HOTELS & RESORTS, INC. AND SUBSIDIARIES CONSOLIDATED STATEMENTS OF OPERATIONS Years Ended December 31, 2009, 2008 and 2007 (in millions, except per common share amounts)

INCOME (LOSS) FROM CONTINUING OPERATIONS(248)380532Income (loss) from discontinued operations.(10)34202NET INCOME (LOSS)(258)414734Less: Net (income) loss attributable to non-controlling interests6(19)(31)		2009	2008	2007
Food and beverage 1,243 1,556 1,593 Other 311 348 351 Total horel sales 4,051 5,020 5,129 Rental income 107 119 120 Total at revenues 4,158 5,139 5,249 EXPENSES 686 766 759 Rooms 686 766 759 Food and beverage 940 1,139 1,157 Other departmental and support expenses 1109 1,259 1,243 Management fees 662 557 499 Corporate and other expenses 116 58 69 Gain on insurance settlement — (7) 20 37 Total a operating costs and expenses 116 58 69 69 OPERATING PROFIT 98 739 925 11 1406 4,400 4,324 OPERATING PROFIT 98 739 6375 (444) Net gains on property transactions and derivatives 5 1 — Equity in eamings (losses) of affiliates (32)				
Other 311 348 351 Total hotel sales 4051 5,020 5,129 Rental income 107 119 120 Total revenues 4,158 5,139 5,249 EXPENSES 4,158 5,139 5,249 Rooms 686 766 759 Food and beverage 940 1,139 1,157 Other departmental and support expenses 1,109 1,259 1,243 Management fees 160 242 263 Other opperty-level expenses 387 386 385 Depreciation and amortization 662 557 499 Corporate and other expenses 116 58 69 Gain on insurance settlement				
Total hotel sales 4051 5,020 5,129 Rental income 107 119 120 Total revenues 4,158 5,139 5,249 EXPENSES 4,158 5,139 5,249 Rooms 686 766 759 Pood and beverage 940 1,139 1,157 Other departmental and support expenses 160 242 263 Other property-level expenses 160 242 263 Obter property-level expenses 166 242 263 Operciation and amortization 662 557 499 Corporate and other expenses 116 58 69 Gain on insurance settlement (7) (51) Total operating costs and expenses 4060 4,400 4,324 OPERATING PROFIT 98 739 925 Interest expense (37) (51) 10 11 NK dais on property transactions and derivatives 5 1 Equity in ea				
Rental income 107 119 120 Total revenues 4,158 5,139 5,249 EXPENSES 686 766 759 Food and beverage 940 1,139 1,157 Other departmental and support expenses 1,109 1,259 1,243 Management fees 160 242 263 Other property-level expenses 387 386 385 Depreciation and amortization 662 557 499 Corporate and other expenses 116 58 69 Gain on insurance settlement (7) (51) Total operating costs and expenses 373 925 1 Interest income 7 20 37 Interest income 7 20 377 553 Interest income (287) 377 535 Benedit (provision) for income taxes 39 3 (3) INCOME (LOSS) FROM CONTINUING OPERATIONS (289) 310 (30) INCOME (LOSS) FROM				
Total revenues 4,158 5,139 5,249 EXPENSES				
EXPENSES 686 766 759 Rooms 686 766 759 Food and beverage 940 1,139 1,259 1,243 Management fees 160 242 263 Other departmental and support expenses 367 386 385 Depreciation and amortization 662 557 499 Corporating costs and expenses 4060 4400 4324 OPERATING PROFIT 98 739 925 Interest income 7 20 37 Interest spense (379) (375) (444) Net gains on property transactions and derivatives 5 1 - Equity in earning (losses) of affiliates (32) (10) 11 INCOME (LOSS) BEFORE INCOME TAXES (287) 377 535 Benefit (provision) for income taxes 39 3 (30) 532 INCOME (LOSS) FROM CONTINUING OPERATIONS (248) 380 532 Income (loss) from discontinued operations. (10) 34<	Rental income	107	119	
Rooms 686 766 759 Food and beverage 940 1,139 1,157 Other departmental and support expenses 160 242 263 Other property-level expenses 387 386 385 Depreciation and amorization 662 557 499 Corporate and other expenses 116 58 69 Gain on insurance settlement — (7) (51) Total operating costs and expenses 4060 4,400 4,324 OPER-CATING PROFIT 98 739 925 Interest income 7 20 37 Interest expense (379) (375) (444) Net gains on property transactions 14 2 66 Gain on foreign currency transactions (28) 330 532 Income (loss) FROM CONTINUING OPERATIONS (248) 380 532 Income (loss) from discontinued operations. (10) 34 202 NET INCOME (LOSS) FROM CONTINUING OPERATIONS (248) 380	Total revenues	4,158	5,139	5,249
Food and beverage 940 1,139 1,157 Other departmental and support expenses 1,60 1,229 1,243 Management fees 387 386 385 Observed expenses 387 386 385 Depreciation and amortization 662 557 499 Corporate and other expenses 116 58 69 Gain on insurance settlement — (7) (51) Total operating costs and expenses 4,060 4,400 4,324 OPERATING PROFIT 98 739 925 Interest income 7 20 37 Interest expense (379) (375) (444) Net gains on property transactions and derivatives 5 1 — Equity in earnings (losses) of affiliates (32) (10) 11 INCOME (LOSS) BEFORE INCOME TAXES (287) 377 535 Benefit (provision) for income taxes (280) 380 532 Income (loss) form discontinued operations. (10) .34 202 NET INCOME (LOSS) FROM CONTINUING OPERATIONS (248)	EXPENSES			
Other departmental and support expenses 1,109 1,259 1,243 Management fees 160 242 263 Other property-level expenses 387 386 385 Depreciation and amortization 662 557 499 Corporate and other expenses 116 58 69 Gain on insurance settlement - (7) (51) Total operating costs and expenses 4,060 4,400 4,324 OPERATING PROFIT 98 739 925 Interest income 7 20 377 Interest income 7 20 377 Interest income 14 2 6 Gain on foreign currency transactions and derivatives 5 1 - Equity in earnings (losses) of affiliates (32) (10) 11 INCOME (LOSS) BEFORE INCOME TAXES (287) 377 535 Benefit (provision) for income taxes 39 3 (3) INCOME (LOSS) FROM CONTINUING OPERATIONS (248) 380 532<		686	766	759
Management fees 160 242 263 Other property-level expenses 387 386 385 Depreciation and amortization 662 557 499 Corporate and other expenses 116 58 69 Gain on insurance settlement — (7) (51) Total operating costs and expenses 4,060 4,400 4,324 OPERATING PROFIT 98 739 925 Interest income 7 20 37 Interest spense (379) (375) (444) Net gains on property transactions and derivatives 5 1 — Equity in earnings (losses) of affiliates (32) (10) 11 INCOME (LOSS) BEFORE INCOME TAXES (287) 377 535 Benefit (provision) for income taxes (39) 3 (3) INCOME (LOSS) BEFORE INCOME TAXES (210) 14 724 Income (loss) form discontinued operations. (10) 34 202 NET INCOME (LOSS) FROM CONTINUING OPERATIONS (258)	Food and beverage	940	1,139	1,157
Other property-level expenses 387 386 385 Depreciation and amortization 662 557 499 Octoporate and other expenses 116 58 69 Gain on insurance settlement — (7) (51) Total operating costs and expenses 4,060 4,400 4,324 OPERATING PROFIT 98 739 925 Interest income 7 20 37 Interest income 7 20 37 Interest income (379) (375) (444) Net gains on property transactions and derivatives 5 1 — Equity in earnings (losses) of affiliates (32) (10) 11 INCOME (LOSS) BEFORE INCOME TAXES (287) 377 535 Benefit (provision) for income taxes (39 3 (32) INCOME (LOSS) BEFORE INCOME TAXES (10) 34 202 INCOME (LOSS) FROM CONTINUING OPERATIONS (248) 380 532 Income (loss) from discontinued operations. (10) 34		1,109	1,259	1,243
Depreciation and amortization 662 557 499 Corporate and other expenses 116 58 69 Gain on insurance settlement — (7) (51) Total operating costs and expenses 4,060 4,400 4,324 OPERATING PROFIT 98 739 925 Interest income 7 20 37 Interest expense (379) (375) (444) Net gains on property transactions and derivatives 5 1 — Equity in earning (tosses) of affiliates (32) (10) 11 INCOME (LOSS) BEFORE INCOME TAXES (287) 377 535 Benefit (provision) for income taxes (288) 380 532 Income (LOSS) FROM CONTINUING OPERATIONS (248) 380 538 Income (LOSS) FROM CONTINUING OPERATIONS (258) 414 734 Less: Net (income) loss attributable to non-controlling interests 6 (19) (31) NET INCOME (LOSS) ATTRIBUTABLE TO HOST HOTELS & RESORTS, INC. (252) 395 703				
Corporate and other expenses 116 58 69 Gain on insurance settlement — (7) (51) Total operating costs and expenses 4,060 4,400 4,224 OPERATING PROFIT 98 739 925 Interest income 7 20 37 Interest expense (379) (375) (444) Net gains on property transactions 14 2 6 Gain on foreign currency transactions and derivatives 5 1 — Equity in earnings (losses) of affiliates (32) (10) 11 INCOME (LOSS) BEFORE INCOME TAXES (287) 377 535 Benefit (provision) for income taxes 39 3 (3) INCOME (LOSS) BEFORE INCOME TAXES (248) 380 5322 Income (loss) from discontinued operations. (10) 34 202 INCOME (LOSS) FROM CONTINUING OPERATIONS (248) 380 532 Income loss attributable to non-controlling interests (6) (19) (31) NET INCOME (LOSS) AT				
Gain on insurance settlement — (7) (51) Total operating costs and expenses 4060 4400 4324 OPERATING PROFIT 98 739 925 Interest income 7 20 37 Interest expense (379) (375) (444) Net gains on property transactions 14 2 6 Gain on foreign currency transactions and derivatives 5 1 — Equity in earnings (losses) of affiliates (32) (10) 11 INCOME (LOSS) BEFORE INCOME TAXES (287) 377 535 Benefit (provision) for income taxes 39 3 (3) INCOME (LOSS) FROM CONTINUING OPERATIONS (248) 380 532 Income (loss) from discontinued operations. (10) 34 202 NET INCOME (LOSS) ATTRIBUTABLE TO HOST HOTELS & RESORTS, INC. (258) 414 734 Less: Net (income) loss attributable to non-controlling interests 6 (19) (31) NET INCOME (LOSS) ATTRIBUTABLE TO HOST HOTELS & RESORTS, INC. (250) 396 694 BASIC EARNINGS (LOSS) PER COMMON SHARE:				
Total operating costs and expenses 4.060 4.400 4.324 OPERATING PROFIT 98 739 925 Interest income 7 20 37 Interest expense (379) (375) (444) Net gains on property transactions 14 2 6 Gain on foreign currency transactions and derivatives 5 1 - Equity in earnings (losses) of affiliates (32) (10) 11 INCOME (LOSS) BERORE INCOME TAXES (287) 377 535 Benefit (provision) for income taxes 39 3 (3) INCOME (LOSS) FROM CONTINUING OPERATIONS (248) 380 532 Income (loss) from discontinued operations. (10) 34 202 NET INCOME (LOSS) ATTRIBUTABLE TO HOST HOTELS & RESORTS, INC. (258) 414 734 Less: Net (income) loss attributable to non-controlling interests 6 (19) (3) NET INCOME (LOSS) ATTRIBUTABLE TO HOST HOTELS & RESORTS, INC. (252) 395 703 Less: Net (income) loss attributable to NOMON STOCKHOLDERS <t< td=""><td>· ·</td><td>116</td><td></td><td></td></t<>	· ·	116		
OPERATING PROFIT 98 739 925 Interest income 7 20 37 Interest expense (379) (375) (444) Net gains on property transactions 14 2 6 Gain on foreign currency transactions and derivatives 5 1 - Equity in earnings (losses) of affiliates (32) (10) 11 INCOME (LOSS) BEFORE INCOME TAXES (287) 377 535 Benefit (provision) for income taxes 39 3 (3) INCOME (LOSS) FROM CONTINUING OPERATIONS (248) 380 532 Income (LOSS) From discontinued operations. (10) 34 202 NET INCOME (LOSS) ATTRIBUTABLE TO HOST HOTELS & RESORTS, INC. (258) 414 734 Less: Net (income) loss attributable to non-controlling interests 6 (19) (31) NET INCOME (LOSS) ATTRIBUTABLE TO COMMON STOCKHOLDERS § (261) § 386 694 BASIC EARNINGS (LOSS) PER COMMON SHARE: - - - - Continuing operations § (43) §	Gain on insurance settlement			
Interest income 7 20 37 Interest expense (379) (375) (444) Net gains on property transactions 14 2 6 Gain on foreign currency transactions and derivatives 5 1 - Equity in earnings (losses) of affiliates (32) (10) 11 INCOME (LOSS) BEFORE INCOME TAXES (287) 377 535 Benefit (provision) for income taxes 39 3 (3) INCOME (LOSS) FROM CONTINUING OPERATIONS (248) 380 532 Income (loss) from discontinued operations. (10) 34 202 NET INCOME (LOSS) ATTIBUTABLE TO HOST HOTELS & RESORTS, INC. (258) 414 734 Less: Net (income) loss attributable to non-controlling interests 6 (19) (31) NET INCOME (LOSS) ATTRIBUTABLE TO HOST HOTELS & RESORTS, INC. (252) 395 703 Less: Dividends on preferred stock (9) (9) (9) (9) (9) NET INCOME (LOSS) AVAILABLE TO COMMON STOCKHOLDERS \$ (A3) \$.67 \$.94 Discontinued operations (.02) .07 .39	Total operating costs and expenses	4,060	4,400	4,324
Interest expense (379) (375) (444) Net gains on property transactions 14 2 6 Gain on foreign currency transactions and derivatives 5 1 Equity in earnings (losses) of affiliates (32) (10) 11 INCOME (LOSS) BEFORE INCOME TAXES (287) 377 535 Benefit (provision) for income taxes 39 3 (3) INCOME (LOSS) FROM CONTINUING OPERATIONS (248) 380 532 Income (loss) from discontinued operations. (10) 34 202 NET INCOME (LOSS) (258) 414 734 Less: Net (income) loss attributable to non-controlling interests (6 (19) (31) NET INCOME (LOSS) ATTRIBUTABLE TO HOST HOTELS & RESORTS, INC. (252) 395 703 Less: Dividends on preferred stock (9) (9) (9) (9) NET INCOME (LOSS) PER COMMON SHARE: 5 5 7.4 5 336 694 BASIC EARNINGS (LOSS) PER COMMON SHARE:	OPERATING PROFIT	98	739	925
Net gains on property transactions 14 2 6 Gain on foreign currency transactions and derivatives 5 1 Equity in earnings (losses) of affiliates (32) (10) 11 INCOME (LOSS) BEFORE INCOME TAXES (287) 377 535 Benefit (provision) for income taxes 39 3 (3) INCOME (LOSS) FROM CONTINUING OPERATIONS (248) 380 532 Income (loss) from discontinued operations. (10) 34 202 NET INCOME (LOSS) (208) 414 734 Less: Net (income) loss attributable to non-controlling interests 6 (19) (31) NET INCOME (LOSS) ATTRIBUTABLE TO HOST HOTELS & RESORTS, INC. (252) 395 703 Less: Dividends on preferred stock (9) (9) (9) (9) NET INCOME (LOSS) AVAILABLE TO COMMON STOCKHOLDERS \$ (261) \$ 386 694 BASIC EARNINGS (LOSS) PER COMMON SHARE:	Interest income	-		37
Gain on foreign currency transactions and derivatives 5 1 — Equity in earnings (losses) of affiliates (32) (10) 11 INCOME (LOSS) BEFORE INCOME TAXES (287) 377 535 Benefit (provision) for income taxes 39 3 (3) INCOME (LOSS) FROM CONTINUING OPERATIONS (248) 380 532 Income (loss) from discontinued operations. (10) 34 202 NET INCOME (LOSS) (258) 414 734 Less: Net (income) loss attributable to non-controlling interests 6 (19) (31) NET INCOME (LOSS) ATTRIBUTABLE TO HOST HOTELS & RESORTS, INC. (252) 395 703 Less: Dividends on preferred stock (9) (9) (9) (9) NET INCOME (LOSS) AVAILABLE TO COMMON STOCKHOLDERS § (261) § 386 694 BASIC EARNINGS (LOSS) PER COMMON SHARE:		(379)	(375)	(444)
Equity in earnings (losses) of affiliates (32) (10) 11 INCOME (LOSS) BEFORE INCOME TAXES (287) 377 535 Benefit (provision) for income taxes 39 3 (3) INCOME (LOSS) FROM CONTINUING OPERATIONS (248) 380 532 Income (loss) from discontinued operations. (10) 34 202 NET INCOME (LOSS) (258) 414 734 Less: Net (income) loss attributable to non-controlling interests 6 (19) (31) NET INCOME (LOSS) ATTRIBUTABLE TO HOST HOTELS & RESORTS, INC. (252) 395 703 Less: Net (income) loss attributable to common strock (9) (9) (9) (9) NET INCOME (LOSS) ATTRIBUTABLE TO HOST HOTELS & RESORTS, INC. (252) 395 703 Less: Dividends on preferred stock (9) (9) (9) (9) (9) NET INCOME (LOSS) AVAILABLE TO COMMON STOCKHOLDERS \$ (261) \$ 386 66 44 Discontinued operations (.02) .07 .39 BASIC EARNINGS (LOSS) PER COMMON SHARE \$ (.43) \$.67 \$ 1.33 DILUTED EARNINGS (LOSS) PER COMMO			2	6
INCOME (LOSS) BEFORE INCOME TAXES (287) 377 535 Benefit (provision) for income taxes 39 3 (3) INCOME (LOSS) FROM CONTINUING OPERATIONS (248) 380 532 Income (loss) from discontinued operations. (10) 34 202 NET INCOME (LOSS) (258) 414 734 Less: Net (income) loss attributable to non-controlling interests 6 (19) (31) NET INCOME (LOSS) ATTRIBUTABLE TO HOST HOTELS & RESORTS, INC. (252) 395 703 Less: Dividends on preferred stock (9) (9) (9) (9) NET INCOME (LOSS) AVAILABLE TO COMMON STOCKHOLDERS \$ (261) \$ 386 694 BASIC EARNINGS (LOSS) PER COMMON STOCKHOLDERS \$ (43) \$.67 \$.94 Discontinued operations (.02) .07 .39 BASIC EARNINGS (LOSS) PER COMMON SHARE: \$ (.43) \$.65 \$.94 Discontinued operations \$ (.43) \$.65 \$.94 DILUTED EARNINGS (LOSS) PER COMMON SHARE: \$.643 \$.65 \$.94 Discontinued operations \$.02 .07 .38 <td></td> <td></td> <td></td> <td>—</td>				—
Benefit (provision) for income taxes 39 3 (3) INCOME (LOSS) FROM CONTINUING OPERATIONS (248) 380 532 Income (loss) from discontinued operations. (10) 34 202 NET INCOME (LOSS) (258) 414 734 Less: Net (income) loss attributable to non-controlling interests 6 (19) (31) NET INCOME (LOSS) ATTRIBUTABLE TO HOST HOTELS & RESORTS, INC. (252) 395 703 Less: Dividends on preferred stock (9) (9) (9) (9) NET INCOME (LOSS) AVAILABLE TO COMMON STOCKHOLDERS \$ (261) \$ 386 694 BASIC EARNINGS (LOSS) PER COMMON SHARE:		(32)	(10)	11
INCOME (LOSS) FROM CONTINUING OPERATIONS (248) 380 532 Income (loss) from discontinued operations. (10) 34 202 NET INCOME (LOSS) (258) 414 734 Less: Net (income) loss attributable to non-controlling interests 6 (19) (31) NET INCOME (LOSS) ATTRIBUTABLE TO HOST HOTELS & RESORTS, INC. (252) 395 703 Less: Dividends on preferred stock (9) (9) (9) (9) NET INCOME (LOSS) AVAILABLE TO COMMON STOCKHOLDERS \$ (261) \$ 386 694 BASIC EARNINGS (LOSS) PER COMMON SHARE:				
Income (loss) from discontinued operations. (10) 34 202 NET INCOME (LOSS) (258) 414 734 Less: Net (income) loss attributable to non-controlling interests 6 (19) (31) NET INCOME (LOSS) ATTRIBUTABLE TO HOST HOTELS & RESORTS, INC. (252) 395 703 Less: Dividends on preferred stock (9) (9) (9) (9) NET INCOME (LOSS) AVAILABLE TO COMMON STOCKHOLDERS § (261) \$ 386 694 BASIC EARNINGS (LOSS) PER COMMON SHARE: (02) .07 .39 BASIC EARNINGS (LOSS) PER COMMON SHARE \$ (.43) \$.65 \$.94 Discontinued operations (.02) .07 .39 BASIC EARNINGS (LOSS) PER COMMON SHARE: \$ (.43) \$.65 \$.94 DILUTED EARNINGS (LOSS) PER COMMON SHARE: \$ (.43) \$.65 \$.94 DILUTED EARNINGS (LOSS) PER COMMON SHARE: \$.65 \$.94 Discontinued operations \$ (.43) \$.65 \$.94 DIScontinued operations \$.65 \$.94 .02 .07 .38	Benefit (provision) for income taxes	39	3	(3)
NET INCOME (LOSS) (258) 414 734 Less: Net (income) loss attributable to non-controlling interests 6 (19) (31) NET INCOME (LOSS) ATTRIBUTABLE TO HOST HOTELS & RESORTS, INC. (252) 395 703 Less: Dividends on preferred stock (9) (9) (9) (9) NET INCOME (LOSS) AVAILABLE TO COMMON STOCKHOLDERS § (261) \$ 386 694 BASIC EARNINGS (LOSS) PER COMMON SHARE:	INCOME (LOSS) FROM CONTINUING OPERATIONS	(248)	380	532
Less: Net (income) loss attributable to non-controlling interests6(19)(31)NET INCOME (LOSS) ATTRIBUTABLE TO HOST HOTELS & RESORTS, INC.(252)395703Less: Dividends on preferred stock(9)(9)(9)(9)NET INCOME (LOSS) AVAILABLE TO COMMON STOCKHOLDERS\$ (261)\$ 386694BASIC EARNINGS (LOSS) PER COMMON SHARE: Continued operations(.02).07.39BASIC EARNINGS (LOSS) PER COMMON SHARE(.02).07.39BASIC EARNINGS (LOSS) PER COMMON SHARE\$ (.45)\$.74\$ 1.33DILUTED EARNINGS (LOSS) PER COMMON SHARE: Continuing operations\$ (.43)\$.65\$.94Discontinued operations\$.02.07.38	Income (loss) from discontinued operations.	(10)	34	202
NET INCOME (LOSS) ATTRIBUTABLE TO HOST HOTELS & RESORTS, INC. (252) 395 703 Less: Dividends on preferred stock (9) (9) (9) (9) NET INCOME (LOSS) AVAILABLE TO COMMON STOCKHOLDERS \$ (261) \$ 386 694 BASIC EARNINGS (LOSS) PER COMMON STOCKHOLDERS \$ (261) \$ 386 694 Discontinued operations \$ (.43) \$.67 \$.94 Discontinued operations (.02) .07 .39 BASIC EARNINGS (LOSS) PER COMMON SHARE \$ (.45) \$.74 \$ 1.33 DILUTED EARNINGS (LOSS) PER COMMON SHARE: \$.67 \$.94 Continuing operations \$.65 \$.94 DILUTED EARNINGS (LOSS) PER COMMON SHARE: \$.74 \$ 1.33 DILUTED EARNINGS (LOSS) PER COMMON SHARE: \$.65 \$.94 Discontinued operations \$.65 \$.94 Discontinued operations \$.65 \$.94 Discontinued operations \$.02 .07 .38	NET INCOME (LOSS)	(258)	414	734
NET INCOME (LOSS) ATTRIBUTABLE TO HOST HOTELS & RESORTS, INC. (252) 395 703 Less: Dividends on preferred stock (9) (9) (9) (9) NET INCOME (LOSS) AVAILABLE TO COMMON STOCKHOLDERS \$ (261) \$ 386 694 BASIC EARNINGS (LOSS) PER COMMON STOCKHOLDERS \$ (261) \$ 386 694 Discontinued operations \$ (.43) \$.67 \$.94 Discontinued operations (.02) .07 .39 BASIC EARNINGS (LOSS) PER COMMON SHARE \$ (.45) \$.74 \$ 1.33 DILUTED EARNINGS (LOSS) PER COMMON SHARE: \$.67 \$.94 Continuing operations \$.65 \$.94 DILUTED EARNINGS (LOSS) PER COMMON SHARE: \$.74 \$ 1.33 DILUTED EARNINGS (LOSS) PER COMMON SHARE: \$.65 \$.94 Discontinued operations \$.65 \$.94 Discontinued operations \$.65 \$.94 Discontinued operations \$.02 .07 .38	Less: Net (income) loss attributable to non-controlling interests	6	(19)	(31)
Less: Dividends on preferred stock(9)(9)(9)NET INCOME (LOSS) AVAILABLE TO COMMON STOCKHOLDERS\$ (261)\$ 386694BASIC EARNINGS (LOSS) PER COMMON SHARE: Continued operations\$ (.43)\$.67\$.94Discontinued operations(.02).07.39BASIC EARNINGS (LOSS) PER COMMON SHARE\$ (.45)\$.74\$ 1.33DILUTED EARNINGS (LOSS) PER COMMON SHARE: Continuing operations\$ (.43)\$.65\$.94DILUTED EARNINGS (LOSS) PER COMMON SHARE: Continuing operations\$ (.43)\$.65\$.94DILUTED EARNINGS (LOSS) PER COMMON SHARE: Continuing operations\$ (.43)\$.65\$.94Discontinued operations\$ (.02).07.38	NET INCOME (LOSS) ATTRIBUTABLE TO HOST HOTELS & RESORTS, INC.	(252)		
NET INCOME (LOSS) AVAILABLE TO COMMON STOCKHOLDERS\$ (261)\$ 386694BASIC EARNINGS (LOSS) PER COMMON SHARE: Continued operations\$ (.43)\$.67\$.94Discontinued operations(.02).07.39BASIC EARNINGS (LOSS) PER COMMON SHARE\$ (.45)\$.74\$ 1.33DILUTED EARNINGS (LOSS) PER COMMON SHARE: Continuing operations\$ (.43)\$.65\$.94Discontinued operations\$ (.43)\$.65\$.94DILUTED EARNINGS (LOSS) PER COMMON SHARE: Continuing operations\$ (.43)\$.65\$.94Discontinued operations\$ (.02).07.38	Less: Dividends on preferred stock		(9)	(9)
BASIC EARNINGS (LOSS) PER COMMON SHARE: Continuing operations\$ (.43)\$.67\$.94Discontinued operations(.02).07.39BASIC EARNINGS (LOSS) PER COMMON SHARE\$ (.45)\$.74\$ 1.33DILUTED EARNINGS (LOSS) PER COMMON SHARE: Continuing operations\$ (.43)\$.65\$.94Discontinued operations\$ (.43)\$.65\$.94Objections\$ (.43)\$.65\$.94Output Dependence\$ (.02).07.38	NET INCOME (LOSS) AVAILABLE TO COMMON STOCKHOLDERS			
Continuing operations\$ (.43)\$.67\$.94Discontinued operations(.02).07.39BASIC EARNINGS (LOSS) PER COMMON SHARE\$ (.45)\$.74\$ 1.33DILUTED EARNINGS (LOSS) PER COMMON SHARE: Continuing operations		<u> </u>	<u> </u>	
Discontinued operations(.02).07.39BASIC EARNINGS (LOSS) PER COMMON SHARE\$ (.45)\$.74\$ 1.33DILUTED EARNINGS (LOSS) PER COMMON SHARE: Continuing operations\$ (.43)\$.65\$.94Discontinued operations_ (.02).07.38		\$ (43)	\$ 67	\$ 94
BASIC EARNINGS (LOSS) PER COMMON SHARE\$ (.45)\$.74\$ 1.33DILUTED EARNINGS (LOSS) PER COMMON SHARE: Continuing operations\$ (.43)\$.65\$.94Discontinued operations(.02).07.38			4	4 18 1
DILUTED EARNINGS (LOSS) PER COMMON SHARE: Continuing operations (.43) .65 .94 Discontinued operations (.02) .07 .38 	•			
Continuing operations \$ (.43) \$.65 \$.94 Discontinued operations (.02) .07 .38		<u> </u>	φ ./+	φ 1.55
Discontinued operations (.02) .07 .38		¢ (40)	¢ cr	¢ 04
			4	÷
DILUTED EARININGS (LOSS) PER COMIMON SHARE: $(.45)$ $(.45)$ $(.45)$ $(.45)$ $(.45)$ $(.45)$ $(.45)$	•			
	DILUTED EARININGS (LUSS) PER COMMON SHARE:	<u>\$ (.45)</u>	\$./2	\$ 1.32

See Notes to Consolidated Financial Statements.

HOST HOTELS & RESORTS, INC. AND SUBSIDIARIES CONSOLIDATED STATEMENTS OF EQUITY AND COMPREHENSIVE INCOME (LOSS) Years Ended December 31, 2009, 2008 and 2007

(in millions)

<u>Shares Out</u> <u>Preferred</u>	<u>tstanding</u>		Preferr Stock		Common Stock	Pa	litional aid-in apital	Retained Earnings (Deficit)	Accumulated Other Comprehensive Income	Nor contro Interes Consoli <u>Partner</u>	lling sts of dated	Non- controlling Interests of Host Hotels & Resorts, L.P	Compre Inco	ehensive ome
4.0	521.1	Balance, December 31, 2006	\$	97	\$ 5	\$	5,479	\$ (615)	\$ 24	\$	28	\$ 462		
_	_	Net income	-	-	_		_	703	_		6	25	\$	703
	0.5	Redemptions of limited partner interests for common stock	_	_	_		5	_	_		_	(5)		
_	_	Other changes in ownership	-	_	_		152	_	_		_	(152)		
	_	Other comprehensive income (loss):												
		Foreign currency translation and other comprehensive income of unconsolidated affiliates	_	_	_		_	_	20		_	_		20
	—	Comprehensive income (loss)											\$	723
—	1.0	Comprehensive stock and employee stock purchase plans	_	_			(12)	_	_			_		
		Dividends on common stock	_	_			(1=)	(523)	_		_	_		
_	_	Dividends on preferred stock	_	_	_		_	(9)	_		_	_		
	—	Cumulative effect of adoption of accounting pronouncement related to income taxes						(3)						
_	—	Issuance of 2007 Exchangeable Senior	_	_	_				_		_	_		
		Debentures	-	-	_		89	_	_		_	_		
	—	Distributions to non-controlling interests of consolidated partnerships	_	_	_		_	_	_		(6)	(18)		
4.0	522.6	Balance, December 31, 2007		97	5		5,713	(433)	44		28	312		
	_	Net income	-	_			_	395	_		3	16	\$	395
	_	Issuance of common OP units	-	_			_	—	_		_	93		
_	8.8	Redemptions of limited partner interests for												
		common stock	-	_	_		92	_	_		_	(92)		
	_	Other changes in ownership	-	_			156	—	_		_	(156)		
	_	Other comprehensive income (loss):												
		Foreign currency translation and other comprehensive income of unconsolidated affiliates	_	_			_	_	(45)		_	(1)		(46)
_	—	Change in fair value of derivative instruments	_	_	_		_	_	6		_	(1)		6
	—	Comprehensive income (loss)							0				\$	355
	0.4	Comprehensive stock and employee stock purchase plans	_	_			7	_	_			_		
	_	Dividends on common stock	_	_	_			(338)	_		_			
		Dividends on preferred stock	_	_				(9)						
_	_	Distributions to non-controlling interests of						(3)						
-		consolidated partnerships	-	-	_			_	_		(7)	(14)		
	(6.5)	Repurchase of common stock	-	_			(100)			-				
4.0	525.3	Balance, December 31, 2008	\$	97	\$ 5	\$	5,868	\$ (385)	\$ 5	\$	24	\$ 158		

See Notes to Consolidated Financial Statements.

HOST HOTELS & RESORTS, INC. AND SUBSIDIARIES CONSOLIDATED STATEMENTS OF EQUITY AND COMPREHENSIVE INCOME (LOSS)—(Continued) Years Ended December 31, 2009, 2008 and 2007 (in millions)

Shares Outs			Preferred	Common	Additional Paid-in	Retained Earnings	Accumulated Other Comprehensive	Non- controlling Interests of Consolidated	Non- controlling Interests of Host Hotels &	Comprehensive
Preferred	Common		Stock	Stock	Capital	(Deficit)	Income	Partnerships	Resorts, L.P	Income
4.0	525.3	Balance, December 31, 2008	\$ 97	\$5	\$ 5,868	\$ (385)	\$5	\$ 24	\$ 158	4 (950)
_	_	Net loss		_	_	(252)		(1)	(5)	\$ (252)
	—	Unrealized loss on common stock	—	—		—	(4)	—	—	(4)
_	_	Other changes in ownership	_	_	(19)			_	19	
	—	Other comprehensive income (loss):								
_	—	Foreign currency translation and other comprehensive income of unconsolidated affiliates	_	_	_	_	15	_	_	15
	—	Change in fair value of derivative instruments	_	_	_	_	(4)	_	_	(4)
_	—	Comprehensive income (loss)								\$ (245)
	103.8	Common stock issuances	_	1	766	_	_	_	_	
—	.4	Comprehensive stock and employee stock purchase plans	_	_	6	_	_	_	_	
	_	Common stock dividends paid in cash	_	_	_	(16)	_		_	
	13.4	Common stock dividends paid in shares			139	(139)				
		Dividends on preferred stock	_	_	_	(9)	_		_	
_	—	Issuance of 2009 Exchangeable Senior Debentures	_	_	82	_	_	_	_	
	3.4	Redemptions of limited partner interests for common stock	_	_	33	_	_	_	(33)	
—	—	Contributions from non-controlling interests of consolidated partnerships	_	_	_	_	_	1	_	
	—	Distributions to non-controlling interests of consolidated partnerships	_	_	_		_	(2)	_	
4.0	646.3	Balance, December 31, 2009	\$ 97	\$6	\$ 6,875	\$ (801)	\$ 12	\$ 22	\$ 139	

See Notes to Consolidated Financial Statements.

HOST HOTELS & RESORTS, INC. AND SUBSIDIARIES CONSOLIDATED STATEMENTS OF CASH FLOWS Years Ended December 31, 2009, 2008 and 2007 (in millions)

	2009	2008	2007
OPERATING ACTIVITIES		A	• :
Net income (loss)	\$ (258)	\$ 414	\$ 734
Adjustments to reconcile to cash provided by operations:			
Discontinued operations:			(1.00)
Gain on dispositions	(26)	(24)	(162)
Depreciation	41	25	21
Depreciation and amortization	662	557	499
Amortization of deferred financing costs	14	12	18
Amortization of debt premiums/discounts, net	31	33	27
Deferred income taxes	(38)	(8)	(7)
Net gains on property transactions and other	(14)	(2)	(6)
Gain on foreign currency transactions and derivatives	(5)	(1)	
Gain on extinguishment of debt	(5)	(14)	(11)
Equity in (earnings) losses of affiliates	32	10	(11)
Distributions from equity investments	1 34	3	4
Change in due from managers		41	(57)
Changes in other assets Changes in other liabilities	(12)	(26)	(12)
5	95	(26)	(47)
Cash provided by operating activities	552	1,020	1,001
INVESTING ACTIVITIES			
Proceeds from sales of assets, net	199	38	400
Proceeds from sale of interest in CBM Joint Venture LLC	13	—	—
Acquisitions		—	(15)
Deposits for acquisitions			(22)
Investment in affiliates	(7)	(77)	(12)
Return of capital from investments in affiliates	39		_
Capital expenditures:	(104)		
Renewals and replacements	(164)	(374)	(267)
Repositionings and other investments	(176)	(298)	(346)
Change in furniture, fixtures & equipment (FF&E) replacement fund	(6)	3	(23)
Change in restricted cash designated for FF&E replacement fund	(14)	6	55
Property insurance proceeds Other	_	(14)	38
		(14)	
Cash used in investing activities	(116)	(716)	(192)
FINANCING ACTIVITIES			
Financing costs	(20)	(8)	(9)
Issuances of debt	906	300	1,025
Net draws (repayments) on credit facility	(410)	410	(250)
Repurchase of senior notes, including exchangeable debentures	(139)	(82)	
Debt prepayments and scheduled maturities	(342)	(245)	(1,015)
Scheduled principal repayments	(14)	(16)	(35)
Common stock issuance	767		
Common stock repurchase		(100)	
Dividends on common stock	(42)	(522)	(444)
Dividends on preferred stock	(9)	(9)	(9)
Distributions to non-controlling interests	(3)	(28)	(22)
Change in restricted cash other than FF&E replacement fund	4	16	74
Cash provided by (used in) financing activities	698	(284)	(685)
INCREASE IN CASH AND CASH EQUIVALENTS	1,134	20	124
CASH AND CASH EQUIVALENTS, beginning of year	508	488	364
CASH AND CASH EQUIVALENTS, end of year	\$1,642	\$ 508	\$ 488

See Notes to Consolidated Financial Statements.

HOST HOTELS & RESORTS, INC. AND SUBSIDIARIES CONSOLIDATED STATEMENTS OF CASH FLOWS Years Ended December 31, 2009, 2008 and 2007 (in millions)

Supplemental schedule of noncash investing and financing activities:

During 2009, 2008 and 2007, we issued approximately 3.4 million, 8.8 million and 0.5 million shares, respectively, upon the conversion of Host LP units, or OP units, held by non-controlling interests valued at \$18 million, \$119 million and \$12 million, respectively.

On December 18, 2009, we issued 13.4 million shares of common stock valued at \$140 million to our stockholders as part of our special common dividend.

On March 12, 2008, we acquired the remaining limited partnership interests in Pacific Gateway Ltd., a subsidiary partnership of Host LP, which owns the San Diego Marriott Hotel and Marina, and other economic rights formerly held by our partners, including the right to receive 1.7% of the hotel's sales, in exchange for 5,575,540 OP Units. The OP Units were valued at \$93 million based on the closing stock price on such date for Host Hotels & Resorts, Inc., of \$16.68.

See Notes to Consolidated Financial Statements.

HOST HOTELS & RESORTS, INC. AND SUBSIDIARIES NOTES TO CONSOLIDATED FINANCIAL STATEMENTS

1. Summary of Significant Accounting Policies

Description of Business

Host Hotels & Resorts, Inc., or Host, a Maryland corporation that operates through an umbrella partnership structure, is primarily the owner of hotel properties. We operate as a self-managed and self-administered real estate investment trust, or REIT, with our operations conducted solely through an operating partnership, Host Hotels & Resorts, L.P., or Host LP and its subsidiaries. We are the sole general partner of Host LP and as of December 31, 2009, own approximately 98% of the partnership interests, which are referred to as OP units.

As of December 31, 2009, we owned, or had controlling interests in, 111 luxury and upper-upscale, hotel lodging properties located throughout the United States, Toronto and Calgary, Canada, Mexico City, Mexico and Santiago, Chile operated primarily under the Marriott[®], Ritz-Carlton[®], Hyatt[®], Fairmont[®], Four Seasons[®], Hilton[®], Westin[®] Sheraton[®], W[®], St. Regis[®] and Luxury Collection[®] brand names.

Basis of Presentation and Principles of Consolidation

The accompanying consolidated financial statements include the accounts of the Company and its subsidiaries and controlled affiliates. If we determine that we are an owner in a variable interest entity and that our variable interest will absorb a majority of the entity's expected losses if they occur, receive a majority of the entity's expected residual returns if they occur, or both, then we will consolidate the entity. Additionally, we consolidate entities (in the absence of other factors determining control) when we own over 50% of the voting shares or, in the case of partnership investments, when we own a majority of the general partnership interest and can control the entity. The control factors we consider include the ability of non-controlling interests to participate in or block management decisions. All material intercompany transactions and balances have been eliminated.

Use of Estimates in the Preparation of Financial Statements

The preparation of financial statements in conformity with U.S. generally accepted accounting principles, or GAAP, requires management to make estimates and assumptions that affect the reported amounts of assets and liabilities and disclosure of contingent assets and liabilities at the date of the financial statements and the reported amounts of revenues and expenses during the reporting period. Actual results could differ from those estimates.

Cash and Cash Equivalents

We consider all highly liquid investments with a maturity of 90 days or less at the date of purchase to be cash equivalents.

Restricted Cash

Restricted cash includes reserves for debt service, real estate taxes, insurance, furniture, fixtures and equipment, as well as cash collateral and excess cash flow deposits due to mortgage debt agreement restrictions and provisions. For purposes of the statements of cash flows, changes in restricted cash that are used for furniture, fixture and equipment replacement funds controlled by our lenders are shown as investing activities. The remaining changes in restricted cash are the direct result of restrictions under our loan agreements, and, as such, are reflected in cash from financing activities.

NOTES TO CONDENSED CONSOLIDATED FINANCIAL STATEMENTS—(Continued)

The following table represents our restricted cash balances as of December 31, 2009 and 2008, which are restricted as a result of lender requirements (in millions):

	2009	2008
Debt service	\$ 11	\$ 11
Real estate taxes	6	7
Insurance	5	_
Cash collateral	4	8
Excess cash flow requirements	2	3
Furniture, fixtures and equipment replacement funds controlled by lenders	22	8
Special projects reserve		4
Other	3	3
Total	\$ 53	\$ 44

Property and Equipment

Property and equipment is recorded at cost. For newly developed properties, cost includes interest and real estate taxes incurred during development and construction. Replacements and improvements and capital leases are capitalized, while repairs and maintenance are expensed as incurred. Depreciation is computed using the straight-line method over the estimated useful lives of the assets, generally 40 years for buildings and three to ten years for furniture and equipment. Leasehold improvements are amortized over the shorter of the lease term or the useful lives of the related assets.

We capitalize certain inventory (such as china, glass, silver, linen) at the time of a hotel opening, or when significant inventory is purchased (in conjunction with a major rooms renovation or when the number of rooms or meeting space at a hotel is expanded). These amounts are then amortized over the estimated useful life of three years. Subsequent replacement purchases are expensed when placed in service.

We maintain a furniture, fixtures and equipment replacement fund for renewal and replacement capital expenditures at certain hotels, which is generally funded with approximately 5% of property revenues.

We analyze our assets for impairment when events or circumstances occur that indicate the carrying value may not be recoverable. We consider a property to be impaired when the sum of future undiscounted cash flows over our remaining estimated holding period is less than the carrying value of the asset. We test for impairment in several situations, including when a property has a current or projected loss from operations, when it becomes more likely than not that a hotel will be sold before the end of its previously estimated useful life, or when other events, trends, contingencies or changes in circumstances indicate that a triggering event has occurred and an asset's carrying value may not be recoverable. For impaired assets, we record an impairment charge equal to the excess of the property's carrying value over its fair value. In the evaluation of the impairment of our assets, we make many assumptions and estimates, including assumptions on the projected cash flows, both from operations and the eventual disposition, the expected useful life and holding period of the asset, the future required capital expenditures and fair values, including consideration of capitalization rates, discount rates and comparable selling prices.

We will classify a hotel as held for sale when the sale of the asset is probable, will be completed within one year and actions to complete the sale are unlikely to change or that the sale will be withdrawn. Accordingly, we typically classify assets as held for sale when our Board of Directors has approved the sale, a binding agreement

NOTES TO CONDENSED CONSOLIDATED FINANCIAL STATEMENTS—(Continued)

to purchase the property has been signed under which the buyer has committed a significant amount of nonrefundable cash and no significant financing contingencies exist which could prevent the transaction from being completed in a timely manner. If these criteria are met, we will record an impairment loss if the fair value less costs to sell is lower than the carrying amount of the hotel and will cease recording depreciation. We will classify the loss, together with the related operating results, including interest expense on debt assumed by the buyer or that is required to be repaid as a result of the sale, as discontinued operations on our consolidated statements of operations and classify the assets and related liabilities as held for sale on the balance sheet. Gains on sales of properties are recognized at the time of sale or deferred and recognized as income in subsequent periods as conditions requiring deferral are satisfied or expire without further cost to us.

We recognize the fair value of any liability for conditional asset retirement obligations including environmental remediation liabilities when incurred, which is generally upon acquisition, construction, or development and/or through the normal operation of the asset, if sufficient information exists to reasonably estimate the fair value of the obligation.

Intangible Assets

In conjunction with our acquisition of hotel properties, we may identify intangible assets. Identifiable intangible assets are typically contracts, including ground and retail leases and management and franchise agreements, which are recorded at fair value, although no value is generally allocated to contracts which are at market terms. These contract values are based on the present value of the difference between contractual amounts to be paid pursuant to the contracts acquired and our estimate of the fair value of contract rates for corresponding contracts measured over the period equal to the remaining non-cancelable term of the contract. Intangible assets are amortized using the straight-line method over the remaining non-cancelable term of the related agreements.

Non-Controlling Interests

Host LP. We adjust the non-controlling interests of Host LP each period so that the amount presented equals the greater of its carrying value based on the accumulated historical cost or its redemption value. The historical cost is based on the proportional relationship between the historical cost of equity held by our common stockholders relative to that of the unitholders of Host LP. The redemption value is based on the amount of cash or Host stock, at our option, that would be paid to the non-controlling interests of the operating partnership if the partnership were terminated. Therefore, we have assumed that the redemption value is equivalent to the number of shares issuable upon conversion of the outside OP Units valued at the market price of Host common stock at the balance sheet date. Subsequent to the stock dividend issued in 2009 (see Note 4 – Equity), one OP unit may now be exchanged into 1.021494 shares of Host common stock. At year end 2008, outside OP Units were exchangeable for Host common shares on a one-for-one basis. The table below details the historical cost and redemption values for the non-controlling interests (in millions):

		As of December 31,	
		2009	2008
OP Units outstanding (millions)		11.7	<u>2008</u> 15.1
Market price per Host common share	\$	11.67	\$7.57
Shares issuable upon conversion of one OP Unit	1	.021494	1.00
Redemption value (millions)	\$	139	\$ 114
Historical cost (millions)	\$	113	\$ 158
Book value (millions)(1)	\$	139	\$ 158

(1) The book value recorded is equal to the greater of the redemption value or the historical cost.

NOTES TO CONDENSED CONSOLIDATED FINANCIAL STATEMENTS—(Continued)

Net income (loss) is allocated to the non-controlling interests of Host LP based on their weighted average ownership percentage during the period.

Other Consolidated Partnerships. As of December 31, 2009, we consolidate three majority-owned partnerships with mandatorily redeemable non-controlling interests with finite lives ranging from 99 to 100 years that terminate between 2081 and 2095. Third party partnership interests that have finite lives are included in non-controlling interests-other consolidated partnerships in the consolidated balance sheets and totaled \$22 million and \$24 million as of December 31, 2009 and 2008, respectively. At December 31, 2009 and 2008, the fair values of the non-controlling interests in these partnerships were approximately \$44 million and \$66 million, respectively. As of December 31, 2009, none of our partnerships have infinite lives as defined by GAAP.

Net income (loss) attributable to non-controlling interests of Host LP and of other non-controlling consolidated partnerships is not included in the determination of net income (loss). However, net income (loss) has been reduced by the amount attributable to non-controlling interests, which totaled (\$6) million, \$19 million and \$31 million for the years ended December 31, 2009, 2008 and 2007, respectively, in the determination of net income (loss) attributable to Host.

Distributions from Investments in Affiliates

We classify the distributions from our equity investments in the statements of cash flows based upon an evaluation of the specific facts and circumstances of each distribution to determine its nature. For example, distributions from cash generated by property operations are classified as cash flows from operating activities. However, distributions received as a result of property sales would be classified as cash flows from investing activities.

Other-than-Temporary Impairments

We review our equity method investments for other-than-temporary impairment based on the occurrence of any triggering events that would indicate that the carrying amount of the investment exceeds its fair value on an other-than-temporary basis. Triggering events can include a decline in distributable cash flows from the investment, a change in the expected useful life or other significant events which would decrease the value of the investment. Our investments primarily consist of joint ventures which own hotel properties; therefore, we will generally have few observable inputs and will determine the fair value based on a discounted cash flow analysis of the investment, as well as considering the impact of other elements (i.e. control premiums, etc.). We use certain inputs such as available third-party appraisals and forecast net operating income for the hotel properties to estimate the expected cash flows. If an equity method investment is impaired, a loss is recorded for the difference between the fair value and the carrying value of the investment.

Income Taxes

We have elected to be taxed as a REIT under the applicable provisions of the Internal Revenue Code and, as such, are not subject to federal income tax, provided we distribute all of our taxable income annually to our stockholders and comply with certain other requirements. In addition to paying federal and state income tax on any retained income, we are subject to taxes on "built-in-gains" on sales of certain assets. Our taxable REIT subsidiaries are subject to federal, state and foreign income tax. The consolidated income tax provision or benefit includes the income tax provision or benefit related to the operations of the taxable REIT subsidiaries, state income taxes incurred by Host and Host LP and foreign income taxes incurred by Host LP, as well as each of their respective subsidiaries.

NOTES TO CONDENSED CONSOLIDATED FINANCIAL STATEMENTS—(Continued)

Deferred tax assets and liabilities are recognized for the estimated future tax consequences attributable to differences between the financial statement carrying amounts of existing assets and liabilities and their respective tax bases. Deferred tax assets and liabilities are measured using enacted tax rates in effect for the year in which those temporary differences are expected to be recovered or settled. The effect on deferred tax assets and liabilities from a change in tax rates is recognized in earnings in the period when the new rate is enacted. However, deferred tax assets are recognized only to the extent that it is more likely than not that they will be realized based on consideration of available evidence, including future reversals of existing taxable temporary differences, future projected taxable income and tax planning strategies.

Deferred Charges

Financing costs related to long-term debt are deferred and amortized over the remaining life of the debt using the effective interest method.

Foreign Currency Translation

As of December 31, 2009, our foreign operations consist of four properties located in Canada, one property located in Mexico, two in Chile, an investment in a joint venture in Europe and an investment in a joint venture in Asia. The operations of these properties and our investments are maintained in their functional currency, which is generally the local currency, and then translated to U.S. dollars using the average exchange rates for the period. The assets and liabilities of the properties and the investment are translated to U.S. dollars using the exchange rate in effect at the balance sheet date. The resulting translation adjustments are reflected in accumulated other comprehensive income.

Derivative Instruments

We are subject to market exposures in several aspects of our business including foreign currency exposure related to our investment in the European joint venture, our consolidated international hotels, interest rate exposure for the interest payments for our floating rate debt and the fair value of our fixed rate debt. We may, from time to time, enter into derivative instruments to either protect against fluctuations in the fair value of our investments in foreign entities or the fair value of our debt instruments. Prior to entering into the derivative contract, we evaluate whether the transaction would qualify for hedge accounting and continue to evaluate hedge effectiveness through the life of the contract. Gains and losses on contracts that meet the requirements for fair value hedge accounting are recorded on the balance sheet at fair value, with offsetting changes recorded to net income (loss) or accumulated other comprehensive income, based on the applicable accounting guidance. We incorporate credit valuation adjustments to appropriately reflect both our own nonperformance risk and the respective counterparty's nonperformance risk in the fair value measurements. In adjusting the fair value of its derivative contracts for the effect of nonperformance risk, we have considered the impact of netting any applicable credit enhancements, such as collateral postings, thresholds, mutual puts and guarantees.

In situations where we have floating rate debt, we may purchase interest rate swaps or interest rate caps, which would be considered derivative instruments. If the requirements for hedge accounting are met and the instruments qualify as cash flow hedges, amounts paid or received under these agreements would be recognized over the life of the agreements as adjustments to interest expense, and the fair value of the derivatives would be recorded on the accompanying balance sheet, with offsetting adjustments or charges recorded to accumulated other comprehensive income.

HOST HOTELS & RESORTS, INC. AND SUBSIDIARIES NOTES TO CONDENSED CONSOLIDATED FINANCIAL STATEMENTS—(Continued)

Other Comprehensive Income

The components of total accumulated other comprehensive income in the balance sheets are as follows (in millions):

	2009	2008
Unrealized gain on HM Services common stock	<u>\$</u> —	\$ 4
Gain on forward currency contracts	2	6
Foreign currency translation	10	(5)
Total accumulated other comprehensive income	\$ 12	\$5

Revenues

Our consolidated results of operations reflect revenues and expenses of our hotels. Revenues are recognized when the services are provided. Additionally, we collect sales, use, occupancy and similar taxes at our hotels which we present on a net basis (excluded from revenues) on our statements of operations.

NOTES TO CONDENSED CONSOLIDATED FINANCIAL STATEMENTS—(Continued)

Earnings Per Common Share

Basic earnings per common share is computed by dividing net income available to common stockholders by the weighted average number of shares of common stock outstanding. Diluted earnings per common share is computed by dividing net income available to common stockholders as adjusted for potentially dilutive securities, by the weighted average number of shares of common stock outstanding plus other potentially dilutive securities. Dilutive securities may include shares granted under comprehensive stock plans, other non-controlling interests that have the option to convert their limited partnership interests to common OP units and convertible debt securities. No effect is shown for any securities that are anti-dilutive.

	Y	,	
	2009	2008	2007
	(in milli	ons, except per share ar	
Net income (loss)	\$ (258)	\$ 414	\$ 734
Net (income) loss attributable to non-controlling interests	6	(19)	(31)
Dividends on preferred stock	(9)	(9)	(9)
Earnings (loss) available to common stockholders	(261)	386	694
Assuming deduction of gain recognized for the repurchase of 2004 Debentures(1)	(2)	(8)	
Diluted earnings (loss) available to common stockholders	<u>\$ (263)</u>	\$ 378	\$ 694
Basic weighted average shares outstanding	586.3	521.6	522.1
Assuming weighted average shares for the repurchased 2004 Debentures	.9	5.4	
Assuming distribution of common shares granted under the comprehensive stock plan, less shares			
assumed purchased at market price	—	.4	.9
Assuming conversion of non-controlling OP units issuable			1.2
Diluted weighted average shares outstanding(2)	587.2	527.4	524.2
Basic earnings (loss) per share	\$ (.45)	\$.74	\$ 1.33
Diluted earnings (loss) per share	\$ (.45)	\$.72	\$ 1.32

(1) During 2009 and 2008, we repurchased \$75 million and \$100 million face amount, respectively, of our \$500 million 3¹/4% Exchangeable Senior Debentures (the "2004 Debentures") with a carrying value of \$72 million and \$96 million for approximately \$69 million and \$82 million, respectively. We are required to determine the dilutive effect of the repurchased 2004 Debentures separately from the 2004 Debentures outstanding at December 31, 2009 and 2008. The 2004 Debentures repurchased during 2009 and 2008 are treated as having been converted to common stock equivalents at the start of the period. Accordingly, the 2009 and 2008 adjustments to net income related to the repurchased 2004 Debentures include a \$3 million and \$14 million gain, respectively, net of interest expense on the repurchased debentures.

(2) There are 51 million potentially dilutive shares for our Exchangeable Senior Debentures and shares granted under comprehensive stock plans which were not included in the computation of diluted EPS as of December 31, 2009 because to do so would have been anti-dilutive for the period. See Note 4—Debt for the terms and conditions of our Exchangeable Senior Debentures and Note 8— "Employee Stock Plans" for the terms and conditions of our comprehensive stock plans.

Accounting for Share-Based Payments

At December 31, 2009, we maintained two stock-based employee compensation plans, which are accounted for in accordance with GAAP. See Note 8, "— Employee Stock Plans."

NOTES TO CONDENSED CONSOLIDATED FINANCIAL STATEMENTS—(Continued)

Concentrations of Credit Risk

Financial instruments that potentially subject us to significant concentrations of credit risk consist principally of cash and cash equivalents. We are exposed to credit risk with respect to cash held at various financial institutions, access to our credit facility, and amounts due or payable under our derivative contracts. At December 31, 2009, our exposure risk related to our derivative contracts totaled \$3.4 million and the counterparties are investment grade financial institutions. Our credit risk exposure with regard to our cash and the \$600 million available under our credit facility is spread among a diversified group of investment grade financial institutions.

Application of New Accounting Standards

Business Combinations. This new accounting pronouncement provides principles on the recognition and measurement of the identifiable assets acquired, the liabilities assumed, any non-controlling interest in the acquiree and goodwill acquired in a business combination. The pronouncement particularly requires the assets acquired, liabilities assumed and non-controlling interests to be measured at the acquisition date fair value, including contingent considerations. Furthermore, the pronouncement prohibits acquisition-related costs, such as due diligence, legal and accounting fees, from being capitalized or applied in determining the fair value of the acquired assets. We adopted the provisions of this pronouncement on January 1, 2009. We do not believe the adoption of this pronouncement will materially affect the recognition and measurement related to our future business combinations.

Consolidation of Variable Interest Entities. The FASB recently amended its guidance surrounding a company's analysis to determine whether any of its variable interests constitute controlling financial interests in a variable interest entity. This analysis identifies the primary beneficiary of a variable interest entity as the enterprise that has both of the following characteristics:

- The power to direct the activities of a variable interest entity that most significantly impact the entity's economic performance.
- The obligation to absorb losses of the entity that could potentially be significant to the variable interest entity or the right to receive benefits from the entity that could potentially be significant to the variable interest entity.

Additionally, an enterprise is required to assess whether it has an implicit financial responsibility to ensure that a variable interest entity operates as designed when determining whether it has the power to direct the activities of the variable interest entity that most significantly impact the entity's economic performance. The new guidance also requires ongoing reassessments of whether an enterprise is the primary beneficiary of a variable interest entity. The guidance is effective for the first annual reporting period that begins after November 15, 2009 and, accordingly, we will reevaluate our interests in variable interest entities for the period beginning on January 1, 2010 to determine that the entities are reflected properly in the financial statements as investments or consolidated entities. We do not anticipate that the implementation of this guidance will have any material effect on our financial statements.

Reclassifications

Certain prior year financial statement amounts have been reclassified to conform with the current year presentation.

HOST HOTELS & RESORTS, INC. AND SUBSIDIARIES NOTES TO CONDENSED CONSOLIDATED FINANCIAL STATEMENTS—(Continued)

2. **Property and Equipment**

Property and equipment consists of the following as of December 31:

	2009	2008
	(in	millions)
Land and land improvements	\$ 1,574	\$ 1,613
Buildings and leasehold improvements	11,502	11,502
Furniture and equipment	1,794	1,749
Construction in progress	104	174
	14,974	15,038
Less accumulated depreciation and amortization	(4,743)	(4,299)
	\$10,231	\$10,739

The aggregate cost of real estate for federal income tax purposes is approximately \$9,601 million at December 31, 2009.

During 2009, we recorded non-cash impairment charges totaling \$97 million of which \$66 million of impairment charges is included in depreciation and amortization and the remaining \$31 million of impairment charges is recorded in discontinued operations. See "Note 12—Fair Value Measurements."

3. Investments in Affiliates

We own investments in voting interest entities which we do not consolidate and, accordingly, are accounted for under the equity method of accounting. The debt of these affiliates is non-recourse to, and not guaranteed by, us. Investments in affiliates consists of the following:

		As of December 31, 2009							
	Ownership Interests		Dur <u>stment</u> (in n		Assets				
Asia Pacific Hospitality Venture Pte. Ltd.	25.0%	\$	_	\$ —	None				
HHR Euro CV	32.1%		137	1,032	Eleven hotels located in Europe				
HHR TRS CV	9.8%		1	5	Lease agreements for certain hotels owned by HHR Euro CV				
Tiburon Golf Ventures, L.P.	49.0%		15		36-hole golf club				
Total		\$	153	\$1,037					

			As of Decembe	er 31, 2008
	Ownership Interests	Our Investme	nt Debt (in millions)	Assets
Asia Pacific Hospitality Venture Pte. Ltd.	25.0%	\$ -	- \$	None
HHR Euro CV	32.1%	2	08 1,01	7 Eleven hotels located in Europe
HHR TRS CV	9.8%		1	5 Lease agreements for certain hotels owned by HHR Euro CV
CBM Joint Venture L.P.	3.6%		5 81	0 115 Courtyard hotels
Tiburon Golf Ventures, L.P.	49.0%		15 —	36-hole golf club
Total		\$ 22	29 \$1,83	

HOST HOTELS & RESORTS, INC. AND SUBSIDIARIES NOTES TO CONDENSED CONSOLIDATED FINANCIAL STATEMENTS—(Continued)

European Joint Venture

In March 2006, we formed a joint venture, HHR Euro CV, to acquire hotels in Europe (the "European joint venture"). We serve as the general partner for the European joint venture and have a 32.1% ownership interest (including our limited and general partner interests). The initial term of the European joint venture is ten years, subject to two one-year extensions with partner approval. As of December 31, 2009, five of the hotels owned by HHR Euro CV are leased to HHR TRS CV, an entity of which we also serve as a general partner and have a 9.8% ownership interest, including our general and limited partner interests. Due to the ownership structure and the non-Host limited partners' rights to cause the dissolution and liquidation of the European joint venture and HHR TRS CV at any time, they are not consolidated in our financial statements. As general partner, we earn a management fee based on the amount of equity commitments and equity investments. In 2009, 2008 and 2007, we recorded approximately \$6 million, \$6 million and \$5 million of management fees, respectively.

During 2008, we entered into three foreign currency forward purchase contracts totaling €60 million (approximately \$88 million) to hedge a portion of the foreign currency exposure resulting from the eventual repatriation of our net investment in the European joint venture. These derivatives are considered a hedge of the foreign currency exposure of a net investment in a foreign operation, and, in accordance with SFAS 133, are marked-to-market with changes in fair value recorded to accumulated other comprehensive income within the stockholders' equity portion of our balance sheet. We also evaluate counterparty credit risk in the calculation of the fair value of the derivatives. Changes in the fair value of the derivative instruments totaled \$(4) million and \$6 million in 2009 and 2008, respectively, and are included in other comprehensive income. The balance in accumulated other comprehensive income related to the foreign currency forward purchase contracts was \$2 million and \$6 million at December 31, 2009 and December 31, 2008, respectively.

Our unconsolidated investees assess impairment of real estate properties based on whether estimated undiscounted future cash flows from each individual property are less than book value. If a property is impaired, a loss is recorded for the difference between the fair value and net book value of the hotel. In 2008, we recognized a charge of approximately \$2 million related to the impairment of one such property in equity in earnings of affiliates. We also review our investments for other-than-temporary impairment based on the occurrence of any events that would indicate that the carrying amount of the investment exceeds its fair value on an other-than-temporary basis. During the second quarter of 2009, we recorded a non-cash impairment charge totaling \$34 million in equity in earnings (losses) of affiliates based on the difference between the estimated fair value of our investment and its carrying value. As of December 31, 2009, no further impairment was recorded. See "Note 12—Fair Value Measurements."

Asian Joint Venture

On March 25, 2008, we entered into a joint venture, structured as a Singapore Corporation that will explore investment opportunities in various markets throughout Asia, including China, Japan, Vietnam, and India, as well as in Australia (the "Asian joint venture"). We own a 25% interest in the joint venture, which has an initial term of seven years. Due to the ownership structure of the Asian joint venture and our partner's rights to cause the dissolution and liquidation of the joint venture, it is not consolidated in our financial statements. As of December 31, 2009, the Asian joint venture did not own any hotels.

CBM Joint Venture LP

CBM Joint Venture Limited Partnership ("CBM JV") owns 115 Courtyard by Marriott hotels, which are operated by Marriott International pursuant to long-term management agreements. On September 11, 2009, we

NOTES TO CONDENSED CONSOLIDATED FINANCIAL STATEMENTS—(Continued)

sold our remaining 3.6% limited partnership interest in CBM JV for approximately \$13 million and recorded the gain on property transaction of \$5 million, net of taxes. As a result of this transaction, we no longer have any ownership interest in CBM JV.

Other Investments

We own a 49% limited partner interest in Tiburon Golf Ventures, L.P., which owns the golf club surrounding The Ritz-Carlton, Naples Golf Resort. We also own minority interests in three partnerships that directly or indirectly own two hotels. The total carrying value of these partnerships is less than \$500,000, and we do not have any guarantees or commitments in relation to these partnerships.

Combined summarized balance sheet information as of December 31 for our affiliates follows:

	2009	2008
	(in m	illions)
Property and equipment, net	\$1,461	\$ 2,685
Other assets	175	482
Total assets	\$1,636	\$ 3,167
Debt	175 \$ 1,636 \$ 1,037	\$ 1,832
Other liabilities	212	376
Equity	387	959
Total liabilities and equity	\$1,636	\$ 3,167

Combined summarized operating results for our affiliates for the years ended December 31 follows:

	2009	<u>2008</u> (in millions)	2007
Total revenues	\$ 360	\$ 986	\$ 954
Operating expenses			
Expenses	(274)	(769)	(698)
Depreciation and amortization	(119)	(121)	(87)
Operating profit (loss)	(33)	96	169
Interest income	3	10	7
Interest expense	(53)	(118)	(103)
Net income (loss)	\$ (83)	\$ (12)	\$ 73

4. Debt

Debt consists of the following:

	mber 31, 2009	ember 31, 2008
Series K senior notes, with a rate of 7 1/8% due November 2013	\$ 725	\$ 725
Series M senior notes, with a rate of 7% due August 2012(1)	344	348
Series O senior notes, with a rate of 6 ³ /8% due March 2015	650	650
Series Q senior notes, with a rate of 6 3/4% due June 2016	800	800
Series S senior notes, with a rate of 67/8% due November 2014	498	497
Series T senior notes, with a rate of 9% due May 2017	387	—
2004 Exchangeable Senior Debentures, with a rate of 3 1/4% due April 2024	323	383
2007 Exchangeable Senior Debentures, with a rate of 2 ⁵ /8% due April 2027	484	533
2009 Exchangeable Senior Debentures, with a rate of $2 \frac{1}{2}$ due October 2029	316	
Senior notes, with rate of 10.0% due May 2012	7	7
Total senior notes	 4,534	 3,943
Mortgage debt (non-recourse) secured by \$1.5 billion and \$2.1 billion of real estate assets, with an average		
interest rate of 5.1% and 6.2% at December 31, 2009 and 2008, maturing through December 2023(1)(2)	1,217	1,436
Credit facility		410
Other	86	87
Total debt	\$ 5,837	\$ 5,876

During the first quarter of 2010, we redeemed the remaining \$346 million of the 7% Series M senior notes and repaid the \$124 million mortgage debt on the Atlanta Marriott Marquis.
 The assets securing mortgage debt represents the book value of real estate assets, net of accumulated depreciation. These amounts do not represent the current market value of the assets.

Senior Notes

General. Under the terms of our senior notes indenture, which includes our Exchangeable Senior Debentures, our senior notes are equal in right of payment with all of Host LP's unsubordinated indebtedness and senior to all subordinated obligations of Host LP. The face amount of our senior notes as of December 31, 2009 and 2008 was \$4.7 billion and \$4.0 billion, respectively. The senior notes balance as of December 31, 2009 and 2008 includes discounts of approximately \$145 million and \$89 million, respectively. The notes under our senior notes indenture are guaranteed by certain of our existing subsidiaries and are secured by pledges of equity interests in many of our subsidiaries. The guarantees and pledges ratably benefit the notes under our senior notes indenture, as well as our credit facility, certain other senior debt, and interest rate swap agreements and other hedging agreements, if any, with lenders that are parties to the credit facility. We pay interest on each series of our senior notes semi-annually in arrears at the respective annual rates indicated on the table above.

We had the following activities during 2009 and 2008:

On December 22, 2009, Host LP issued \$400 million of 2 1/2% Exchangeable Senior Debentures and received proceeds of \$391 million, net of underwriting fees and expenses (the "2009 Debentures"). The proceeds, along with available cash, were used to redeem the remaining \$346 million of the 7% Series M senior notes and to repay the \$124 million mortgage on the Atlanta Marriott Marquis in the first quarter of 2010. We separately account for the debt and equity portion of the debentures to reflect the

NOTES TO CONDENSED CONSOLIDATED FINANCIAL STATEMENTS—(Continued)

fair value of the liability component based on our non-convertible borrowing cost at the issuance date. Accordingly, we recorded the liability component of the debentures at a fair value of \$316 million which is based on an effective interest rate of 6.9% on December 16, 2009. We will amortize the resulting discount over the expected life of the debentures. See "2009 Exchangeable Senior Debentures" below.

- During 2009, we repurchased approximately \$74 million face amount of the 2 5/8% Exchangeable Senior Debentures (the "2007 Debentures") with a carrying value of \$68 million for \$66 million and recorded a gain of approximately \$2 million on the transactions. We have \$526 million face amount of the 2007 Debentures outstanding.
- On May 11, 2009, Host LP issued \$400 million of 9% Series T senior notes maturing May 15, 2017 and received net proceeds of approximately \$380 million after discounts and underwriting fees and expenses. Interest on the Series T notes is payable semi-annually in arrears on January 15 and July 15, beginning July 15, 2009. A portion of the proceeds were used to repay the \$200 million outstanding on the revolver portion of our credit facility and the outstanding \$135 million mortgage debt on the Westin Kierland Resort & Spa. The outstanding 9% Series T senior notes are equal in right of payment with all of our other senior notes.
- In the first quarter of 2009, we repurchased \$75 million face amount of the 3¹/4% Exchangeable Senior Debentures (the "2004 Debentures") with a carrying value of \$72 million for approximately \$69 million and recorded a gain on the repurchase of approximately \$3 million. We have \$325 million face amount of the 2004 Debentures outstanding.
- During the fourth quarter of 2008, we repurchased \$100 million face amount of the 2004 Debentures with a carrying value of \$96 million for approximately \$82 million and recorded a gain of approximately \$14 million.

The gains on the repurchased debentures are recorded in interest expense in the consolidated financial statements. We evaluated the fair value of the debt repurchased based on the fair value of the cash flows at the date of the repurchase discounted at risk adjusted rates. Based on this calculation, the fair value of the debt repurchased was generally greater than the conversion price; therefore, substantially all of the repurchase price was allocated to the debt portion of the debentures.

Restrictive Covenants. Under the terms of the senior notes indenture, our ability to incur indebtedness and pay dividends is subject to restrictions and the satisfaction of various conditions, including the achievement of an EBITDA-to-interest coverage ratio of at least 2.0x by Host LP. Furthermore, Host LP is able to make distributions to enable Host to pay dividends on its preferred stock under the senior notes indenture when our EBITDA-to-interest coverage ratio is above 1.7 to 1.0. This ratio is calculated in accordance with the terms of our senior notes indenture based on pro forma results for the four prior fiscal quarters giving effect to transactions such as acquisitions, dispositions and financings, as if they occurred at the beginning of the period. For example, under the terms of our senior notes indenture interest expense excludes items such as the gains and losses on the extinguishment of debt, deferred financing charges related to the senior notes or the credit facility, amortization of debt premiums or discounts that were recorded at acquisition of a loan to establish the debt at fair value and approximately \$27 million, \$30 million and \$25 million in 2009, 2008 and 2007, respectively, of non-cash interest expense related to our exchangeable debentures, all of which are included in interest expense on our consolidated statements of operations. Our subsidiaries are subject to the restrictive covenants (unless they are guarantors) and may engage in transactions to dispose of or encumber their assets or otherwise incur additional

NOTES TO CONDENSED CONSOLIDATED FINANCIAL STATEMENTS—(Continued)

indebtedness without complying with the restrictive covenants in the indenture. If we were to designate additional subsidiaries as unrestricted subsidiaries, neither the EBITDA generated by nor the interest expense allocated to these entities would be included in our ratio calculations. Other covenants limiting our ability to incur indebtedness and pay dividends include maintaining total indebtedness of less than 65% of adjusted total assets (using undepreciated real estate values) excluding intangible assets and secured indebtedness of less than 45% of adjusted total assets. So long as we maintain the required level of interest coverage and satisfy these and other conditions in the senior notes indenture, we may pay preferred or common dividends and incur additional debt under the senior notes indenture, including debt incurred in connection with an acquisition. In addition, even if we are below the coverage levels otherwise required to incur debt and pay dividends, we are still permitted to incur certain types of debt, including (i) credit facility debt, (ii) refinancing debt, (iii) up to \$300 million of mortgage debt whose proceeds would be used to repay debt under credit facility (and permanently reduce our ability to borrow under the credit facility by such amount), and (iv) up to \$100 million of other debt. Our senior notes indenture also imposes restrictions on customary matters, such as our ability to pay dividends on, redeem or repurchase our equity interests; make investments; permit payment or dividend restrictions on certain of our subsidiaries; sell assets; guarantee indebtedness; enter into transactions with affiliates; create certain liens; and sell certain assets or merge with or into other companies. Our senior notes indenture also imposes a requirement to maintain unencumbered assets (as defined in the indenture as undepreciated property value) of not less than 125% of the aggregate amount of senior note debt plus other debt not secured by mortgages. This coverage requirement must be maintaine

We are in compliance with all of our financial covenants under the senior notes indenture. The following table summarizes the financial tests contained in the senior notes indenture as of December 31, 2009:

	Actual Ratio	Covenant Requirement
Unencumbered assets tests	304%	Minimum ratio of 125%
Total indebtedness to total assets	34%	Maximum ratio of 65%
Secured indebtedness to total assets	6.7%	Maximum ratio of 45%
EBITDA-to-interest coverage ratio	2.5 x	Minimum ratio of 2.0x*

1.7x for preferred stock payments.

Exchangeable Debentures

We separately account for the liability and equity components of our exchangeable debentures to reflect the fair value of the liability component based on our non-convertible borrowing cost at the issuance date. Accordingly, for the 2009 Debentures, 2007 Debentures and 2004 Debentures (collectively, the "Debentures"), we record the liability components of the Debentures at fair value as of the date of issuance and amortize the resulting discount as an increase to interest expense over the expected life of the debt; however, there is no effect on our cash interest payments. We measured the fair value of the debt components of the 2009 Debentures, 2007 Debentures, 2007 Debentures, and 2004 Debentures at issuance based on effective interest rates of 6.9%, 6.5% and 6.8%, respectively. As a result, we attributed \$247 million of the proceeds received to the conversion feature of the Debentures. This amount represents the excess proceeds received over the fair value of the debt at the date of issuance and is included in additional paid-in capital on the condensed consolidated balance sheets. The following details the initial allocations between the debt and equity components of the debentures, net of the original issue discount, based on the effective interest rate at the time of issuance, as well as the debt balances at December 31, 2009:

	Date Issued	Initial Face <u>Amount</u>	Initial Liability Value	Initial Equity Value	Outs 12/	Amount tanding at 31/2009 illions)	V	Carrying alue at 31/2009	Disco	nortized ount at 1/2009
2009 Debentures	12/22/2009	\$ 400	\$ 316	\$ 82	\$	400	\$	316	\$	84
2007 Debentures	3/23/2007	600	502	89		526		484		42
2004 Debentures	3/16/2004	500	413	76		325		323		2
Total		\$1,500	\$1,231	\$ 247	\$	1,251	\$	1,123	\$	128

Interest expense recorded for the Debentures for the periods presented consists of the following (in millions):

	2009	2008	2007
Contractual interest expense (cash)	\$26	\$32	\$28
Non-cash interest expense due to discount amortization	27	30	25
Total interest expense	\$53	62	53

2009 Exchangeable Senior Debentures. On December 22, 2009, Host LP issued \$400 million of 2 ¹/2 % exchangeable senior debentures and received proceeds of \$391 million, net of underwriting fees and expenses. The 2009 Debentures mature on October 15, 2029 and are equal in right of payment with all of our other senior notes. Interest is payable quarterly in arrears on January 15, April 15, July 15 and October 15 of each year beginning on January 15, 2010. We can redeem for cash all, or part of, the 2009 Debentures at any time on or after October 20, 2015 upon 15 days notice at a redemption price of 100% of the principal amount plus accrued interest. Holders have the right to require us to repurchase the 2009 Debentures on October 15, 2015, October 15, 2019 and October 15, 2024 for cash equal to 100% of the principal amount plus accrued interest. Holders may exchange their 2009 Debentures prior to maturity under certain conditions, including at any time at which the closing sale price of our common stock is more than 130% of the exchange price per share for at least 20 of 30 consecutive trading days during certain periods or any time up to two days prior to the date on which the debentures have been called for redemption. On exchange, we must deliver cash, shares or a combination thereof at our option in an amount equal to the exchange value (which is the applicable exchange rate multiplied by the average exchange price of our common shares). The exchange rate at December 31, 2009 was 71.0101 shares of our common stock per \$1,000 principal amount of debentures, which is equivalent to an exchange price of

NOTES TO CONDENSED CONSOLIDATED FINANCIAL STATEMENTS—(Continued)

\$14.08 per share of Host common stock, or approximately 28 million shares. The exchange rate may be adjusted under certain circumstances, including the payment of common dividends. The 2009 Debentures are not currently exchangeable.

2007 Exchangeable Senior Debentures. On March 23, 2007, Host LP issued \$600 million of 25/8% 2007 Debentures and received proceeds of \$589 million, net of underwriting fees and expenses and original issue discount. During 2009, we repurchased approximately \$74 million face amount of the 2007 Debentures for approximately \$66 million. As of December 31, 2009, we have \$526 million face amount of the 2007 Debentures that remain outstanding. The 2007 Debentures mature on April 15, 2027 and are equal in right of payment with all of our other senior notes. Interest is payable quarterly in arrears on January 15, April 15, July 15 and October 15 of each year beginning on July 15, 2007. Holders have the right to require us to repurchase the 2007 Debentures on April 15, 2012, April 15, 2017 and April 15, 2022 for cash equal to 100% of the principal amount plus accrued interest. Holders may exchange their 2007 Debentures prior to maturity under certain conditions, including when the closing sale price of Host's common stock is more than 130% of the exchange price per share for at least 20 of 30 consecutive trading days during certain periods or any time up to two days prior to the date on which the debentures have been called for redemption. On exchange, we must deliver cash in an amount equal to not less than the lower of the exchange value (which is the applicable exchange rate multiplied by the average price of our common shares) and the aggregate principal amount of the 2007 Debentures to be exchanged, and, at our option, shares, cash or a combination thereof for any excess above the principal value. We can redeem for cash all, or part of, the 2007 Debentures at any time on or after April 20, 2012 upon 15 days notice at a redemption price of 100% of the principal amount plus accrued interest. If we elect to redeem the debentures and the exchange value exceeds the cash redemption price, we would expect holders to elect to exchange their debentures at the exchange value described above rather than receive the cash redemption price. The exchange rate at December 31, 2009 was 32.0239 shares of our common stock per \$1,000 principal amount of debentures, which is equivalent to an exchange price of \$31.23 per share of Host common stock. The exchange rate may be adjusted under certain circumstances including the payment of common dividends exceeding \$.20 per share in any given quarter.

2004 Exchangeable Senior Debentures. On March 16, 2004, Host LP issued \$500 million of $3^{1}_{4}\%$ 2004 Debentures and received net proceeds of \$484 million, net of discounts, underwriting fees and expenses. During 2008 and 2009, we repurchased \$175 million face amount of the 2004 Debentures with a carrying value of \$168 million for approximately \$151 million and recorded gains on repurchase of approximately \$17 million. As of December 31, 2009, \$325 million of the 2004 Debentures remain outstanding. The outstanding 2004 Debentures mature on April 15, 2024 and are equal in right of payment with all of our other senior notes. Interest is payable quarterly in arrears on January 15, April 15, July 15 and October 15 of each year. Holders have the right to require us to repurchase the 2004 Debentures on April 15, 2010, April 15, 2014 and April 15, 2019 for cash equal to 100% of the principal amount. Holders may exchange their 2004 Debentures prior to maturity under certain conditions, including at any time at which the closing sale price of our common stock is more than 120% of the exchange price per share, for at least 20 of 30 consecutive trading days during certain periods or any time up to two days prior to the date on which the debentures have been called for redemption. The exchange rate at December 31, 2009 was 65.3258 shares for each \$1,000 of principal amount of the 2004 Debentures, or a total of approximately 21 million shares (which is equivalent to an exchange price of \$15.31 per share). The exchange rate is adjusted for certain circumstances, including the payment of common dividends. We can redeem for cash all, or part of, the 2004 Debentures at any time subsequent to April 19, 2009 upon 30 days notice at the applicable redemption price as set forth in the indenture. If we elect to redeem the debentures and the exchange value exceeds the cash redemption price, we would expect holders to elect to exchange their debentures for stock rather than receive the cash redemption price.

NOTES TO CONDENSED CONSOLIDATED FINANCIAL STATEMENTS—(Continued)

Authorization for Senior Notes and Exchangeable Debentures Repurchase

In May 2009, our Board of Directors authorized us to repurchase up to \$750 million of senior notes and exchangeable debentures. We may purchase senior notes and exchangeable debentures through open market purchases, privately negotiated transactions, tender offers or, in some cases, through the early redemption of such securities pursuant to their terms. Repurchases of debt, if any, will depend on prevailing market conditions, our liquidity requirements, contractual restrictions and other factors. Any refinancing or retirement before the maturity date would affect earnings as a result of the payment of any applicable call premiums and the acceleration of previously deferred financing costs. In February of 2010, this program was terminated with \$680 million of remaining capacity, and a new \$400 million program was authorized. This new program includes the ability to repurchase senior notes, exchangeable debentures, mortgage debt and preferred stock.

Credit Facility

On May 25, 2007, we entered into a second amended and restated bank credit facility with Deutsche Bank AG New York Branch, as Administrative Agent, Bank of America, N.A., as Syndication Agent, Citicorp North America Inc., Société Générale and Calyon New York Branch, as Co-Documentation Agents and certain other agents and lenders. The credit facility provides aggregate revolving loan commitments in the amount of \$600 million. During any period in which our leverage ratio equals or exceeds 7.0x, new borrowings are limited to such amount as does not cause the aggregate outstanding principal amount under the credit facility to exceed \$300 million. The credit facility also includes subcommitments for (i) the issuance of letters of credit in an aggregate amount of \$10 million and (ii) loans in certain foreign currencies in an aggregate amount of \$300 million, (A) \$150 million of which may be loaned to certain of our Canadian subsidiaries in Canadian Dollars and (B) \$300 million of which may be loaned to us in Pounds Sterling and Euros. The credit facility has an initial scheduled maturity of September 2011. We have an option to extend the maturity for an additional year if certain conditions are met as of September 2011. These conditions include the payment of a fee to the lenders, that no default or event of default exists and maintaining a leverage ratio below 6.75x. Subject to certain conditions, we also have the option to increase the amount of the facility by up to \$190 million to the extent that any one or more lenders, whether or not currently party to the credit facility, commits to be a lender for such amount.

In the second quarter of 2008, we entered into a \$210 million term loan under the credit facility. The term loan bore interest at LIBOR plus 175 basis points, with a LIBOR floor of 2.25%. In the third quarter of 2009, we repaid the entire \$210 million term loan. In September 2008, we also borrowed \$200 million under the revolver portion of our credit facility at a rate of LIBOR plus 65 basis points based on our leverage. During the second quarter of 2009, we repaid the \$200 million outstanding on the revolver portion of our credit facility. Based on our leverage at December 31, 2009, we have \$600 million available under our credit facility.

The obligations under the credit facility are guaranteed by certain of our existing subsidiaries and are currently secured by pledges of equity interests in many of our subsidiaries. The pledges are permitted to be released in the event that certain conditions are satisfied, including the requirement that our leverage ratio falls below 6.0x for two consecutive fiscal quarters. As a result of having satisfied such conditions, currently we are not required to pledge our equity interests in any newly acquired or formed subsidiary, and at our election, we may obtain a release of all existing pledges for so long as our leverage ratio continues to be below 6.0x. The guarantees and pledges ratably benefit our credit facility, as well as the notes outstanding under our senior notes indenture and interest rate swap agreements and other hedging agreements with lenders that are parties to the credit facility.

Financial Covenants. The credit facility contains covenants concerning allowable leverage, fixed charge coverage and unsecured interest coverage. Due to the decline in operations during the year, our unsecured

NOTES TO CONDENSED CONSOLIDATED FINANCIAL STATEMENTS—(Continued)

interest coverage ratio and fixed charge coverage ratio have declined and our leverage ratio has increased relative to year end 2008. We are permitted to make borrowings and maintain amounts outstanding under the credit facility so long as our leverage ratio is not in excess of 7.25x and our unsecured coverage ratio is not less than 1.75x. If our leverage ratio equals or exceeds 7.0x, new borrowings are limited to such amount as does not cause the aggregate outstanding principal amount of the credit facility to exceed \$300 million. However, to the extent our borrowings under the credit facility revolver exceed \$300 million on the date that our leverage ratio exceeds 7.0x, we are not required to repay the excess for one year. The financial covenants for the credit facility do not apply when there are no borrowings under the credit facility. Hence, so long as there are no amounts outstanding, we would not be in default if we do not satisfy the financial covenants and we do not lose the potential to draw under the credit facility in the future if we were ever to come back into compliance with the financial covenants. These calculations are performed in accordance with our credit facility based on pro forma results for the prior four fiscal quarters giving effect to transactions such as acquisitions, dispositions and financings as if they occurred at the beginning of the period. For example, under the terms of the credit facility, amortization of debt premiums or discounts that were recorded at acquisition of a loan to establish the debt at fair value and approximately \$27 million, \$30 million and \$25 million in 2009, 2008 and 2007, respectively, of interest expense recorded as a result of the adoption of a new accounting pronouncement relating to our exchangeable debentures, all of which are included in interest expense on our consolidated statements of operations. Additionally, total debt used in the calculation of our leverage ratio is based on a "net debt" concept under which cash and cash equivalents in excess

We are in compliance with all of our financial covenants under the credit facility. The following table summarizes the financial tests contained in the credit facility as of December 31, 2009:

	Actual Ratio	Covenant Requirement			
			2009	2010	2011
Leverage ratio	5.3x	Maximum ratio of:	7.25x	7.25x	7.25x
Fixed charge coverage ratio	1.7x	Minimum ratio of:	1.05x	1.10x	1.15x
Unsecured interest coverage ratio(a)	2.7x	Minimum ratio of:	1.75x	1.75x	1.75x

(a) If at any time our leverage ratio is above 7.0x, our minimum unsecured interest coverage ratio will lower to 1.5x.

Interest and Fees. We pay interest on revolver borrowings under the credit facility at floating rates plus a margin that is set with reference to our leverage ratio. In the case of LIBOR borrowings in U.S. Dollars, as well as Euros and Pounds Sterling denominated borrowings, the rate of interest ranges from 65 basis points to 150 basis points over LIBOR. We also have the option to pay interest based on the higher of the overnight Federal Funds Rate plus 50 basis points and the Prime Lending Rate, plus, in both cases, the applicable spread ranging from 0 to 50 basis points. Based on our leverage ratio at December 31, 2009 of 5.3x, we can borrow at a rate of LIBOR plus 90 basis points or Prime plus 0 basis points. To the extent that amounts under the credit facility remain unused, we pay a quarterly commitment fee on the unused portion of the loan commitment of 10 to 15 basis points, depending on our average revolver usage during the applicable period.

Other Covenants. The credit facility contains restrictive covenants on customary matters. Certain covenants become less restrictive at any time that our leverage ratio falls below 6.0x. In particular, at any time that our leverage ratio is below 6.0x, we will not be subject to limitations on capital expenditures, and the limitations on acquisitions, investments and dividends contained in the credit facility will be superseded by the generally less restrictive corresponding covenants in our senior notes indenture. Additionally, the credit facility's restrictions on incurrence of debt and the payment of dividends are generally consistent with our senior notes

NOTES TO CONDENSED CONSOLIDATED FINANCIAL STATEMENTS—(Continued)

indenture. These provisions, under certain circumstances, limit debt incurrence to debt incurred under the credit facility or in connection with a refinancing, and limit dividend payments to those necessary to maintain our tax status as a REIT.

Mortgage Debt

All of our mortgage debt is recourse solely to specific assets except for environmental liabilities, fraud, misapplication of funds and other customary recourse provisions. As of December 31, 2009, we have 12 assets that are secured by mortgage debt with an average interest rate of 5.1% that mature between 2011 and 2023. As of December 31, 2009, we are in compliance with the covenants under all of our mortgage debt obligations.

We had the following mortgage debt issuances and repayments since January 2008. Interest for our mortgage debt is payable on a monthly basis:

Transaction Date		Property	Rate	Maturity Date	Amount
Issuances					
March	2009	JW Marriott, Washington, D.C.(1)	7.50%	4/2/2013	\$ 120
June	2008	Orlando World Center Marriott(2)	3.74%	7/1/2011	300
Repayments/Defeasance					
February	2010	Atlanta Marriott Marquis	7.4%	2/11/2023	124
September	2009	Westin Kierland Resort & Spa	5.08%	9/1/2009	135
July	2009	San Diego Marriott Hotel & Marina	8.45%	7/1/2009	173
March	2009	The Westin Indianapolis	9.214%	3/11/2022	34
December	2008	Scottsdale Marriott McDowell Mountains	6.08%	12/1/2008	34
June	2008	Orlando World Center Marriott	7.48%	6/12/2008	208

(1) The JW Marriott, Washington, D.C. mortgage debt has a floating interest rate of LIBOR plus 600 basis points, with a LIBOR floor of 1.5%. The interest rate shown reflects the rate in effect at December 31, 2009. Additionally, we have the right to extend the maturity for an additional one-year period, subject to certain conditions. In addition, as required by the loan agreement, we entered into an interest rate cap agreement which caps the LIBOR rate at 3% through the life of the loan.

The Orlando World Center Marriott mortgage loan has a floating rate of interest of LIBOR plus 350 basis points. The interest rate shown reflects the rate in effect at December 31, 2009. The loan may be extended in whole or in part, at our option, for two one-year periods, subject to certain conditions. We anticipate that the property will have sufficient funds to cover debt service and all operating requirements in 2010. However, based on the December 31, 2009 debt service coverage ratio, the loan agreement requires that we deposit excess cash flow generated by the hotel into a lender restricted escrow.

Interest Rate Derivative Instruments

We have entered into several derivatives to manage our exposures to risks associated with changes in interest rates. None of our derivatives have been entered into for trading purposes. See Note 12 – Fair Value Measurements.

Aggregate Debt Maturities

Aggregate debt maturities at December 31, 2009 are as follows (in millions):

2010, including the \$470 million of debt repaid in the first quarter of 2010(1)	\$ 804
2011(2)	430
2012	541
2013	842
2014	972
Thereafter	2,389
	5,978
Unamortized (discounts) premiums, net	(142)
Capital lease obligations	1
	\$5,837

During the first quarter of 2010, we redeemed \$346 million face amount of our Series M senior notes and repaid the \$124 million mortgage debt on Atlanta Marriott Marquis. The debt maturing in 2011 includes the \$300 million mortgage loan on the Orlando World Center Marriott, which can be extended, in whole or in part for two one-year periods at our option, subject to (1)(2)achieving a certain debt coverage ratio and other conditions

Interest

The following are included in interest expense for the years ended December 31, (in millions):

	<u>2009(1)</u>	2008	<u>2007(2)</u>
Interest expense	\$ 379	\$375	\$ 444
Amortization of debt premiums/discounts, net(3)	(31)	(33)	(27)
Amortization of deferred financing costs	(12)	(12)	(13)
Non-cash gains/(losses) on debt extinguishments	2	14	(5)
Interest expense reclassified to discontinued operations			3
Change in accrued interest	(11)	(4)	(1)
Interest paid(4)	\$ 327	\$340	(1) \$ 401

(1)

Interest expense and interest paid for 2009 is net of \$7 million received in connection with the 2007 defeasance of \$514 million in collateralized mortgage-backed securities. Interest expense and interest paid for 2007 include prepayment premiums of \$40 million in 2007. No significant prepayment premiums were paid in 2009 or 2008. Primarily represents the amortization of the debt discount, which is non-cash interest expense, on our Debentures established at the date of issuance. See "—Exchangeable Debentures." Does not include capitalized interest of \$5 million, \$10 million, and \$10 million during 2009, 2008 and 2007, respectively.

(2) (3) (4)

Amortization of property and equipment under capital leases totaled \$1 million for 2009 and \$2 million for both 2008 and 2007 and is included in depreciation and amortization on the accompanying consolidated statements of operations.

5. Stockholders' Equity

We have authorized 1,050 million shares of common stock, with a par value of \$0.01 per share, of which 646.3 million and 525.3 million were outstanding as of December 31, 2009 and 2008, respectively. Fifty million shares of no par value preferred stock are authorized, with 4.0 million shares outstanding as of December 31, 2009 and 2008.

Issuances

On April 29, 2009, we issued 75,750,000 shares of common stock at \$6.60 per share and received net proceeds of approximately \$480 million, after underwriting discounts and commissions and transaction expenses.

On August 19, 2009, we entered into a Sales Agency Financing Agreement with BNY Mellon Capital Markets, LLC, through which we may issue and sell, from time to time, shares of common stock having an aggregate offering price of up to \$400 million. During 2009, we issued approximately 28 million shares of common stock through this program at an average price of approximately \$10.27 per share for net proceeds of approximately \$287 million. We may continue to sell shares of common stock under this program from time to time based on market conditions, although we are not under obligation to sell any shares.

On December 22, 2009, Host LP issued the 2009 Debentures for proceeds of \$391 million, net of underwriting fees and expenses. We separately account for the debt and equity portion of the debentures to reflect the fair value of the liability component based on our non-convertible borrowing cost at the issuance date. The excess proceeds received over the fair value of the liability are allocated to the equity component of the debentures. Accordingly, we allocated \$82 million to the equity portion of the 2009 Debentures upon their issuance. See Note 4, "Debt."

Dividends

On September 14, 2009, Host announced that its Board of Directors authorized a special dividend of \$0.25 per share of common stock of Host, which was paid on December 18, 2009 to holders of record as of November 6, 2009. The dividend was paid with cash or with shares of common stock, at the election of the stockholder. In order to comply with Host's remaining REIT taxable income distribution requirements for the year ended December 31, 2008, while retaining capital and maintaining maximum financial flexibility, Host's Board of Directors determined that the cash component of the dividend (other than cash paid in lieu of fractional shares) would not exceed 10% in the aggregate. As a result, we issued 13.4 million shares of Host common stock valued at \$140 million on December 18, 2009, and paid cash in the amount of \$16 million, for a total dividend of \$156 million.

The table below presents the amount of common and preferred dividends declared per share as follows:

	2009	2008	2007
Common stock	\$.25	\$.65	\$1.00
Class E preferred stock 8 ⁷ / ₈ %	2.22	2.22	2.22

Stock Repurchase

During 2008, the Company's Board of Directors authorized a program to repurchase up to \$500 million of common stock and equity-related securities. These securities may be purchased in the open market or through private transactions, depending on market conditions. During 2008, the Company repurchased 6.5 million shares valued at approximately \$100 million. The shares repurchased constitute authorized but unissued shares.

Additionally, as part of this program, we repurchased \$175 million face amount of the Debentures in the fourth quarter of 2008 and the first quarter of 2009, for approximately \$151 million. See Note 4, "Debt." This program was terminated in the third quarter of 2009 and no additional common shares or equity related securities have been repurchased as part of this program. At the time of termination, there was \$249 million left under the Board's authorization for future repurchases.

Preferred Stock

We currently have one class of publicly-traded preferred stock outstanding: 4,034,300 shares of 8 7/8% Class E preferred stock. Holders of the preferred stock are entitled to receive cumulative cash dividends at 8 7/8% per annum of the \$25.00 per share liquidation preference, which are payable quarterly in arrears. After June 2, 2009, we have the option to redeem the Class E preferred stock for \$25.00 per share, plus accrued and unpaid dividends to the date of redemption. The preferred stock ranks senior to the common stock. The preferred stockholders generally have no voting rights. Accrued preferred dividends at December 31, 2009 and 2008 were approximately \$2 million.

6. Income Taxes

We elected to be taxed as a REIT effective January 1, 1999, pursuant to the U.S. Internal Revenue Code of 1986, as amended. In general, a corporation that elects REIT status and meets certain tax law requirements regarding the distribution of its taxable income to its stockholders as prescribed by applicable tax laws and complies with certain other requirements (relating primarily to the nature of its assets and the sources of its revenues) is generally not subject to federal and state income taxation on its operating income distributed to its stockholders. In addition to paying federal and state income taxes on any retained income, we are subject to taxes on "built-in-gains" resulting from sales of certain assets. Additionally, our taxable REIT subsidiaries are subject to federal, state and foreign income tax. The consolidated income tax provision or benefit includes the income taxes incurred by Host and Host LP and foreign income taxes incurred by Host LP, as well as each of their respective subsidiaries.

Where required, deferred income taxes are accounted for using the asset and liability method. Under this method, deferred income taxes are recognized for temporary differences between the financial reporting bases of assets and liabilities and their respective tax bases and for operating loss, capital loss and tax credit carryovers based on enacted tax rates expected to be in effect when such amounts are realized or settled. However, deferred tax assets are recognized only to the extent that it is more likely than not that they will be realized based on consideration of available evidence, including future reversals of existing taxable temporary differences, future projected taxable income and tax planning strategies.

Total deferred tax assets and liabilities at December 31, 2009 and 2008 are as follows (in millions):

	2009	2008
Deferred tax assets	\$108	<u>2008</u> \$110
Less: Valuation allowance	(37)	(28)
Subtotal	71	82
Deferred tax liabilities	(17)	(66)
Net deferred tax asset	<u>\$ 54</u>	\$ 16

NOTES TO CONDENSED CONSOLIDATED FINANCIAL STATEMENTS—(Continued)

We have recorded a 100% valuation allowance of approximately \$36 million against the net deferred tax asset related to the net operating loss and asset tax credit carryovers as of December 31, 2009 with respect to our hotel in Mexico. There is a \$1 million valuation allowance against the deferred tax asset related to the net operating loss and capital loss carryovers as of December 31, 2009 with respect to our hotels in Canada. The net increase in the valuation allowance for the year ending December 31, 2009 and December 31, 2008 was approximately \$9 million and \$3 million, respectively. We expect that all net operating loss and alternative minimum tax credit carryovers for U.S. federal income tax purposes to be realized. The primary components of our net deferred tax asset were as follows (in millions):

	2009	2008
Accrued related party interest	\$—	<u>2008</u> \$5
Net operating loss and capital loss carryovers	59	65
Alternative minimum tax credits	3	3
Property and equipment	(4)	(3)
Investments in domestic and foreign affiliates	(11)	(60)
Prepaid revenue	46	37
Purchase accounting items	(2)	(3)
Subtotal	91	44
Less: Valuation allowance	(37)	(28)
Net deferred tax asset	\$ 54	\$ 16

At December 31, 2009, we have aggregate gross domestic and foreign net operating loss, capital loss and tax credit carryovers of approximately \$169 million. We have deferred tax assets related to these loss and tax credit carryovers of approximately \$62 million, with a valuation allowance of approximately \$37 million. Our net operating loss carryovers expire through 2027, and our foreign capital loss carryovers have no expiration period. Our domestic alternative minimum tax credits have no expiration period and our foreign asset tax credits expire through 2017.

Our U.S. and foreign income (loss) from continuing operations before income taxes was as follows (in millions):

	2009	2008	2007
U.S. income (loss)	\$(274)	\$369	\$504
Foreign income (loss)	(13)	8	31
Total	\$(287)	\$377	\$535

The (benefit) provision for income taxes for continuing operations consists of (in millions):

	2009	2008	2007
Current—Federal	\$ (7)	\$	\$—
—State	2	2	3
—Foreign	4	3	7
	(1)	5	10
Deferred—Federal	(33)	(11)	(8)
—State	(7)	2	
—Foreign	2	1	1
	(38)	(8)	(7)
Income tax (benefit) provision—continuing operations	\$(39)	<u>\$ (3)</u>	<u>\$3</u>

NOTES TO CONDENSED CONSOLIDATED FINANCIAL STATEMENTS—(Continued)

The total (benefit) provision for income taxes, including the amounts associated with discontinued operations, was (\$39) million, (\$3) million and \$3 million in 2009, 2008 and 2007, respectively.

The differences between the income tax (benefit) provision calculated at the statutory U.S. federal income tax rate of 35% and the actual income tax (benefit) provision recorded each year for continuing operations are as follows (in millions):

	2009	2008	2007
Statutory federal income tax provision (benefit)—continuing operations	\$(100)	\$ 132	<u>2007</u> \$ 187
Nontaxable (income) loss of Host REIT—continuing operations	60	(143)	(195)
State income tax provision, net	(3)	2	2
Uncertain tax positions provision (benefit)	(7)	2	1
Foreign income tax provision	11	4	8
Income tax (benefit) provision—continuing operations	\$ (39)	\$ (3)	\$3

Cash paid for income taxes, net of refunds received, was \$5 million in 2009 and \$7 million in each of 2008 and 2007.

Current accounting literature prescribes a recognition threshold and measurement attribute for the financial statement recognition and measurement of a tax position taken in a tax return. We must determine whether it is "more-likely-than-not" that a tax position will be sustained upon examination, including resolution of any related appeals or litigation processes, based on the technical merits of the position. Once it is determined that a position meets the more-likely-than-not recognition threshold, the position is measured at the largest amount of benefit that is greater than 50% likely of being realized upon settlement to determine the amount of benefit to recognize in the financial statements. This accounting standard applies to all tax positions related to income taxes. A reconciliation of the beginning and ending amount of unrecognized tax benefits is as follows (in millions):

	2009	2008
Balance at January 1	\$13	\$ 11
Reductions due to expiration of certain statutes of limitation	(7)	—
Other increases (decreases)	(1)	2
Balance at December 31	\$ 5	\$ 13

All of such amount, if recognized, would impact our reconciliation between the income tax provision (benefit) calculated at the statutory federal income tax rate of 35% and the actual income tax provision (benefit) recorded each year. In 2009, we recognized an income tax benefit of \$7 million relating to the reduction of previously accrued income taxes after an evaluation of the exposure items and the expiration of the related statutes of limitation. No such amount was recognized in 2007 or 2008.

It is reasonably possible that the total amount of unrecognized tax benefits will decrease within 12 months of the reporting date due to the expiration of certain statutes of limitation. An estimate of the range of such possible decrease is zero to \$.5 million. As of December 31, 2009, the tax years that remain subject to examination by major tax jurisdictions generally include 2006-2009.

We recognize interest accrued related to unrecognized tax benefits in interest expense and penalties in operating expenses. During each of the years ended December 31, 2009, 2008 and 2007, we recognized approximately \$0.1 million of interest expense related to the unrecognized tax benefits. We had approximately \$0.5 million and \$0.4 million of interest accrued at December 31, 2009, and 2008, respectively.

7. Leases

Hotel Leases

We lease substantially all of our hotels (the "Leases") to a wholly owned subsidiary that qualifies as a taxable REIT subsidiary due to federal income tax restrictions on a REIT's ability to derive revenue directly from the operation and management of a hotel.

Hospitality Properties Trust Relationship. In a series of related transactions in 1995 and 1996, we sold and leased back 53 Courtyard by Marriott ("Courtyard") properties and 18 Residence Inn by Marriott ("Residence Inn") properties to Hospitality Properties Trust ("HPT"). These leases, which are accounted for as operating leases and are included in the table below, have initial terms expiring between 2010 and 2012 and are renewable at our option. Minimum rent payments are \$59 million annually for the Courtyard properties and \$21 million annually for the Residence Inn properties, and additional rent based upon sales levels are payable to HPT under the terms of the leases.

In 1998, we sublet the HPT properties (the "Subleases") to separate sublessee subsidiaries of Barceló Crestline Corporation (the "Sublessee"), subject to the terms of the applicable HPT lease. The term of each Sublease expires simultaneously with the expiration of the initial term of the HPT lease to which it relates and automatically renews for the corresponding renewal term under the HPT lease, unless either we or the Sublessee elect not to renew the Sublease provided, however, that neither party can elect to terminate fewer than all of the Subleases in a particular pool of HPT properties (one for the Courtyard properties and one for the Residence Inn properties). Rent payable by the Sublessee under the Subleases consists of the minimum rent payable under the HPT lease, with any excess being retained by us. Rent payable under the subleases is guaranteed by the parent of the subtenants up to a maximum of approximately \$21.6 million for the Courtyard leases, of which approximately \$6.7 million has been funded through December 31, 2009. To the extent the parent of the subtenants fails to perform or fully funds its guarantee obligation, we will be responsible for funding any rent shortfalls to HPT. At the expiration of these leases, HPT will return our initial security deposit of approximately \$67 million, plus additional cash collateral of approximately \$7.8 million. We gave notice that we will terminate the lease on the 18 Residence Inn properties effective December 31, 2010, at which time we expect our \$17 million security deposit will be returned by HPT. In 2010, we also intend to give notice that we will terminate the lease on the 53 Courtyard by Marriott properties effective December 31, 2012.

Other Lease Information

As of December 31, 2009, all or a portion of 35 of our hotels are subject to ground leases, generally with multiple renewal options, all of which are accounted for as operating leases. For lease agreements with scheduled rent increases, we recognize the lease expense on a straight-line basis over the term of the lease. Certain of these leases contain provisions for the payment of contingent rentals based on a percentage of sales in excess of stipulated amounts. Additionally, the rental payments under one lease are based on real estate tax assessments. We also have leases on facilities used in our former restaurant business, some of which we subsequently subleased. These leases and subleases contain one or more renewal options, generally for five or ten-year periods. The restaurant leases are accounted for as operating leases. Our lease activities also include leases entered into by our hotels for various types of equipment, such as computer equipment, vehicles and telephone systems. Equipment leases are accounted for as either operating or capital leases depending on the characteristics of the

NOTES TO CONDENSED CONSOLIDATED FINANCIAL STATEMENTS—(Continued)

particular lease arrangement. Equipment leases that are characterized as capital leases are classified as furniture and equipment and are depreciated over the life of the lease. The amortization charge applicable to capitalized leases is included in depreciation expense in the accompanying consolidated statements of operations.

The following table presents the future minimum annual rental commitments required under non-cancelable leases for which we are the lessee as of December 31, 2009. Minimum payments for the operating leases have not been reduced by aggregate minimum sublease rentals from restaurants and the Sublessee of approximately \$7 million and \$198 million, respectively, payable to us under non-cancelable subleases.

	Capital <u>Leases</u> (in millio	Operating Leases
2010	\$ 1	\$ 143
2011	1	119
2012	—	115
2013	_	52
2014	—	49
Thereafter		1,005
Total minimum lease payments	2	\$ 1,483
Less: amount representing interest		
Present value of minimum lease payments	\$ 2	

We remain contingently liable on certain leases relating to our former restaurant business. Such contingent liabilities aggregated \$20 million as of December 31, 2009. However, management considers the likelihood of any material funding related to these leases to be remote.

Rent expense is included in other property-level expenses line item and consists of (in millions):

	2009	2008	2007
Minimum rentals on operating leases	\$122	\$121	\$120
Additional rentals based on sales	23	39	39
Rental payments based on real estate tax assessments	19		
Less: sublease rentals	(83)	(90)	(92)
	\$ 81	\$ 70	\$ 67

8. Employee Stock Plans

We maintain two stock-based compensation plans, the Comprehensive Stock and Cash Incentive Plan (the "2009 Comprehensive Plan"), whereby we may award to participating employees (i) restricted shares of our common stock, (ii) options to purchase our common stock and (iii) deferred shares of our common stock and the employee stock purchase plan (ESPP). At December 31, 2009, there were approximately 19.2 million shares of common stock reserved and available for issuance under the 2009 Comprehensive Plan.

We recognize costs resulting from our share-based payment transactions in our financial statements over their vesting periods. We classify share-based payment awards granted in exchange for employee services as either equity awards or liability awards. The classification of our restricted stock awards as either an equity

NOTES TO CONDENSED CONSOLIDATED FINANCIAL STATEMENTS—(Continued)

award or a liability award is based upon cash settlement options. Equity awards are measured based on the fair value on the date of grant. Liability classified awards are re-measured to fair value each reporting period. The value of all restricted stock awards, less estimated forfeitures, is recognized over the period during which an employee is required to provide service in exchange for the award—the requisite service period (usually the vesting period). No compensation cost is recognized for awards for which employees do not render the requisite service. All restricted stock awards to senior executives outstanding as of December 31, 2009 have been classified as liability awards, primarily due to settlement features that allow the recipient to have a percentage of the restricted stock awards withheld to meet tax requirements in excess of the statutory minimum withholding. Restricted stock awards to our other employees, including upper-middle management, have been classified as equity awards as these awards do not have this optional tax withholding feature.

On May 14, 2009, our stockholders approved the 2009 Comprehensive Plan, which authorized 25 million shares that can be issued for stock-based compensation to employees and directors. Shares described below that were granted after this date were issued under this plan. We granted 4.8 million restricted shares to senior executives that vest in 2010 and 2011 and 1.0 million stock options under this plan. We also granted 0.2 million restricted shares to other employees at a per share price of \$10.40.

Prior to the adoption of the 2009 Comprehensive Plan, we granted 2.4 million restricted shares and 0.4 million stock options to senior executives that had a requisite service period through December 31, 2009. These shares were granted under our previous 1997 Comprehensive Stock and Cash Incentive Plan (the "1997 Comprehensive Plan", which is not in effect as of December 31, 2009. We also granted 0.2 million restricted shares to upper-middle management during 2009 through the 1997 Comprehensive Plan.

During 2009, 2008 and 2007, we recorded compensation expense of approximately \$20.5 million, \$2.8 million and \$4.4 million, respectively. Shares granted in 2009, 2008 and 2007 totaled 9.0 million, 0.3 million and 0.1 million, respectively, while 2.2 million, 0.3 million and 0.3 million vested during those years. Approximately 6.5 million shares are unvested as of December 31, 2009 with a weighted average fair value of \$6.86.

Senior Executive Restricted Stock

During the 2009, we granted shares to senior executives that vested through year end 2011 in three annual installments (the "2009 – 2011 Plan"). Vesting for these shares is determined based on (1) personal performance based on the achievement of specific management business objectives or (2) market performance based on the achievement of total shareholder return on a relative basis. These awards are considered liability awards; therefore we recognize compensation expense over the requisite period based on the fair value of the award at the balance sheet date. The fair value of the personal performance awards are based on management's estimate of shares that will vest during the requisite service period at the balance sheet market rate. The fair value of the awards that vest based on market performance is estimated using a simulation or Monte Carlo method. For the purpose of the simulation at year end 2009, we assumed a volatility of 82.0%, which is calculated based on the volatility of our stock price over the last three years, a risk-free interest rate of 1.70%, which reflects the yield on a 3-year Treasury bond, and stock betas of 1.075 and 1.38 compared to the Lodging composite index and the REIT composite index, respectively, based on three years of historical price data. The number of shares issued is adjusted for forfeitures.

The majority of shares that vested in 2009 were granted on February 5, 2009 under the 1997 Comprehensive Plan. Approximately 1.2 million shares were granted that vest based on the satisfaction of personal performance goals set by each individual executive, of which approximately 0.9 million shares vested during 2009. Approximately 0.6 million shares were granted that vest based on the achievement of total shareholder return on

NOTES TO CONDENSED CONSOLIDATED FINANCIAL STATEMENTS—(Continued)

a relative basis compared to the NAREIT index, of which approximately 87.5%, or, 0.6 million shares, vested during 2009. Approximately 0.6 million shares were granted that vest based on the achievement of total shareholder return in comparison to eight other lodging companies, of which none vested during 2009. The 0.6 million shares that did not vest based on the achievement of market conditions are still outstanding and may be earned based on our cumulative relative market performance for the period from January 1, 2009 through December 31, 2011.

The majority of shares that vest in 2010 and 2011 were granted on August 25, 2009 under the 2009 Comprehensive Plan. Approximately 2.3 million shares were granted that vest based on the satisfaction of personal performance goals set by each individual executive. Approximately 1.2 million shares were granted that vest based on the achievement of total shareholder return on a relative basis compared to the NAREIT index. Approximately 1.2 million shares were granted that vest based on the achievement of total shareholder return in comparison to eight other lodging companies.

During the first quarter of 2006, we granted shares to senior executives that vested through year end 2008 in three annual installments (the "2006—2008 Plan"). The plan concluded as of December 31, 2008 and all shares were either vested or forfeited. Vesting for these shares was determined both on continued employment and market performance based on the achievement of total shareholder return on an absolute and relative basis. Approximately 110,000 shares that vested as of December 31, 2008 were issued on February 5, 2009. There are no shares outstanding under this plan as of December 31, 2009.

We made an additional grant of shares to senior executives in February 2006 ("2006 supplemental grant"). Twenty-five percent of this award vested immediately and was expensed on the date of grant, while the remaining 75% vested over a three-year period that began in February 2006 based on continued employment. Approximately 94,000 shares that vested as of February 2009 were issued on February 9, 2009. We recognized compensation expense from January 1, 2009 through February 9, 2009 based on the market price at February 9, 2009. There are no shares outstanding under this plan as of December 31, 2009.

During 2009, 2008 and 2007, we recorded compensation expense of approximately \$19 million, \$2 million and \$3 million respectively, related to the restricted stock awards to senior executives. Based on the valuation criteria above, the total unrecognized compensation cost that relates to nonvested restricted stock awards at December 31, 2009 was approximately \$40 million, which, if earned, will be recognized over the weighted average of one year. The following table is a summary of the status of our senior executive plans for the three years ended December 31, 2009. The fair values for the awards below are based on the fair value at the respective transaction dates, as the awards are classified as liability awards.

	2009			2008		2007			
	Shares (in millions)	Fair ' (per s	Value hare)	Shares (in millions)	Value share)	Shares (in millions)		[•] Value share)	
Balance, at beginning of year	.1	\$	7	1.5	\$ 7	2.4	\$	19	
Granted	7.2		9	.2	18	—		—	
Vested(1)	(1.6)		11	(.3)	10	(.2)		24	
Forfeited/expired	(.1)		7	(1.3)		(.7)		8	
Balance, at end of year	5.6	\$	7	.1	\$ 7	1.5	\$	7	
Issued in calendar year(1)	.1	\$	7	.1	\$ 15	.6	\$	25	

(1) Shares that vest at December 31 of each year are issued to the employees in the first quarter of the following year, although the requisite service period is complete. Accordingly, the 0.1 million shares issued in 2009 include shares vested at December 31, 2008, after adjusting for shares withheld to meet employee tax requirements. The shares withheld for employee tax requirements were valued at \$0.6 million, \$1.6 million and \$13.3 million, for 2009, 2008 and 2007, respectively.

NOTES TO CONDENSED CONSOLIDATED FINANCIAL STATEMENTS—(Continued)

Upper Middle Management and Broad-Based Restricted Stock Issuances

We maintain a restricted stock program for our upper-middle management. Vesting for these shares is determined based on continued employment and, accordingly, we recognize compensation expense on a straight-line basis over the service period of three years. Additionally, in August 2009, we issued restricted shares to eligible employees in a broad-based issuance. These shares vest over a two-year period.

We recorded compensation expense related to these shares of \$1.4 million, \$1.1 million and \$1.6 million during 2009, 2008 and 2007, respectively. The total unrecognized compensation cost, measured on the grant date, that relates to nonvested restricted stock awards at December 31, 2009 was approximately \$1.4 million, which, if earned, will be recognized over the weighted average remaining service period of one year. The following table is a summary of the status of our upper-middle management plan for the three years ended December 31, 2009. The fair values for the awards below are based on the fair value at the grant date of the respective awards, which is equal to the market value on such date, as the awards are classified as equity awards.

	2009	9		2008		2007			
	Shares (in thousands)	Fair Value (per share)		Shares (in thousands)	Value share)	Shares (in thousands)		Value share)	
Balance, at beginning of year	14	\$	17	20	\$ 28	22	\$	20	
Granted	331		7	51	17	66		28	
Vested(1)	(144)		2	(53)	21	(64)		25	
Forfeited/expired	(24)		6	(4)	20	(4)		25	
Balance, at end of year	177	\$	9	14	\$ 17	20	\$	28	
Issued in calendar year(1)	77	\$	10	41	\$ 21	45	\$	22	

(1) Shares that vest at December 31 of each year are issued to the employees in the first quarter of the following year, although the requisite service period is complete. Accordingly, the 77,000 shares issued in 2009 include the shares vested at December 31, 2008, after adjusting for shares withheld to meet employee tax requirements. The shares withheld for employee tax requirements were valued at \$0.1 million for 2009 and were immaterial for 2008 and 2007.

Employee Stock Options

As part of the 2009 Comprehensive Plan, we granted 1.4 million stock options during the year. The options expire ten years after the grant date. Vesting for these shares is based on continuing employment. The fair value of the stock options was estimated on the date of grant based on a Simulation/Monte Carlo method. During 2009, 464,000 of the options were issued under the 1997 Comprehensive Plan that vested on December 31, 2009. These options were valued assuming a volatility of 49.7%, an average dividend of 5%, and an average risk free interest rate of 2.06%. The remaining 931,000 options, which vest in two equal installments in 2010 and 2011, were granted under the 2009 Comprehensive Plan. These options were valued assuming a volatility of 57%, an average dividend of 5% and an average risk free interest rate of 2.24%.

On December 31, 2009, approximately 464,000 of the options vested and we recorded approximately \$0.8 million in compensation expense for these options in 2009. No other options were granted between December 2002 and December 2008. The following table summarizes the stock option grants during the year.

			Weighted			
	Weighted		Average	Unrecognized		
	Shares	Average Grant Date		Compensation		
Date	(in millions)	Option Price	Fair Value	Expense		
2/5/2009	.5	\$ 5.08	\$ 1.73	\$ —		
5/14/2009	.9	8.19	3.21	3.0		
	1.4	\$ 7.16	\$ 2.72			

The following table is a summary of the status of our stock option plans that have been approved by our stockholders. We do not have stock option plans that have not been approved by our stockholders.

	2009)	200	8	2007		
	Shares (in millions)			Weighted Average Exercise Price	Shares (in millions)	Weighted Average Exercise Price	
Balance, at beginning of year	.2	\$ 8	.4	\$ 7	.7	\$ 6	
Granted	1.4	7	—	—	—	—	
Exercised	(.1)	8	(.2)	7	(.3)	5	
Forfeited/expired	—		—	—	—	—	
Balance, at end of year	1.5	\$ 7	.2	\$8	.4	\$ 7	
Options exercisable at year-end	.5		.2		.4		

The following table summarized the information about stock options at December 31, 2009.

		Options Outstanding	Options Ex	ercisable	
		Weighted Average	Weighted Average		Weighted Average
Dense (Encoder Drive	Shares	Remaining	Exercise	Shares	Exercise
Range of Exercise Prices	(in millions)	Life	Price	(in millions)	Price
\$4-6	.5	9	\$ 5.08	.4	\$ 5.08
7 - 9	1	9	8.16	.1	7.82
Total	1.5			.5	

Employee Stock Purchase Plan

Under the terms of the employee stock purchase plan ("ESPP"), eligible employees may purchase common stock through payroll deductions at 90% of the lower of market value at the beginning or end of the plan period and is therefore compensatory under SFAS 123R. Effective January 1, 2008, we updated the plan so that shares vested on a calendar quarter basis and employees made their purchase options on a quarterly basis. Prior to 2008, the shares vested on an annual basis. We record compensation expense for the employee stock purchase plan based on the fair value of the employees' purchase rights, which is estimated using an option-priced model. The compensation expense reflected in net income was not material for all periods presented.

9. Profit Sharing and Postemployment Benefit Plans

We contribute to defined contribution plans for the benefit of employees meeting certain eligibility requirements and electing participation in the plans. The discretionary amount to be matched by us is determined annually by the Board of Directors. We provide medical benefits to a limited number of retired employees meeting restrictive eligibility requirements. Our recorded liability for this obligation is not material. Payments for these items were not material for the three years ended December 31, 2009.

10. Discontinued Operations

We disposed of one hotel in the first quarter of 2010 (which is classified as held-for-sale on our consolidated balance sheet as of December 31, 2009), six hotels in 2009, two hotels in 2008 and nine hotels in 2007. The 2009 dispositions include one hotel for which our ground lease expired in 2009 and, in connection therewith, the hotel

NOTES TO CONDENSED CONSOLIDATED FINANCIAL STATEMENTS—(Continued)

will revert back to the ground lessor in 2010. The operations for these hotels are included in discontinued operations on the accompanying statements of operations. The following table summarizes the revenues, income before taxes, and the gain on dispositions, net of tax, of the hotels which have been reclassified to discontinued operations, which includes assets held for sale and the results of sold hotels prior to their disposition in the consolidated statements of operations for the periods presented (in millions):

	2009	2008	2007
Revenues	\$ 58	\$156	\$212
Income before taxes	(37)	11	40
Gain on disposals, net of tax	26	24	164

11. Gain on Insurance Settlement

Eight of our properties sustained damage from hurricanes during 2005. Two of these properties, the New Orleans Marriott and the Fort Lauderdale Marina Marriott, had extensive damage that required us to temporarily close all or part thereof. Property damage was \$37 million. Our insurance coverage for the properties entitles us to receive recoveries for damage as well as payments for business interruption. During 2007, we received property insurance proceeds of \$38 million and recorded a gain on property insurance proceeds of \$22 million. Gains on property insurance proceeds represent proceeds received in excess of the insurance receivable, which receivable represents the book value of the damaged assets that were written-off. All gains resulting from insurance proceeds are recognized at the point in time that all contingencies are resolved. We did not receive any property insurance proceeds in 2009 or 2008.

During 2008 and 2007, we also recorded a gain on business interruption insurance proceeds of \$7 million and \$36 million, respectively, related to hurricanes in those years. We did not receive any business interruption insurance proceeds in 2009.

12. Fair Value Measurements

We have adopted the provisions under GAAP for both recurring and non-recurring fair value measurements. Our recurring fair value measurements consist of the valuation of our derivative instruments, which may or may not be designated as accounting hedges. Non-recurring fair value measurements during 2009 consisted of the impairment of four of our hotel properties and an other-than-temporary impairment of our investment in the European joint venture.

In evaluating the fair value of both financial and non-financial assets and liabilities, GAAP outlines a valuation framework and creates a fair value hierarchy that distinguishes between market assumptions based on market data (observable inputs) and a reporting entity's own assumptions about market data (unobservable inputs). The requirements are intended to increase the consistency and comparability of fair value measurements and the related disclosures. Fair value is defined as the price that would be received to sell an asset or paid to transfer a liability at the measurement date in an orderly transaction (an exit price). Assets and liabilities are measured using inputs from three levels of the fair value hierarchy, as defined by GAAP. The three levels are as follows:

Level 1—Inputs are quoted prices (unadjusted) in active markets for identical assets or liabilities that we have the ability to access at the measurement date. An active market is defined as a market in which transactions occur with sufficient frequency and volume to provide pricing on an ongoing basis.

Level 2—Inputs include quoted prices in active markets for similar assets and liabilities, quoted prices for identical or similar assets or liabilities in markets that are not active (markets with few transactions), inputs other than quoted prices that are observable for the asset or liability (i.e., interest rates, yield curves, etc.), and inputs that derived principally from or corroborated by observable market data correlation or other means.

NOTES TO CONDENSED CONSOLIDATED FINANCIAL STATEMENTS—(Continued)

Level 3—Unobservable inputs reflect our assumptions about the pricing of an asset or liability when observable inputs are not available.

The following table details the fair value of our financial assets and liabilities that are required to be measured at fair value on a recurring basis, as well as when non-recurring fair value measurements that we completed during 2009 due to the impairment of non-financial assets.

			Fair Value at Measurement Date Using							
	Dece	lance at mber 31, 2009	in A Mar Identi	ed Prices Active kets for cal Assets evel 1)	Obs Ir	cant Other ervable puts evel 2)	Unob In	nificant servable puts evel 3)	Gains	(Losses)
Fair Value Measurements on a Recurring Basis:										
Interest rate swap derivatives(1)	\$	(1.0)	\$	—	\$	(1.0)	\$	—	\$	(1.0)
Interest rate cap derivative		1.8				1.8				0.3
Forward currency purchase contracts(1)(2)		1.7		_		1.7				(4.4)
Fair Value Measurements on a Non-recurring										
Basis:										
Impaired hotel properties held and used(3)		78		_		73		5		(66)
Impaired hotel properties sold(3)		_		_		35				(31)
Other-than-temporary impairment of investment(3)		138		_		_		125		(34)

(1) These derivative contracts have been designated as hedging instruments under GAAP.

(2) As described below, our forward currency purchase contracts were entered into in 2008. At December 31, 2008, these contracts had a value of \$6.1 million based on Level 2 inputs as described in the fair value hierarchy.

(3) The fair value measurements are as of the measurement date of the impairment and may not reflect the book value as of December 31, 2009.

Interest rate swap derivatives. During 2009, we entered into three interest rate swap agreements for a notional amount totaling \$300 million related to The Ritz-Carlton, Naples and Newport Beach Marriott Hotel & Spa mortgage loan in the amount of \$300 million. We entered into the derivative instruments to hedge changes in the fair value of the fixed-rate mortgage that occur as a result of changes in the 3-month LIBOR rate. As a result, we will pay a floating interest rate equal to the 3-month LIBOR plus a spread which ranges from 2.7% to 3.2%, as opposed to the fixed rate of 5.531%, on the notional amount of \$300 million through March 1, 2014. We have designated these derivatives as fair value hedges. The derivatives are valued based on the prevailing market yield curve on the date of measurement. We also evaluate counterparty credit risk in the calculation of the fair value of the swaps. As of December 31, 2009, we recorded a liability of \$1 million related to the fair value of the swaps. At the same time, we record the change in the fair value of the underlying debt due to change in the 3-month LIBOR rate as a reduction to the carrying amount of the debt, or \$.7 million, at December 31, 2009. The difference between the change in the fair value of the swap and the change in the fair value in the underlying debt is considered the ineffective portion of the hedging relationship. We recognized a loss of \$.3 million related to the ineffective portion of the hedging relationship in 2009.

Interest Rate Cap Derivative. In connection with the mortgage debt secured by the JW Marriott, Washington, D.C., we entered into an interest rate cap agreement which caps the LIBOR rate at 3% through the life of the loan. At December 31, 2009, the variable interest rate on the loan was 7.5% and the fair value of the cap was \$1.8 million. The interest rate cap is valued based on the prevailing market yield curve on the date of

NOTES TO CONDENSED CONSOLIDATED FINANCIAL STATEMENTS—(Continued)

measurement. We also evaluate counterparty credit risk in the calculation of the fair value of the cap. We recognized a gain of \$.3 million based on the changes in the fair value of the derivative during the year. Changes in the fair value of these instruments are recorded in gain on foreign currency and derivatives on the consolidated statements of operations.

Foreign Currency Forward Purchase Contracts. During 2008, we entered into three foreign currency forward purchase contracts totaling \in 60 million (approximately \$88 million) to hedge a portion of the foreign currency exposure resulting from the eventual repatriation of our net investment in the European joint venture. Under these transactions, we will sell the Euro amount, and receive the U.S. Dollar amount on the forward purchase date. These derivatives are considered a hedge of the foreign currency exposure of a net investment in a foreign operation and are marked-to-market with changes in fair value recorded to accumulated other comprehensive income within the equity portion of our balance sheet. The forward purchase contracts are valued based on the forward yield curve of the Euro to U.S. Dollar forward exchange rate on the date of measurement. We also evaluate counterparty credit risk in the calculation of the fair value of the swaps. The following table summarizes our three foreign currency purchase contracts (in millions):

		saction Iount	saction 10unt	Forward	A	r Value As of nber 31,	Chan Fair V	
Transaction Date		Euros	ollars	Purchase Date		009	2009	2008
February 2008	€	30	\$ 43	August 2011	\$	(.1)	\$(1.8)	\$1.7
February 2008		15	22	February 2013		.7	(1.2)	1.9
May 2008		15	23	May 2014		1.1	(1.4)	2.5
Total	€	60	\$ 88		\$	1.7	\$(4.4)	\$6.1

Impairment of Hotel Properties. During 2009, we reviewed our hotel portfolio for impairment and identified several properties that may be sold prior to the end of their previously estimated useful lives or that had current or projected operating losses or other events or circumstances indicating a reduction in value or change in intended use. Properties exhibiting these characteristics were tested for impairment based on management's estimate of expected future undiscounted cash flows from operations and sale during our expected remaining hold period. The fair value of these properties was determined based on either a discounted cash flow analysis or negotiated sales price. Based on these assessments, we recorded non-cash impairment charges totaling \$97 million for 2009 of which \$66 million is included in depreciation and amortization and the remaining \$31 million in discontinued operations.

Other-than-temporary impairment of investment. During 2009, we determined that our investment in the European joint venture was impaired based on the reduction of distributable cash flows from the joint venture, which has been caused primarily by a decline in cash flows generated by the properties. We believe this impairment to be other-than-temporary as defined by GAAP because the time period over which the joint venture may be able to improve operations such that our investment would be fully recoverable is constrained by the remaining life of the joint venture. As a result, during the second quarter we recorded a non-cash impairment charge totaling \$34 million in equity in earnings (losses) of affiliates based on the difference between our investment's estimated fair value and its carrying value. As of December 31, 2009, we determined that our investment was not impaired.

Fair Value of Other Financial Assets and Liabilities. Although permitted under GAAP, we did not elect the fair measurement option for any of our other financial assets or liabilities. Notes receivable and other financial assets are valued based on the expected future cash flows discounted at risk-adjusted rates. Valuations for secured debt and our credit facility are determined based on the expected future payments discounted at risk-

NOTES TO CONDENSED CONSOLIDATED FINANCIAL STATEMENTS—(Continued)

adjusted rates. Senior notes and the Exchangeable Senior Debentures are valued based on quoted market prices. The fair values of financial instruments not included in this table are estimated to be equal to their carrying amounts. The fair value of certain financial assets and liabilities and other financial instruments are shown below:

	2009		200)8
	Carrying Amount	Fair <u>Value</u> (in mi	Carrying <u>Amount</u> llions)	Fair Value
Financial assets				
Notes receivable	\$ 11	\$ 11	\$ 12	\$ 12
Financial liabilities				
Senior notes	3,411	3,473	3,027	2,297
Exchangeable Senior Debentures	1,123	1,246	916	743
Credit facility			410	378
Mortgage debt and other, net of capital leases	1,302	1,269	1,522	1,501

Notes receivable and other financial assets are valued based on the expected future cash flows discounted at risk-adjusted rates. Valuations for secured debt and our credit facility are determined based on the expected future payments discounted at risk-adjusted rates. Senior notes and the Exchangeable Senior Debentures are valued based on quoted market prices. The fair values of financial instruments not included in this table are estimated to be equal to their carrying amounts.

13. Relationship with Marriott International

We have entered into various agreements with Marriott, including the management of approximately 60% of our hotels, financing for joint ventures or partnerships, including our JW Marriott Hotel, Mexico City, Mexico and certain limited administrative services.

In 2009, 2008 and 2007, we paid Marriott \$105 million, \$178 million and \$197 million, respectively, in hotel management fees and approximately \$1 million, in franchise fees for each of 2009, 2008 and 2007. Included in the management fees are amounts paid to The Ritz-Carlton Hotel Company, LLC (Ritz-Carlton), Courtyard Management Corporation and Residence Inn Management Corporation.

We enter into negotiations with Marriott from time to time in order to secure mutually beneficial modifications to the terms of management agreements on an individual or portfolio-wide basis, most typically in connection with repositioning projects or substantial capital investments at our properties. We negotiated amendments to various management agreements with Marriott in 2005 and agreed, among other matters, to waive performance termination tests through the end of fiscal year 2009, to modify certain extension tests which condition the manager's ability to renew the management agreements, and to extend certain contracts for ten additional years. As part of this negotiation, Marriott agreed to make cash payments to us, over time, to reduce an existing cap on the costs and expenses related to chain services that are provided on a centralized basis, as well as to establish a cap on certain other costs, to provide us with an incentive to increase our capital expenditures at the hotels through 2008, to waive certain deferred management fees, and to modify the incentive management fee on certain contracts. We agreed to use a portion of Marriott's cash payments for brand reinvestment projects at various hotels in our portfolio.

14. Hotel Management Agreements and Operating and License Agreements

Our hotels are subject to management agreements under which various operators, including Marriott, Ritz-Carlton, Hyatt, Swissôtel, Hilton, Four Seasons, Fairmont and Starwood, operate our hotels in exchange for the payment of a management fee. The agreements generally provide for both base and incentive management fees

NOTES TO CONDENSED CONSOLIDATED FINANCIAL STATEMENTS—(Continued)

that are based on hotel sales and operating profit, respectively. As part of the management agreements, the manager furnishes the hotels with certain chain services which are generally provided on a central or regional basis to all hotels in the manager's hotel system. Chain services include central training, advertising and promotion, national reservation systems, computerized payroll and accounting services, and such additional services as needed which may be more efficiently performed on a centralized basis. Costs and expenses incurred in providing such services are allocated among the hotels managed, owned or leased by the manager on a fair and equitable basis. In addition, our managers will generally have a guest rewards program which will be charged to all of the hotels that participate in the program.

We are obligated to provide the manager with sufficient funds, generally 5% of revenue generated at the hotel, to cover the cost of (a) certain non-routine repairs and maintenance to the hotels which are normally capitalized; and (b) replacements and renewals to the hotels' furniture, fixtures and equipment. Under certain circumstances, we will be required to establish escrow accounts for such purposes under terms outlined in the agreements.

Marriott International

As of December 31, 2009, 65 of our hotels were subject to management agreements under which Marriott or one of their subsidiaries manages the hotels, generally for an initial term of 15 to 20 years with one or more renewal terms at the option of Marriott. Marriott typically receives a base fee of three percent of gross revenues and incentive management fees generally equal to 20% of operating profit after we have received a priority return. We have the option to terminate certain management agreements if specified performance or extension thresholds are not satisfied. A single agreement may be canceled under certain conditions, although such cancellation will not trigger the cancellation of any other agreement.

Additionally, while most of our management agreements are not terminable prior to their full term, we have negotiated rights with respect to 18 specified Marriott-branded hotels to terminate management agreements in connection with the sale of these hotels, subject to certain limitations, including the number of agreements that can be terminated per year, limitations measured by EBITDA, and limitations requiring that a significant part of such hotels maintain the Marriott brand affiliation. The described termination rights may be exercised without payment of a termination fee, except for one of the specified hotels wherein a termination fee is required if it does not maintain the Marriott brand affiliation.

We have a franchise agreement with Marriott for one hotel. Pursuant to the franchise agreement, we pay a franchise fee based on a percentage of room sales and food and beverage sales, as well as certain other fees for advertising and reservations. Franchise fees for room sales are approximately six percent of sales, while fees for food and beverage sales are approximately three percent of sales. The franchise agreement has a term of 30 years.

Ritz-Carlton

As of December 31, 2009, we hold management agreements with Ritz-Carlton, a wholly-owned subsidiary of Marriott, to manage nine of our hotels. These agreements have an initial term of 15 to 25 years with one or more renewal terms at the option of Ritz-Carlton. Base management fees vary from two to five percent of sales and incentive management fees, if any, are generally equal to 20% of available cash flow or operating profit, after we have received a priority return as defined in the agreements.

Starwood

As of December 31, 2009, 21 of our hotels are subject to operating and license agreements with Starwood, under which Starwood operates the hotels, for an initial term of 20 years, with two renewal terms of 10 years

NOTES TO CONDENSED CONSOLIDATED FINANCIAL STATEMENTS—(Continued)

each. Starwood receives compensation in the form of a base fee of 1% of annual gross operating revenues, and an incentive fee of 20% of annual gross operating profit, after we have received a priority return of 10.75% on our purchase price and other investments in the hotels.

The license agreements address matters relating to the subject brand, including rights to use service marks, logos, symbols and trademarks, such as those associated with Westin, Sheraton, W, Luxury Collection and St. Regis, as well as matters relating to compliance with certain standards and policies and (including through other agreements in the case of certain hotels) the provision of certain system program and centralized services. The license agreements have an initial term of 20 years each, with two renewal terms of 10 years each at the option of the licensor. Licensors receive compensation in the form of license fees of 5% of room sales and 2% of food and beverage sales.

We have termination rights relating to the operating agreements on 11 specified hotels upon the sale of those hotels. Such termination rights are currently active with respect to two of such hotels. With respect to one of those hotels, we have the limited right to also terminate one license agreement annually and, in February 2010, we disposed of this hotel. With respect to nine of the 11 specified hotels, we have the right beginning in 2016 to sell 35% of such hotels (measured by EBITDA), not to exceed two hotels annually, free and clear of the existing operating agreement over a period of time without the payment of a termination fee. With respect to any termination of an operating agreement on sale, the proposed purchaser would need to meet the requirements for transfer under the applicable license agreement.

Other Managers

As of December 31, 2009, we also hold management agreements with hotel management companies such as Hyatt, Hilton, Four Seasons and Fairmont for 15 of our hotels. These agreements generally provide for an initial term of 10 to 20 years, with renewal terms at the option of either party or, in some cases, the hotel management company of up to an additional one to 15 years. The agreements generally provide for payment of base management fees equal to one to four percent of sales. These agreements also provide for incentive management fees generally equal to 10 to 30 percent of available cash flow, operating profit, or net operating income, as defined in the agreements, after we have received a priority return.

15. Geographic and Business Segment Information

We consider each one of our hotels to be an operating segment, none of which meets the threshold for a reportable segment. We also allocate resources and assess operating performance based on individual hotels. All of our other real estate investment activities (primarily our leased hotels and office buildings) are immaterial and meet the aggregation criteria, and thus, we report one segment: hotel ownership. Our foreign operations consist of four properties located in Canada, two properties located in Chile and one property located in Mexico. There were no intersegment sales during the periods presented. The following table presents revenues and long-lived assets for each of the geographical areas in which we operate (in millions):

	2	2009		2008		2007	
	Revenues	Property and Equipment, net	Revenues	Property and Equipment, net	Revenues	Property and Equipment, net	
United States	\$ 4,020	\$ 10,013	\$ 4,961	\$ 10,541	\$ 5,078	\$ 10,358	
Canada	96	135	119	123	117	140	
Chile	25	53	32	45	27	57	
Mexico	17	30	27	30	27	33	
Total	\$ 4,158	\$ 10,231	\$ 5,139	\$ 10,739	\$ 5,249	\$ 10,588	

NOTES TO CONDENSED CONSOLIDATED FINANCIAL STATEMENTS—(Continued)

16. Guarantees and Contingencies

We have certain guarantees which consist of commitments we have made to third parties for leases or debt that are not recognized in our consolidated financial statements due to various dispositions, spin-offs and contractual arrangements, but that we have agreed to pay in the event of certain circumstances including default by an unrelated party. We consider the likelihood of any material payments under these guarantees to be remote. The guarantees are listed below:

- We remain contingently liable for rental payments on certain divested non-lodging properties. These primarily represent certain divested restaurants that were sold subject to our guarantee of the future rental payments. The aggregate amount of these future rental payments is approximately \$20 million as of December 31, 2009.
- In 1997, we owned Leisure Park Venture Limited Partnership, which owns and operates a senior living facility. We spun-off the partnership to
 Barceló Crestline Corporation, formerly Crestline Capital Corporation, in the REIT conversion, but we remain obligated under a guarantee of interest
 and principal with regard to \$14.7 million of municipal bonds issued by the New Jersey Economic Development Authority through their maturity in
 2027. However, to the extent we are required to make any payments under the guarantee, we have been indemnified by Barceló Crestline
 Corporation, who, in turn, is indemnified by the current owner of the facility.
- In connection with the sale of two hotels in January 2005, we remain contingently liable for the amounts due under the respective ground leases. The
 future minimum lease payments are approximately \$13 million through the full term of the leases, including renewal options. We believe that any
 liability related to these ground leases is remote, and in each case, we have been indemnified by the purchaser of the hotel.
- In connection with the Starwood acquisition, we have three properties with environmental liabilities, primarily asbestos in non-public areas of the properties, for which we have recorded the present value of the liability, or approximately \$2.7 million, in accordance with FIN 47 "Accounting for Conditional Asset Retirement Obligations". The amount is based on management's estimate of the timing and future costs to remediate the liability. We will record the accretion expense over the period we intend to hold the hotel or until the item is remediated.

17. Legal Proceedings

On February 8, 2010, we received an adverse jury verdict in a trial in the 166th Judicial District Court of Bexar County, Texas involving the sale of land encumbered by a ground lease for the San Antonio Marriott Rivercenter hotel. The jury found that we intentionally interfered with the attempted sale by Keystone-Texas Property Holding Corporation of the land under the San Antonio Marriott Rivercenter and slandered title to the property. The jury awarded damages that range from \$42 million to \$56 million, including statutory interest, as well as exemplary damages on the latter claim. The verdict is not yet final and is subject to post-trial motions. Based on the range of possible outcomes, we accrued an additional potential litigation loss of approximately \$41 million in the fourth quarter consistent with generally accepted accounting principles, which is included in corporate expenses on the consolidated statements of operations. We believe that a number of legal rulings decided by the trial court were in error and had an adverse effect on the jury's verdict. We intend to vigorously pursue these issues in post trial motions and, if necessary, on appeal.



18. Quarterly Financial Data (unaudited)

	2009			
	First Quarter	Second Quarter	Third Quarter	Fourth Quarter
		millions, except		
Revenues	\$ 865	\$1,055	\$ 907	\$1,331
Operating profit (loss)	19	58	(8)	30
Income (loss) from continuing operations	(55)	(57)	(67)	(68)
Income (loss) from discontinued operations	(5)	(12)	9	(4)
Net loss	(60)	(69)	(58)	(72)
Net loss attributable to Host Hotels & Resorts	(59)	(68)	(55)	(71)
Net loss available to common stockholders	(61)	(70)	(57)	(73)
Basic income (loss) per common share:				
Continuing operations	(.11)	(.10)	(.11)	(.11)
Discontinued operations	(.01)	(.02)	.02	(.01)
Net loss	(.12)	(.12)	(.09)	(.12)
Diluted income (loss) per common share:				
Continuing operations	(.11)	(.10)	(.11)	(.11)
Discontinued operations	(.01)	(.02)	.02	(.01)
Net loss	(.12)	(.12)	(.09)	(.12)

	2008			
	First Quarter	Second Quarter	Third Quarter	Fourth Quarter
		millions, except		
Revenues	\$1,033	\$1,375	\$1,131	\$1,600
Operating profit	134	271	117	217
Income from continuing operations	63	176	28	112
Income (loss) from discontinued operations		17	19	(1)
Net income	63	193	47	111
Net income attributable to Host Hotels & Resorts, Inc.	54	183	47	109
Net income available to common stockholders	52	181	45	107
Basic earnings per common share:				
Continuing operations	.10	.32	.05	.20
Discontinued operations	—	.03	.04	—
Net income	.10	.35	.09	.20
Diluted earnings per common share:				
Continuing operations	.10	.31	.05	.18
Discontinued operations	—	.03	.04	
Net income	.10	.34	.09	.18

The sum of the basic and diluted earnings per common share for the four quarters in all years presented differs from the annual earnings per common share due to the required method of computing the weighted average number of shares in the respective periods.

Item 9. Changes in and Disagreements with Accountants on Accounting and Financial Disclosure

None.

Item 9A. Controls and Procedures

Disclosure Controls and Procedures

Under the supervision and with the participation of our management, including Host's Chief Executive Officer and Chief Financial Officer, we have evaluated the effectiveness of our disclosure controls and procedures pursuant to Exchange Act Rule 13a-15(b) as of the end of the period covered by this report. Based on that evaluation, Host's Chief Executive Officer and Chief Financial Officer have concluded that these disclosure controls and procedures were effective to provide reasonable assurance that information required to be disclosed by us in reports we file or submit under the Exchange Act is (1) recorded, processed, summarized and reported within the time periods specified in the Securities and Exchange Commission's rules and forms and (2) is accumulated and communicated to our management, including Host's Chief Executive Officer and Chief Financial Officer, as appropriate to allow timely decisions regarding required disclosures.

Internal Control over Financial Reporting

Management is responsible for establishing and maintaining adequate internal control over financial reporting for the company. With the participation of Host's Chief Executive Officer and Chief Financial Officer, management conducted an evaluation of the effectiveness of our internal control over financial reporting as of December 31, 2009 based on the Internal Control—Integrated Framework issued by the Committee of Sponsoring Organizations of the Treadway Commission. Based on this evaluation, management concluded that our internal control over financial reporting was effective as of December 31, 2009. There were no changes in our internal control over financial reporting during the quarter ended December 31, 2009 that have materially affected, or are reasonably likely to materially affect, our internal control over financial reporting.

Our independent registered public accounting firm, KPMG LLP, has issued an attestation report on the effectiveness of our internal control over financial reporting, which appears in Item 8 of this report.

Item 9B. Other Information

None.

PART III

Certain information called for by Items 10-14 is incorporated by reference from Host's 2010 Annual Meeting of Stockholders Notice and Proxy Statement (to be filed pursuant to Regulation 14A not later than 120 days after the close of our fiscal year).

Item 10. Directors, Executive Officers and Corporate Governance

The information required by this item with respect to directors is incorporated by reference to the section of Host's definitive Proxy Statement for its 2010 Annual Meeting of Stockholders entitled "Proposal One: Election of Directors." See Item 4 in Part I of this Annual Report for information regarding Host's executive officers.

The information required by this item with respect to Host's Audit Committee and Audit Committee Financial Experts is incorporated by reference to the section of Host's definitive Proxy Statement for its 2010 Annual Meeting of Stockholders entitled "Corporate Governance & Board Matters." There have been no material changes to the procedures by which stockholders may recommend nominees to the Board of Directors since our last annual report.

We have adopted a Code of Business Conduct and Ethics that applies to all employees. In compliance with the applicable rules of the SEC, special ethics obligations of Host's Chief Executive Officer, Chief Financial Officer, Corporate Controller and other employees who perform financial or accounting functions are set forth in Section 8 of the Code of Business Conduct and Ethics, entitled *Special Ethics Obligations of Employees with Financial Reporting Obligations*. The Code is available at the Investor Information/Governance section of our website at <u>www.hosthotels.com</u>. A copy of the Code is available in print, free of charge, to stockholders upon request to the company at the address set forth in Item 1 "Business—Where to Find Additional Information", Attn: Secretary. We intend to satisfy the disclosure requirements under the Securities and Exchange Act of 1934, as amended, regarding an amendment to or waiver from a provision of our Code of Business Conduct and Ethics by posting such information on our web site.

Item 11. Executive Compensation

The information required by this item is incorporated by reference to the sections of Host's definitive Proxy Statement for its 2010 Annual Meeting of Stockholders entitled: "Compensation Discussion and Analysis," "Executive Officer Compensation," "Director Compensation," "Corporate Governance & Board Matters—Compensation Policy Committee Interlocks and Insider Participation" and "Report of the Compensation Policy Committee on Executive Compensation."

Item 12. Security Ownership of Certain Beneficial Owners and Management and Related Stockholder Matters

The information required by this item is incorporated by reference to the sections of Host's definitive Proxy Statement for its 2010 Annual Meeting of Stockholders entitled: "Security Ownership of Certain Beneficial Owners and Management" and "Executive Officer Compensation—Securities Authorized for Issuance Under Equity Compensation Plans."

Item 13. Certain Relationships and Related Transactions, and Director Independence

The information required by this item is incorporated by reference to the sections of Host's definitive Proxy Statement for its 2010 Annual Meeting of Stockholders entitled "Certain Relationships and Related Person Transactions" and "Corporate Governance & Board Matters—Independence of Directors."

Item 14. Principal Accounting Fees and Services

The information required by this item is incorporated by reference to the section of Host's definitive Proxy Statement for its 2010 Annual Meeting of Stockholders entitled "Auditor Fees."

PART IV

Item 15. Exhibits, Financial Statement Schedules.

(a) LIST OF DOCUMENTS FILED AS PART OF THIS REPORT

(i) FINANCIAL STATEMENTS

All financial statements of the registrant are set forth under Item 8 of this Report on Form 10-K.

(ii) FINANCIAL STATEMENT SCHEDULES

The following financial information is filed herewith on the pages indicated.

Financial Schedules:

III. Real Estate and Accumulated Depreciation.

Page S-1 to S-6

All other schedules are omitted because they are not applicable or the required information is included in the consolidated financial statements or notes thereto.

(b) EXHIBITS

Exhibit <u>No.</u> 2.1	<u>Description</u> Master Agreement and Plan of Merger among Host Marriott Corporation, Host Marriott, L.P., Horizon Supernova Merger Sub, L.L.C., Horizon SLT Merger Sub, L.P., Starwood Hotels & Resorts Worldwide, Inc., Starwood Hotels & Resorts, Sheraton Holding Corporation and SLT Realty Limited Partnership dated as of November 14, 2005 (incorporated by reference from Annex A to the proxy statement/prospectus contained in Host Marriott Corporation's Registration Statement on Form S-4 (Registration No. 333-130249) filed on December 9, 2005).
2.2	Indemnification Agreement among Host Marriott Corporation, Host Marriott L.P. and Starwood Hotels & Resorts Worldwide, Inc. dated November 14, 2005 (incorporated by reference from Annex B to the proxy statement/prospectus contained in Host Marriott Corporation's Registration Statement on Form S-4 (Registration No. 333-130249) filed on December 9, 2005).
2.3	Tax Sharing and Indemnification Agreement among Host Marriott Corporation, Host Marriott, L.P., Horizon Supernova Merger Sub, L.L.C., Horizon SLT Merger Sub, L.P., Starwood Hotels & Resorts Worldwide, Inc., Starwood Hotels & Resorts, Sheraton Holding Corporation and SLT Realty Limited Partnership dated as of November 14, 2005 (incorporated by reference from Annex C to the proxy statement/prospectus contained in Host Marriott Corporation's Registration Statement on Form S-4 (Registration No. 333-130249) filed on December 9, 2005).
2.4	Amendment Agreement, dated March 24, 2006, amending the master agreement and plan of merger, the indemnification agreement and the tax sharing and indemnification agreement by and among Host Marriott Corporation, Host Marriott, L.P., Horizon Supernova Merger Sub, L.L.C., Horizon SLT Merger Sub, L.P., Starwood Hotels & Resorts Worldwide, Inc., Starwood Hotels & Resorts, Sheraton Holding Corporation and SLT Realty Limited Partnership, each dated November 14, 2005 (incorporated by reference to Exhibit 2.4 of Host Marriott Corporation's Current Report on Form 8-K, filed March 28, 2006).
3.1*	Articles of Restatement of Articles of Incorporation of Host Hotels & Resorts, Inc., as amended.
2 7	Amonded and Dectated Dulaus of Hest Hotels & Deserts Inc. offective Nevember 6, 2009 (incomposited by reference to Exhibit 2.2 of Hest

3.2 Amended and Restated Bylaws of Host Hotels & Resorts, Inc., effective November 6, 2008 (incorporated by reference to Exhibit 3.3 of Host Hotels & Resorts, Inc.'s Current Report on Form 8-K, filed on November 12, 2008).

November 7, 2006).

Exhibit No.	Description
4.1	Form of Common Stock Certificate (incorporated herein by reference to Exhibit 4.7 to Host Marriott Corporation's Amendment No. 4 to its Registration Statement on Form S-4 (SEC File No. 333-55807) filed on October 2, 1998).
4.2	Amended and Restated Indenture dated as of August 5, 1998, by and among HMH Properties, Inc., as Issuer, and the Subsidiary Guarantors named therein, and Marine Midland Bank, as Trustee (incorporated by reference to Host Marriott Corporation Current Report on Form 8-K dated August 6, 1998).
4.3	Third Supplemental Indenture, dated as of December 14, 1998, by and among HMH Properties Inc., Host Marriott, L.P., the entities identified therein as New Subsidiary Guarantors and Marine Midland Bank, as Trustee, to the Amended and Restated Indenture, dated as of August 5, 1998, among the Company, the Guarantors named therein, Subsidiary Guarantors named therein and the Trustee (incorporated by reference to Exhibit 4.3 of Host Marriott, L.P.'s Current Report on Form 8-K filed with the Commission on December 31, 1998).
4.4	Amended and Restated Twelfth Supplemental Indenture, dated as of July 28, 2004, by and among Host Marriott, L.P., the Subsidiary Guarantors signatures thereto and The Bank of New York, as successor to HSBC Bank USA (formerly, Marine Midland Bank), as trustee to the Amended and Restated Indenture, dated August 5, 1998 (incorporated by reference to Exhibit 4.17 of Host Marriott Corporation's Report on Form 10-Q for the quarter ended September 10, 2004, filed on October 19, 2004).
4.5	Thirteenth Supplemental Indenture, dated as of March 16, 2004, by and among Host Marriott, L.P., the Subsidiary Guarantors signatories thereto, and The Bank of New York, as successor to HSBC Bank USA (formerly, Marine Midland Bank), as trustee, to the Amended and Restated Indenture dated August 5, 1998 (incorporated by reference to Exhibit 4.17 of Host Marriott Corporation's Report on Form 10-Q for the quarter ended March 26, 2004, filed on May 3, 2004).
4.6	Registration Rights Agreement, dated as of March 16, 2004, among Host Marriott Corporation, Host Marriott, L.P. and Goldman, Sachs & Co. as representatives of the several Initial Purchasers named therein related to the 3.25% Exchangeable debentures due 2024 (incorporated by reference to Exhibit 4.10 of Host Marriott Corporation's Registration Statement on Form S-3 (SEC File No. 333-117229) filed with the Commission on July 8, 2004).
4.7	Sixteenth Supplemental Indenture, dated March 10, 2005, by and among Host Marriott, L.P., the Guarantors named therein and The Bank of New York as successor to HSBC Bank USA (formerly, Marine Midland Bank), as trustee, to the Amended and Restated Indenture dated August 5, 1998 (incorporated by reference to Exhibit 4.19 of Host Marriott, L.P.'s Report on Form 8-K, filed on March 15, 2005).
4.8	Nineteenth Supplemental Indenture, dated April 4, 2006, by and among Host Marriott, L.P., the Subsidiary Guarantors named therein and The Bank of New York as successor to HSBC Bank USA (formerly, Marine Midland Bank), as trustee, to the Amended and Restated Indenture dated August 5, 1998 (incorporated by reference to Exhibit 4.26 of Host Marriott Corporation's Current Report on Form 8-K, filed April 10, 2006).
4.9	Twenty-Second Supplemental Indenture, dated November 2, 2006, by and among Host Hotels & Resorts, L.P., the Subsidiary Guarantors named therein and The Bank of New York as successor to HSBC Bank USA (formerly, Marine Midland Bank), as trustee, to the Amended and Restated Indenture dated August 5, 1998 (incorporated by reference to Exhibit 4.27 of Host Hotels & Resorts, Inc. Current Report on Form 8-K filed Newsmark 7, 2006).

Exhibit	Providence
NU.	Description
<u>No.</u> 4.10	Twenty-Third Supplemental Indenture, dated March 23, 2007, by and among Host Hotels & Resorts, L.P., Host Hotels & Resorts, Inc., the
	Subsidiary Guarantors named therein and The Bank of New York as successor to HSBC Bank USA (formerly, Marine Midland Bank), as trustee,
	to the Amended and Restated Indenture dated August 5, 1998, including form of debenture (incorporated by reference to Exhibit 4.1 to Host
	Hotels & Resorts, Inc.'s Current Report on Form 8-K, filed March 29, 2007).
4.11	Registration Rights Agreement, dated March 23, 2007, among Host Hotels & Resorts, L.P., Host Hotels & Resorts, Inc. and Goldman, Sachs &
	Co. and Banc of America Securities LLC, as representatives of the several Initial Purchasers named therein, related to the 2.625% Exchangeable

- 4.12 Twenty-Ninth Supplemental Indenture, dated May 11, 2009, by and among Host Hotels & Resorts, L.P., the Subsidiary Guarantors named therein
- H.12 INVENTY-INTER Supplemental Indenture, dated May 11, 2009, by and among Host Hotels & Resorts, L.P., the Subsidiary Guarantors named therein and The Bank of New York Mellon (formerly, The Bank of New York) as successor to HSBC Bank USA (formerly, Marine Midland Bank), as trustee, to the Amended and Restated Indenture dated August 5, 1998, including form of debenture (incorporated by reference to Exhibit 4.1 to Host Hotels & Resorts, Inc.'s Current Report on Form 8-K, filed May 11, 2009).
- 4.13 Thirty-Second Supplemental Indenture, dated December 22, 2009, by and among Host Hotels & Resorts, L.P., Host Hotels & Resorts, Inc., the Subsidiary Guarantors named therein and The Bank of New York Mellon (formerly, The Bank of New York) as successor to HSBC Bank USA (formerly, Marine Midland Bank), as trustee, to the Amended and Restated Indenture dated August 5, 1998, including form of debenture (incorporated by reference to Exhibit 4.1 to Host Hotels & Resorts, Inc.'s Current Report on Form 8-K, filed December 23, 2009).
- 4.14 Registration Rights Agreement, dated December 22, 2009, among Host Hotels & Resorts, L.P., Host Hotels & Resorts, Inc. and Deutsche Bank Securities Inc., Merrill Lynch, Pierce, Fenner & Smith Incorporated and J.P. Morgan Securities Inc., in their capacity as representatives of the several initial purchasers of the debentures, related to the 2.50% Exchangeable Senior Debentures due 2029 (incorporated by reference to Exhibit 10.1 to Host Hotels & Resorts, Inc.'s Current Report on Form 8-K filed on December 23, 2009).
- 10.1Third Amended and Restated Agreement of Limited Partnership of Host Hotels & Resorts, L.P. (incorporated by reference from Exhibit 10.1 of
Host Hotels & Resorts, Inc.'s Annual Report on Form 10-K for the year ended on December 31, 2006, filed on February 27, 2007).
- 10.2 Distribution Agreement dated as of September 15, 1993 between Host Marriott Corporation and Marriott International, Inc. (incorporated by reference from Host Marriott Corporation's Current Report on Form 8-K dated October 25, 1993).
- 10.3 Amendment No. 1 to the Distribution Agreement dated December 29, 1995 by and among Host Marriott Corporation, Host Marriott Services Corporation and Marriott International, Inc. (incorporated by reference to Host Marriott Corporation Current Report on Form 8-K dated January 16, 1996).
- 10.4Amendment No. 2 to the Distribution Agreement dated June 21, 1997 by and among Host Marriott Corporation, Host Marriott Services
Corporation and Marriott International, Inc. (incorporated by reference to Exhibit 10.8 of Host Marriott Corporation's Amendment No. 3 to its
Registration Statement on Form S-4 (SEC File No. 333-64793) filed with the Commission on November 20, 1998).

Exhibit

No. Description 10.5 Amendment No. 3 to the Distribution Agreement dated March 3, 1998 by and among Host Marriott Corporation, Host Marriott Services Corporation, Marriott International, Inc. and Sodexho Marriott Services, Inc. (incorporated by reference to Exhibit 10.9 of Host Marriott Corporation's Amendment No. 3 to its Registration Statement on Form S-4 (SEC File No. 333-64793) filed with the Commission on November 20, 1998).

10.6 Amendment No. 4 to the Distribution Agreement by and among Host Marriott Corporation and Marriott International Inc. (incorporated by reference to Exhibit 10.10 of Host Marriott Corporation's Amendment No. 3 to its Registration Statement on Form S-4 (SEC File No. 333-64793) filed with the Commission on November 20, 1998).

- 10.7 Amendment No. 5 to the Distribution Agreement, dated December 18, 1998, by and among Host Marriott Corporation, Host Marriott Services Corporation and Marriott International Inc. (incorporated by reference to Exhibit 10.14 of Host Marriott Corporation's Form 10-K for the year ended December 31, 1998, filed on March 26, 1999).
- 10.8 Amendment No. 6, dated as of January 10, 2001, to the Distribution Agreement dated as of September 15, 1993 between Host Marriott Corporation and Marriott International, Inc. (incorporated by reference to Exhibit 10.14 of Host Marriott Corporation's Annual Report on Form 10-K for the year ended December 31, 2003, filed March 2, 2004).
- 10.9 Amendment No. 7, dated as of December 29, 2001, to the Distribution Agreement dated as of December 15, 1993 between Host Marriott Corporation and Marriott International, Inc. (incorporated by reference to Exhibit 10.38 of Host Marriott Corporation's Report on Form 10-Q for the quarter ended September 6, 2002, filed on October 21, 2002).
- 10.10 Distribution Agreement dated December 22, 1995 by and between Host Marriott Corporation and Host Marriott Services Corporation (incorporated by reference to Exhibit 2.1 of Host Marriott Corporation's Current Report on Form 8-K filed with the Commission on January 16, 1996).
- 10.11 Amendment to Distribution Agreement dated December 22, 1995 by and between Host Marriott Corporation and Host Marriott Services Corporation (incorporated by reference to Exhibit 10.16 of Host Marriott Corporation's Form Report on 10-K for the year ended December 31, 1998, filed on March 26, 1999).
- 10.12 Tax Sharing Agreement dated as of October 5, 1993 by and between Host Marriott Corporation and Marriott International, Inc. (incorporated by reference to Host Marriott Corporation's Current Report on Form 8-K dated October 25, 1993).
- 10.13 Tax Administration Agreement dated as of October 8, 1993 by and between Host Marriott Corporation and Marriott International, Inc. (incorporated by reference to Host Marriott Corporation's Current Report on Form 8-K dated October 25, 1993).
- 10.14 Restated Noncompetition Agreement dated March 3, 1998 by and among Host Marriott Corporation, Marriott International, Inc. and Sodexho Marriott Services, Inc. (incorporated by reference to Exhibit 10.17 of Host Marriott Corporation's Amendment No. 3 to its Registration Statement on Form S-4 (SEC File No. 333-64793) filed with the Commission on November 20, 1998).
- 10.15 First Amendment to Restated Noncompetition Agreement by and among Host Marriott Corporation, Marriott International, Inc. and Sodexho Marriott Services, Inc. (incorporated by reference to Exhibit 10.18 of Host Marriott Corporation's Amendment No. 3 to its Registration Statement on Form S-4 (SEC File No. 333-64793) filed with the Commission on November 20, 1998).
- 10.16 Employee Benefits and Other Employment Matters Allocation Agreement dated as of December 29, 1995 by and between Host Marriott Corporation and Host Marriott Services Corporation (incorporated by reference to Exhibit 99.4 of Host Marriott Corporation's Current Report on Form 8-K filed with the Commission on January 16, 1996).

<u>Table of C</u>	
Exhibit No.	Description
10.17	Tax Sharing Agreement dated as of December 29, 1995 by and between Host Marriott Corporation and Host Marriott Services Corporation (incorporated by reference to Host Marriott Corporation's Current Report on Form 8-K filed with the Commission on January 16, 1996).
10.18	Contribution Agreement dated as of April 16, 1998 among Host Marriott Corporation, Host Marriott, L.P. and the contributors named therein, together with Exhibit B (incorporated by reference to Exhibit 10.20 of Host Marriott Corporation's Amendment No. 3 to its Registration Statement No. 333-55807, on Form S-4, filed on September 30, 1998).
10.19	Amendment No. 1 to Contribution Agreement dated May 8, 1998 among Marriott Corporation, Host Marriott, L.P. and the contributors named therein (incorporated by reference to Exhibit 10.21 of Host Marriott Corporation's Amendment No. 3 to its Registration Statement on Form S-4 (SEC File No. 333-55807) filed with the Commission on September 30, 1998).
10.20	Amendment No. 2 to Contribution Agreement dated May 18, 1998 among Host Marriott Corporation, Host Marriott, L.P. and the contributors named therein (incorporated by reference to Exhibit 10.22 of Host Marriott Corporation's Amendment No. 3 to its Registration Statement on Form S-4 (SEC File No. 333-55807) filed with the Commission on September 30, 1998).
10.21	Employee Benefits and Other Employment Matters Allocation Agreement between Host Marriott Corporation, Host Marriott, L.P. and Crestline Capital Corporation (incorporated by reference to Exhibit 10.25 of Host Marriott Corporation's Amendment No. 2 to its Registration Statement on Form S-4 (SEC File No. 333-64793) filed with the Commission on November 10, 1998).
10.22	Amendment to the Employee Benefits and Other Employment Matters Allocation Agreement effective as of December 29, 1998 by and between Host Marriott Corporation, Marriott International, Inc., Sodexho Marriott Services, Inc., Crestline Capital Corporation and Host Marriott, L.P. (incorporated by reference to Exhibit 10.34 of Host Marriott Corporation's Report on Form 10-K for the year ended December 31, 1998, filed on March 26, 1999).
10.23	Noncompetition Agreement among Host Marriott Corporation, Host Marriott, L.P. and Crestline Capital Corporation, dated December 28, 1998 (incorporated by reference to Exhibit 10.19 of Host Marriott Corporation's Annual Report on Form 10-K dated December 31, 1998, filed on March 26, 1999).
10.24	First Amendment, dated as of December 28, 1998, to the Restated Noncompetition Agreement dated March 3, 1998 by and among Host Marriott Corporation, Marriott International, Inc. and Crestline Capital Corporation (incorporated by reference to Exhibit 10.32 of Host Marriott Corporation's Annual Report on Form 10-K for 2003, filed March 2, 2004).
10.25	Acquisition and Exchange Agreement dated November 13, 2000 by and among Host Marriott, L.P. and Crestline Capital Corporation and certain other parties named therein (incorporated by reference to Exhibit 99.2 of Host Marriott, L.P.'s Form 8-K/A filed December 14, 2000).
10.26	Host Hotels & Resorts, L.P. Executive Deferred Compensation Plan as amended and restated effective January 1, 2008 (incorporated by reference to Exhibit 10.26 of Host Hotels & Resorts, Inc.'s Annual Report on Form 10-K for the year ended December 31, 2008, filed February 27, 2009).

- 10.27 Trust Agreement between T. Rowe Price Trust Company and Host Marriott, L.P., dated November 23, 2005, relating to the Host Marriott, L.P. Executive Deferred Compensation Plan (incorporated by reference to Exhibit 10.38 of Host Marriott Corporation's Annual Report on Form 10-K for the year ended December 31, 2005, filed March 10, 2006.)
- 10.28 Host Marriott Corporation and Host Marriott, L.P. 1997 Comprehensive Stock and Cash Incentive Plan, as amended and restated December 29, 1998, as amended January 2004 (incorporated by reference to Exhibit 10.7 of Host Marriott Corporation's Annual Report on Form 10-K for the year ended December 31, 2003, filed March 2, 2004).

Exhibit	
<u>No.</u> 10.29	<u>Description</u> Host Hotels & Resorts, L.P. Retirement and Savings Plan, as amended and restated, effective as of January 1, 2008 (incorporated by reference to Exhibit 10.29 of Host Hotels & Resorts, Inc.'s Annual Report on Form 10-K for the year ended December 31, 2008, filed February 27, 2009).
10.30*	Host Hotels & Resorts, Inc.'s Non-Employee Director's Deferred Stock Compensation Plan, as amended and restated, effective as of December 15, 2009.
10.31	Host Hotels & Resorts, Inc.'s Severance Plan for Executives, as amended and restated, effective as of January 1, 2008 (incorporated by reference to Exhibit 10.31 of Host Hotels & Resorts, Inc.'s Annual Report on Form 10-K for the year ended December 31, 2008, filed February 27, 2009).
10.32	Form of Indemnification Agreement for officers and directors of Host Hotels & Resorts, Inc. (incorporated by reference to Exhibit 10.32 of Host Hotels & Resorts, Inc.'s Current Report on Form 8-K, filed November 12, 2008).
10.33	Form of Restricted Stock Agreement for 2009 for use under the 1997 Comprehensive Stock and Cash Incentive Plan (incorporated by reference to Exhibit 10.33 of Host Hotels & Resorts, Inc.'s Annual Report on Form 10-K for the year ended December 31, 2008, filed February 27, 2009).
10.34	Form of Option Agreement for 2009 under the 1997 Comprehensive Stock and Cash Incentive Plan (incorporated by reference to Exhibit 10.34 of Host Hotels & Resorts, Inc.'s Annual Report on Form 10-K for the year ended December 31, 2008, filed February 27, 2009).
10.35	Form of Restricted Stock Agreement for use under the Host Hotels & Resorts 2009 Comprehensive Stock and Cash Incentive Plan (incorporated by reference to Exhibit 10.33 of Host Hotels & Resorts, Inc.'s Quarterly Report on Form 10-Q, filed July 28, 2009).
10.36	Form of Option Agreement for use under the Host Hotels & Resorts 2009 Comprehensive Stock and Cash Incentive Plan (incorporated by reference to Exhibit 10.34 of Host Hotels & Resorts, Inc.'s Quarterly Report on Form 10-Q, filed July 28, 2009).
10.37#	Amended and Restated Agreement of Limited Partnership of HHR EURO CV, dated as of December 8, 2006, by and among HST GP EURO B.V., HST LP EURO B.V., Stichting Pensioenfonds ABP and Jasmine Hotels PTE Ltd. (incorporated by reference to Exhibit 10.41 of Host Hotels & Resorts, Inc.'s Annual Report on Form 10-K for the year ended December 31, 2006, filed on February 27, 2007).
10.38	Second Amended and Restated Credit Agreement, dated as of May 25, 2007, among Host Hotels & Resorts, L.P., Host Euro Business Trust, Certain Canadian Subsidiaries of Host Hotels & Resorts, L.P., Deutsche Bank AG New York Branch, Bank of America, N.A., Citicorp North America, Inc., Société Générale, Calyon New York Branch, and Various Lenders (incorporated by reference to Exhibit 10.1 to Host Hotels & Resorts, Inc.'s Current Report on Form 8-K filed June 1, 2007).
10.39	Second Amended and Restated Pledge and Security Agreement, dated as of May 25, 2007, among Host Hotels & Resorts, L.P. and the other Pledgors named therein and Deutsche Bank AG New York Branch, as Collateral Agent (incorporated by reference to Exhibit 10.2 to Host Hotels & Resorts, Inc.'s Current Report on Form 8-K filed June 1, 2007).
10.40	Second Amended and Restated Subsidiaries Guaranty, dated as of May 25, 2007, by the subsidiaries of Host Hotels & Resorts, L.P. named as Guarantors therein (incorporated by reference to Exhibit 10.3 to Host Hotels & Resorts, Inc.'s Current Report on Form 8-K filed June 1, 2007).
10.41	Amendment No. 1 to Credit Agreement, dated as of April 22, 2008, among Host Hotels & Resorts, L.P., Host Holding Business Trust, Certain Subsidiaries of Host Hotels & Resorts, L.P., Deutsche Bank AG New York Branch and Various Lenders (incorporated by reference to Exhibit 10.41 of Host Hotels & Resorts, Inc.'s Current Report on Form 8-K filed with the Commission on April 28, 2008).
10.10	

10.42Amended and Restated Host Hotels & Resorts, Inc. and Host Hotels & Resorts, L.P. Employee Stock Purchase Plan, effective as of January 1,
2008 (incorporated by reference to Exhibit 10.40 of Host Hotels & Resorts, Inc.'s Annual Report on Form 10-K for the year ended December 31,
2007 filed with the Commission on February 25, 2008).

Exhibit No.	Description
10.43	Host Hotels & Resorts 2009 Comprehensive Stock and Cash Incentive Plan, effective as of March 12, 2009 (incorporated by reference to Appendix A to the Host Hotels & Resorts, Inc. Definitive Proxy Statement on Schedule 14A filed with the Commission on March 31, 2009).
10.44	Sales Agency Financing Agreement, dated August 19, 2009, between Host Hotels & Resorts, Inc. and BNY Mellon Capital Markets, LLC, as sales agent (incorporated by reference to Exhibit 1.1 of Host Hotels & Resorts, Inc. Current Report on Form 8-K filed with the Commission on August 20, 2009).
12*	Computation of Ratios of Earnings to Fixed Charges and Preferred Stock Dividends.
21*	List of Subsidiaries of Host Hotel & Resorts, Inc.
23*	Consent of KPMG LLP.
31.1*	Certification of Chief Executive Officer pursuant to Section 302 of the Sarbanes-Oxley Act of 2002.
31.2*	Certification of Chief Financial Officer pursuant to Section 302 of the Sarbanes-Oxley Act of 2002.
32*	Certification of Chief Executive Officer and Chief Financial Officer pursuant to 18 U.S.C. 1350, as created by Section 906 of the Sarbanes-Oxley Act of 2002. [†]
101.INS	XBRL Instance Document
101.SCH	XBRL Taxonomy Extension Schema Document
101.CAL	XBRL Taxonomy Extension Calculation Linkbase Document
101.DEF	XBRL Taxonomy Extension Definition Linkbase Document
101.LAB	XBRL Taxonomy Extension Label Linkbase Document
101.PRE	XBRL Taxonomy Extension Presentation Linkbase Document

*

Filed herewith. Confidential treatment requested. This certificate is being furnished solely to accompany the report pursuant to 18 U.S.C. 1350 and is not being filed for purposes of Section 18 of the Securities Exchange Act of 1934, as amended, and is not to be incorporated by reference into any filing of the Company, whether made before or after the date hereof, regardless of any general incorporation language in such filing. # †

Table of Contents

Pursuant to the requirements of Section 13 or 15(d) of the Securities Exchange Act of 1934, the Registrant has duly caused this report to be signed on its behalf by the undersigned, thereunto duly authorized, in the City of Bethesda, State of Maryland, on February 26, 2010.

HOST HOTELS & RESORTS, INC.

By: /s/ LARRY K. HARVEY

Larry K. Harvey Executive Vice President, Chief Financial Officer

Pursuant to the requirements of the Securities Exchange Act of 1934, this report has been signed below by the following persons on behalf of the registrant and in the capacities and on the dates indicated.

Signatures	Title	Date
/s/ RICHARD E. MARRIOTT Richard E. Marriott	Chairman of the Board of Directors	February 26, 2010
/s/ W. EDWARD WALTER W. Edward Walter	President, Chief Executive Officer and Director (Principal Executive Officer)	February 26, 2010
/s/ LARRY K. HARVEY Larry K. Harvey	Executive Vice President, Chief Financial Officer (Principal Financial Officer)	February 26, 2010
/s/ BRIAN G. MACNAMARA Brian G. Macnamara	Senior Vice President, Corporate Controller (Principal Accounting Officer)	February 26, 2010
/S/ ROBERT M. BAYLIS Robert M. Baylis	Director	February 26, 2010
/s/ WILLARD W. BRITTAIN Willard W. Brittain, Jr.	Director	February 26, 2010
/s/ TERENCE C. GOLDEN Terence C. Golden	Director	February 26, 2010
/s/ ANN MCLAUGHLIN KOROLOGOS Ann McLaughlin Korologos	Director	February 26, 2010
/s/ JOHN B. MORSE, JR. John B. Morse, Jr.	Director	February 26, 2010
/s/ GORDON H. SMITH Gordon H. Smith	Director	February 26, 2010
	143	

		Ir	Initial Costs Gross Amount		ross Amount at I	ecembe	r 31, 2009	Date of Completion			
Description(1)	Debt	Land	Buildings & Improvements	Subsequent Costs Capitalized	Land	Buildings & Improvements	Total	Accumulated Depreciation	of Construction	Date Acquired	Depreciation Life
Hotels:											
The Ritz-Carlton, Amelia Island, Florida	\$—	\$ 25	\$ 115	\$ 50	\$ 25	\$ 165	\$190	\$ 46		1998	40
Four Seasons, Atlanta, Georgia	—	5	48	18	6	65	71	20		1998	40
Grand Hyatt, Atlanta, Georgia		8	88	16	8	104	112	31		1998	40
Atlanta Marquis, Georgia	124	13	184	158	16	339	355	81		1998	40
Atlanta Midtown Suites, Georgia		_	26	8	—	34	34	12		1996	40
Westin Buckhead, Georgia		5	84	20	6	103	109	31		1998	40
Miami Biscayne Bay, Florida		—	27	20	—	47	47	18		1998	40
Boston Marriott Copley Place, Massachusetts		—	203	45	—	248	248	54		2002	40
Hyatt Regency, Burlingame, California		16	119	49	20	164	184	47		1998	40
Calgary, Canada	34	5	18	14	5	32	37	14		1996	40
Hyatt Regency, Cambridge, Massachusetts		18	84	(4)	19	79	98	30		1998	40
Chicago/Downtown Courtyard, Illinois		7	27	11	7	38	45	15		1992	40
Chicago Embassy Suites, Illinois		—	86	5	—	91	91	13		2004	40
Chicago O'Hare, Illinois		4	26	37	4	63	67	46		1998	40
Chicago O'Hare Suites, Illinois		5	36	6	5	42	47	13		1997	40
Swissôtel, Chicago, Illinois		29	132	70	30	201	231	46		1998	40
Coronado Island Resort, California			53	25		78	78	24		1997	40
Costa Mesa Suites, California	—	3	18	6	3	24	27	9		1996	40
Dallas Quorum, Texas		14	27	17	14	44	58	19		1994	40
Dayton, Ohio		2	30	7	2	37	39	11		1998	40
Hyatt DC Capitol Hill, Washington, D.C.		40	230	16	40	246	286	27		2006	40
The Ritz-Carlton, Dearborn, Michigan		8	51	(37)	2	20	22	18		1998	40
Denver Tech Center, Colorado	—	6	26	26	6	52	58	19		1994	40
Westin Tabor Center, Colorado	39	—	89	6	—	95	95	9		2006	40
Desert Springs Resort and Spa, California	77	13	143	110	14	252	266	79		1997	40
Gaithersburg/Washingtonian Center, Maryland		7	22	8	7	30	37	11		1993	40
Harbor Beach Resort, Florida	134	—	62	89	—	151	151	55	_	1997	40
Houston Airport, Texas		—	10	37	—	47	47	35		1984	40
Houston Medical Center, Texas			19	17		36	36	14		1998	40

		Iı	nitial Costs	Subsequent Gross Amount at Dec			ecembe	er 31, 2009	Date of Completion		
Description(1)	Debt	Land	Buildings & Improvements	Costs Copitalized	Land	Buildings & Improvements	Total	Accumulated Depreciation	of <u>Construction</u>	Date Acquired	Depreciation Life
Westin Indianapolis, Indiana	_	11	100	6	12	105	117	11		2006	40
JW Marriott Hotel at Lenox, Georgia		16	21	17	16	38	54	20	—	1990	40
JW Marriott Houston, Texas	—	4	26	22	6	46	52	22	—	1994	40
JWDC, Washington, D.C.	119	26	98	40	26	138	164	40	—	2003	40
Kansas City Airport, Missouri		—	8	21	—	29	29	25		1993	40
Westin Kierland, Arizona	—	100	280	4	100	284	384	24		2006	40
Fairmont Kea Lani, Hawaii	—	55	294	11	55	305	360	44	—	2003	40
Key Bridge, Virginia	—	—	38	31		69	69	50	—	1997	40
Manhattan Beach, California		7	29	13	—	49	49	20		1997	40
Marina Beach, California	—	—	13	23	—	36	36	14		1995	40
Maui Hyatt, Hawaii		92	212	21	92	233	325	39		2003	40
Memphis, Tennessee	—	—	16	34		50	50	19	—	1998	40
Mexico/Polanco, Mexico	—	11	35	7	10	43	53	25	—	1996	40
McDowell Mountains, Arizona	—	8	48	3	8	51	59	7	—	2004	40
Minneapolis City Center, Minnesota		—	27	38	—	65	65	36		1986	40
New Orleans, Louisiana	—	16	96	106	16	202	218	74		1996	40
New York Financial Center, New York		19	79	38	19	117	136	41		1997	40
New York Marquis, New York	—	—	552	129		681	681	384	—	1986	40
Newark Airport, New Jersey	—	—	30	4		34	34	16		1984	40
Newport Beach, California	100	11	13	112	11	125	136	56		1975	40
Orlando World Center Marriott, Florida	300	18	157	311	29	457	486	130		1997	40
Pentagon City Residence Inn, Virginia	—	6	29	6	6	35	41	13		1996	40
Philadelphia Airport, Pennsylvania	—	—	42	7		49	49	17		1995	40
Philadelphia CC and HH, Pennsylvania	—	3	144	66	11	202	213	72	—	1995	40
Four Seasons, Philadelphia, Pennsylvania	—	26	60	20	27	79	106	26	—	1998	40
Portland, Oregon	—	6	40	20	6	60	66	24		1994	40
Hyatt Regency, Reston, Virginia	—	11	78	17	12	94	106	28	_	1998	40
The Ritz-Carlton, Phoenix, Arizona		10	63	5	10	68	78	22	_	1998	40
The Ritz-Carlton, Tysons Corner, Virginia	—		89	13	—	102	102	33		1998	40
The Ritz-Carlton, San Francisco, California	—	31	123	20	31	143	174	44		1998	40

		Initial Costs Subsequent			G	ross Amount at D	ecembe	r 31, 2009	Date of Completion		
Description(1)	Debt	Land	Buildings & Improvements	Costs Costs Capitalized	Land	Buildings & Improvements	Total	Accumulated Depreciation	of Construction	Date Acquired	Depreciation Life
San Antonio Rivercenter, Texas	_	_	86	67	_	153	153	50		1996	40
San Antonio Riverwalk, Texas		—	45	17	—	62	62	22		1995	40
San Diego Hotel and Marina, California	—	—	202	207	—	409	409	121		1996	40
San Diego Mission Valley, California	—	4	23	10	4	33	37	12		1998	40
San Francisco Airport, California	—	11	48	37	12	84	96	33		1994	40
San Francisco Fisherman's Wharf, California	—	6	20	16	6	36	42	16		1994	40
San Francisco Moscone Center, California	—	—	278	70	—	348	348	158		1989	40
San Ramon, California	—	—	22	16	—	38	38	13	—	1996	40
Santa Clara, California	—	—	39	52	—	91	91	58	—	1989	40
Seattle SeaTac Airport, Washington	—	3	42	15	3	57	60	25	—	1998	40
Tampa Waterside, Florida	—	—	_	105	11	94	105	24	2000	_	40
The Ritz-Carlton, Buckhead, Georgia	—	14	81	57	15	137	152	47		1996	40
The Ritz-Carlton, Marina del Rey, California	—	—	52	23	—	75	75	29		1997	40
The Ritz-Carlton, Naples, Florida	200	19	126	92	21	216	237	87	—	1996	40
The Ritz-Carlton, Naples Golf Lodge, Florida	—	6		66	6	66	72	14	2002	—	40
Toronto Airport, Canada	23	5	24	15	5	39	44	14	—	1996	40
Toronto Eaton Center, Canada	35	—	27	16	—	43	43	15	—	1995	40
Toronto Delta Meadowvale, Canada	32	4	20	17	4	37	41	17		1996	40
Dulles Airport, Washington, D.C.	—		3	34		37	37	28	—	1970	40
Washington Metro Center, Washington D.C.	—	20	24	18	20	42	62	16		1994	40
Westfields, Virginia	—	7	32	15	7	47	54	18		1994	40
Sheraton Boston, Massachusetts	—	42	262	30	42	292	334	27	—	2006	40
Sheraton, Indianapolis, Indiana	—	3	51	1	3	52	55	5	—	2006	40
Sheraton New York Hotel & Towers, New York	—	346	409	29	346	438	784	45		2006	40
Sheraton, Parsippany, New Jersey	—	8	30	6	8	36	44	4		2006	40
Sheraton Santiago Hotel & Convention Center,											
Chile	—	19	11	2	19	13	32	2	—	2006	40
San Cristobal Tower, Santiago, Chile		7	15	1	7	16	23	1	—	2006	40
St. Regis Hotel, Houston, Texas	—	6	33	11	6	44	50	5		2006	40
W New York, New York		138	102	29	138	131	269	15	_	2006	40

		Ini	Initial Costs Sul			Gross Amount at Decembe			Date of		
Description(1)	Debt	Land	Buildings & Improvements	Costs Capitalized	Land	Buildings & Improvements	Total	Accumulated Depreciation	Completion of Construction	Date Acquired	Depreciation Life
W Seattle, Washington		11	125		11	125	136	12		2006	40
Westin Cincinnati, Ohio			54	9		63	63	7		2006	40
Westin Grand, Washington, D.C.		16	80	9	16	89	105	9		2006	40
Westin Los Angeles Airport,											
California	_		102	11	_	113	113	11	_	2006	40
Westin Mission Hills Resort,											
California		38	49	11	38	60	98	7		2006	40
Westin Seattle, Washington		39	175	2	39	177	216	17		2006	40
Westin South Coast Plaza, California			47	8		55	55	11		2006	40
Westin Waltham Boston,											
Massachusetts		9	59	7	9	66	75	7		2006	40
Sheraton San Diego Marina,											
California		_	328	18		346	346	32		2006	40
Atlanta Perimeter Center, Georgia			7	33	15	25	40	18	_	1976	40
Denver West, Colorado			12	10		22	22	12	_	1983	40
Greensboro, North Carolina		_	19	8	_	27	27	11		1983	40
Courtyard Nashua, New Hampshire		3	14	6	3	20	23	11	_	1989	40
Hilton Singer Island Oceanfront											
Resort, Florida	_	3	10	11	2	22	24	11	—	1986	40
Park Ridge, New Jersey	_		20	10		30	30	9		1987	40
Rocky Hill, Connecticut			17	5		22	22	10	—	1991	40
South Bend, Indiana			8	9		17	17	8		1981	40
Downers Grove Suites, Illinois	_	2	14	5	2	19	21	7		1989	40
Newport Beach Bay view Suites,											
California		6	14	8	6	22	28	7	—	1975	40
Scottsdale Old Town Suites, Arizona		3	20	6	3	26	29	8	—	1988	40
Tampa Airport, Florida			9	17		26	26	19	—	2000	40
Sheraton Needham Hotel,											
Massachusetts	—	5	27	2	5	29	34	3		1986	40
Total hotels:	1,217	1,523	8,240	3,294	1,574	11,483	13,057	3,391			
Other properties, each less than 5% of											
total	_	_	7	12		19	19	13		various	40
TOTAL	\$1,217	\$1,523	\$ 8,247	\$ 3,306	\$1,574	\$ 11,502	\$13,076	\$ 3,404			
			<u> </u>		<u> </u>						

(1) Each hotel is operated as a Marriott-brand hotel unless otherwise indicated by its name.

Notes:

(A) The change in total cost of properties for the fiscal years ended December 31, 2009, 2008 and 2007 is as follows:

Balance at December 31, 2006	\$ 12,317
Additions:	
Acquisitions	15
Capital expenditures and transfers from construction-in-progress	411
Deductions:	
Dispositions and other	(215)
Balance at December 31, 2007	12,528
Additions:	
Acquisitions	93
Capital expenditures and transfers from construction-in-progress	512
Deductions:	
Dispositions and other	(18)
Balance at December 31, 2008	13,115
Additions:	
Acquisitions	2
Capital expenditures and transfers from construction-in-progress	326
Deductions:	
Dispositions and other	(265)
Impairments	(94)
Assets held for sale	(8)
Balance at December 31, 2009	\$ 13,076

(B) The change in accumulated depreciation and amortization of real estate assets for the fiscal years ended December 31, 2009, 2008 and 2007 is as follows:

Balance at December 31, 2006	\$ 2,363
Depreciation and amortization	378
Dispositions and other	(90)
Balance at December 31, 2007	2,651
Depreciation and amortization	430
Dispositions and other	(6)
Balance at December 31, 2008	<u>(6)</u> 3,075
Depreciation and amortization	451
Dispositions and other	(121)
Depreciation on assets held for sale	(1) \$ 3,404
Balance at December 31, 2009	\$ 3,404

(C) The aggregate cost of real estate for federal income tax purposes is approximately \$9,601 million at December 31, 2009.

(D) The total cost of properties excludes construction-in-progress properties.

HOST HOTELS & RESORTS, INC.

CONFORMED ARTICLES OF RESTATEMENT

THIS IS TO CERTIFY THAT:

FIRST: Host Hotels & Resorts, Inc., a Maryland corporation (the "Corporation"), desires to restate its charter as currently in effect.

SECOND: The following provisions are all the provisions of the charter currently in effect:

ARTICLE I Name

The name of the corporation (which is hereinafter called the "Corporation") is Host Hotels & Resorts, Inc.

ARTICLE II <u>Purposes</u>

The purposes for which the Corporation is formed are to engage in any lawful act or activity for which corporations may be organized under the General Corporation Law of the State of Maryland (the "MGCL").

ARTICLE III <u>Principal Office</u>

The present address of the principal office of the Corporation in the State of Maryland is 6903 Rockledge Drive, Suite 1500, Bethesda, Maryland 20817.

ARTICLE IV Resident Agent

The name and address of the resident agent of the Corporation in the State of Maryland is CSC-Lawyers Incorporating Service Company, 7 St. Paul Street, Suite 1660, Baltimore, MD 21202. Said resident agent is a Maryland corporation.

ARTICLE V <u>Duration</u>

The duration of the Corporation shall be perpetual.

ARTICLE VI Capitalization

Section 6(a) <u>Shares and Par Value</u>. The total number of shares of stock of all classes ("Capital Stock") which the Corporation has authority to issue is 1,100,000,000 shares, 1,050,000,000 of which initially are classified as common stock, par value of \$.01 per share ("Common Stock"), and 50,000,000 of which initially are classified as preferred stock, par value \$.01 per share ("Preferred Stock"). Eight million (8,000,000) shares of the Preferred Stock have been classified as 87/8% Class E Cumulative Redeemable Preferred Stock. The aggregate par value of all classes of stock that the Corporation shall have authority to issue is \$11,000,000. The Board of Directors may, by adopting a resolution and filing articles supplementary with the State Department of Assessments and Taxation of Maryland, classify and reclassify any unissued shares of Capital Stock by setting or changing in any one or more respects the preferences, conversion or other rights, voting powers, restrictions, limitations as to dividends, qualifications, or terms or conditions of redemption of such shares of stock. The power of the Board of Directors under this Section 6(a) to classify and reclassify any of the shares of Capital Stock shall include, without limitation, authority to classify or reclassify any unissued shares of such stock (including shares initially designated as Common Stock or Preferred Stock above) into Common Stock, Preferred Stock, a class or classes of preferred stock, preference stock, special stock or other stock (including non-voting common stock), and to divide and classify shares of any class into one or more series of such class. Unless otherwise specifically provided for in the terms of any class or series of stock now or hereafter created, the amount that would be needed if the Corporation were to be dissolved at the time of a distribution, to satisfy the preferential rights on dissolution of stockholders whose preferential rights are superior to those receiving the distribution, shall not limit the ability of the Co

Section 6(b) <u>Common Stock</u>. The following is a description of the preferences, conversion and other rights, voting powers, restrictions, limitations as to dividends, qualifications, and terms and conditions of redemption of the Common Stock of the Corporation:

(1) <u>Voting Rights</u>. Each share of Common Stock shall have one vote on all actions to be taken by the stockholders of the Corporation, and, except as otherwise provided in respect of any class of stock at any time classified or reclassified, the exclusive voting power for all purposes shall be vested in the holders of the Common Stock.

(2) <u>Dividends</u>. Subject to the provisions of law and any preferences of any class of Capital Stock, including any shares of Preferred Stock, hereafter classified or reclassified, dividends, including dividends payable in shares of another class of the Corporation's stock, may be paid on the Common Stock of the Corporation at such time and in such amounts as the Board of Directors may deem advisable and the holders of the

-2-

Common Stock shall share ratably in any such dividends, in proportion to the number of shares of Common Stock held by them respectively, on a share for share basis.

(3) Liquidation Rights. In the event of any liquidation, dissolution or winding up of the Corporation, whether voluntary or involuntary, the holders of the Common Stock shall be entitled, after payment or provision for payment of the debts and other liabilities of the Corporation and the amount to which the holders of any class of Capital Stock at any time classified or reclassified having a preference on distributions in the liquidation, dissolution or winding up of the Corporation are entitled, including any shares of Preferred Stock, together with the holders of any other class of Capital Stock hereafter classified or reclassified not having a preference on distributions in the liquidation, dissolution or winding up of the Corporation, to share ratably in the remaining net assets of the Corporation.

Section 6(c) <u>Preferred Stock</u>. The Board of Directors shall have the authority to classify and reclassify any unissued shares of Preferred Stock from time to time by setting or changing in any one or more respects the preferences, conversion or other rights, voting powers, restrictions, limitations as to dividends, qualifications, or terms or conditions of redemption of such shares of the Preferred Stock. Subject to the foregoing, the power of the Board of Directors to classify and reclassify any of the shares of Preferred Stock shall include, without limitation, subject to the provisions of the charter, authority to classify or reclassify any of the shares of such stock into Common Stock, a class or classes of preferred stock, preference stock, special stock or other stock, and to divide and classify shares of any class into one or more series of such class, by determining, fixing, or altering one or more of the following:

(1) The distinctive designation of such class or series and the number of shares to constitute such class or series; provided that, unless otherwise prohibited by the terms of such or any other class or series, the number of shares of any class or series may be decreased by the Board of Directors in connection with any classification or reclassification of unissued shares and the number of shares of such class or series may be increased by the Board of Directors in connection with any such classification or reclassification, and any shares of any class or series which have been redeemed, purchased, otherwise acquired or converted into shares of Common Stock or any other class or series shall become part of the authorized class of stock so redeemed, purchased, otherwise acquired or converted into shares of Common Stock and be subject to classification and reclassification as provided in this Article VI.

(2) Whether or not and, if so, the rates, amounts and times at which, and the conditions under which, dividends shall be payable on shares of such class or series, whether any such dividends shall rank senior or junior to or on a parity with the dividends payable on any other class or series of stock, and the status of any such dividends as cumulative, cumulative to a limited extent or non-cumulative and as participating or non-participating.

-3-

(3) Whether or not shares of such class or series shall have voting rights, in addition to any voting rights provided by law and, if so, the terms of such voting rights.

(4) Whether or not shares of such class or series shall have conversion or exchange privileges and, if so, the terms and conditions thereof, including provision for adjustment of the conversion or exchange rate in such events or at such times as the Board of Directors shall determine.

(5) Whether or not shares of such class or series shall be subject to redemption and, if so, the terms and conditions of such redemption, including the date or dates upon or after which they shall be redeemable and the amount per share payable in case of redemption, which amount may vary under different conditions and at different redemption dates; and whether or not there shall be any sinking fund or purchase account in respect thereof, and if so, the terms thereof.

(6) The rights of the holders of shares of such class or series upon the liquidation, dissolution or winding up of the affairs of, or upon any distribution of the assets of, the Corporation, which rights may vary depending upon whether such liquidation, dissolution or winding up is voluntary or involuntary and, if voluntary, may vary at different dates, and whether such rights shall rank senior or junior to or on a parity with such rights of any other class or series of stock.

(7) Whether or not there shall be any limitations applicable, while shares of such class or series are outstanding, upon the payment of dividends or making of distributions on, or the acquisition of, or the use of moneys for purchase or redemption of, any stock of the Corporation, or upon any other action of the Corporation, including action under this Section 6(c), and, if so, the terms and conditions thereof.

(8) Any other preferences, rights, restrictions, including restrictions on transferability, and qualifications of shares of such class or series, not inconsistent with law and the charter of the Corporation.

Section 6(d) <u>Ranking of Classes or Series of Capital Stock</u>. For the purposes hereof and of any articles supplementary to the charter providing for the classification or reclassification of any shares of Capital Stock or of any other charter document of the Corporation (unless otherwise provided in any such articles or document), any class or series of stock of the Corporation shall be deemed to rank:

(1) prior to another class or series either as to dividends or upon liquidation, if the holders of such class or series shall be entitled to the receipt of dividends or of amounts distributable on liquidation, dissolution or winding up, as the case may be, in preference or priority to holders of such other class or series;

(2) on a parity with another class or series either as to dividends or upon liquidation, whether or not the dividend rates, dividend payment dates or redemption or liquidation price per share thereof be different from those of such others, if

-4-

the holders of such class or series of stock shall be entitled to receipt of dividends or amounts distributable upon liquidation, dissolution or winding up, as the case may be, in proportion to their respective dividend rates or redemption or liquidation prices, without preference or priority over the holders of such other class or series; and

(3) junior to another class or series either as to dividends or upon liquidation, if the rights of the holders of such class or series shall be subject or subordinate to the rights of the holders of such other class or series in respect of the receipt of dividends or the amounts distributable upon liquidation, dissolution or winding up, as the case may be.

Section 6(e) 82/8% Class E Cumulative Redeemable Preferred Stock.

1. <u>Designation and Amount</u>. A series of Preferred Stock of the Corporation, designated as the "87/8% Class E Cumulative Redeemable Preferred Stock" (the "Class E Preferred Stock"), par value \$0.01 per share, is hereby established. The number of authorized shares of Class E Preferred Stock is 8,000,000. The Corporation may reclassify additional shares of Preferred Stock from time to time as Class E Preferred Stock, which additional shares, together with the shares classified pursuant to the Charter, shall constitute a single class of preferred stock.

2. <u>Ranking</u>. In respect of rights to the payment of dividends and the distribution of assets in the event of any liquidation, dissolution or winding up of the Corporation, the Class E Preferred Stock ranks (i) senior to the Corporation's common stock, par value \$0.01 per share (the "Common Stock"), and senior to any other class or series of capital stock of the Corporation other than capital stock referred to in clause (ii) of this sentence, and (ii) junior to any class or series of capital stock of the Corporation the terms of which specifically provide that such class or series of capital stock ranks senior to the Class E Preferred Stock as to the payment of dividends and the distribution of assets in the event of any liquidation, dissolution or winding up of the Corporation. The term "capital stock" does not include convertible debt securities.

3. Dividends.

(a) Subject to the preferential rights of the holders of any class or series of capital stock of the Corporation ranking senior to the Class E Preferred Stock as to dividends, the holders of the outstanding shares of Class E Preferred Stock will be entitled to receive, when, as and if authorized by the Board of Directors of the Corporation (the "Board of Directors") and declared by the Corporation, out of funds legally available for the payment of dividends, cumulative cash dividends at the rate of 8^{7/8}% per annum of the \$25.00 per share liquidation preference of the Class E Preferred Stock (equivalent to an annual rate of \$2.21875 per share). Such dividends will accrue daily, will accrue and be cumulative from the date of issuance and will be payable quarterly in arrears in cash on January 15, April 15, July 15 and October 15 (each, a "Dividend Payment Date") of each year; provided, that if any Dividend Payment Date is not a Business Day (as hereinafter defined), then the dividend which would otherwise have been payable on such Dividend Payment Date may be paid on the next succeeding

-5-

Business Day with the same force and effect as if paid on such Dividend Payment Date and no interest or additional dividends or other sum will accrue on the amount so payable for the period from and after such Dividend Payment Date to such next succeeding Business Day. The period from and including the date of issuance to but excluding the first Dividend Payment Date, and each subsequent period from and including a Dividend Payment Date to but excluding the next succeeding Dividend Payment Date, is hereinafter called a "Dividend Period". Dividends will be payable to holders of record as they appear in the stock transfer books of the Corporation at the close of business on the applicable record date (each, a "Record Date"), which will be the 1st day of the calendar month in which the applicable Dividend Payment Date falls or such other date designated by the Board of Directors that is not more than 30 nor less than ten days prior to such Dividend Payment Date. Notwithstanding any provision to the contrary in the Charter, each outstanding share of Class E Preferred Stock will be entitled to receive a dividend with respect to any Record Date equal to the dividend paid with respect to each other share of Class E Preferred Stock outstanding on such Record Date. The amount of any dividend payable for any Dividend Period, or portion thereof, will be computed on the basis of a 360-day year consisting of twelve 30-day months (it being understood that the dividend payable on July 15, 2004 will be for less than a full Dividend Period). The dividends payable on any Dividend Payment Date or other date, as the case may be.

"Business Day" means any day, other than a Saturday or Sunday, that is not a day on which banking institutions in The City of New York are authorized or required by law, regulation or executive order to be closed. All references herein to "accrued and unpaid" dividends on the Class E Preferred Stock (and all references of like import) include, unless otherwise expressly stated or the context otherwise requires, accumulated dividends, if any, on the Class E Preferred Stock; and all references herein to "accrued and unpaid" dividends on any other class or series of capital stock of the Corporation include, if (and only if) such class or series of capital stock provides for cumulative dividends and unless otherwise expressly stated or the context otherwise requires, accumulated dividends, if any, thereon.

(b) If any shares of Class E Preferred Stock are outstanding, no full dividends will be authorized or declared or paid or set apart for payment on any capital stock of the Corporation of any other class or series ranking, as to dividends, on a parity with or junior to the Class E Preferred Stock for any period unless full cumulative dividends have been or contemporaneously are authorized, declared and paid or authorized, declared and a sum sufficient for the payment thereof set apart for such payment on the Class E Preferred Stock for all past Dividend Periods (including, without limitation, any Dividend Period that terminates on any date upon which dividends on such other class or series of capital stock of the Corporation are authorized or declared or paid or set apart for payment, as the case may be). When such cumulative dividends are not paid in full (or a sum sufficient for such full payment is not set apart therefor) upon the Class E Preferred Stock and the shares of any other class or series of capital stock of the Corporation ranking on a parity as to dividends with the Class E Preferred Stock, all dividends authorized and declared upon the Class E Preferred Stock and any other class

-6-

or series of capital stock of the Corporation ranking on a parity as to dividends with the Class E Preferred Stock will be authorized and declared pro rata so that the amount of dividends authorized and declared per share of Class E Preferred Stock and such other class or series of capital stock of the Corporation will in all cases bear to each other the same ratio that accrued and unpaid dividends per share on the shares of Class E Preferred Stock and such other class or series of capital stock of the Corporation, which will not include any accrual in respect of unpaid dividends for prior dividend periods if the other class or series of capital stock does not provide for cumulative dividends, bear to each other.

Except as provided in the immediately preceding paragraph, unless full cumulative dividends on the Class E Preferred Stock have been or contemporaneously are authorized, declared and paid or authorized, declared and a sum sufficient for the payment thereof set apart for such payment on the Class E Preferred Stock for all past Dividend Periods (including, without limitation, any Dividend Period that terminates on a date that also is a Subject Date (as defined below)), no dividends (other than in shares of Common Stock or shares of any other class or series of capital stock of the Corporation ranking junior to the Class E Preferred Stock as to dividends and as to the distribution of assets upon liquidation, dissolution and winding up of the Corporation) will be authorized or declared or paid or set apart for payment nor will any other distribution be authorized or declared or made upon the Common Stock of the Corporation or any other class or series of capital stock of the Corporation ranking junior to or on a parity with the Class E Preferred Stock as to dividends or as to the distribution of assets upon liquidation, dissolution or winding up of the Corporation, and no shares of Common Stock of the Corporation or shares of any other class or series of capital stock of the Corporation ranking junior to or on a parity with the Class E Preferred Stock as to dividends or as to the distribution of assets upon liquidation, dissolution or winding up of the Corporation will be redeemed, purchased or otherwise acquired for any consideration (or any monies paid to or made available for a sinking fund for the redemption of any such shares of junior or parity stock) by the Corporation (except by conversion into or exchange for shares of any other class or series of capital stock of the Corporation ranking junior to the Class E Preferred Stock as to dividends and as to the distribution of assets upon liquidation, dissolution and winding up of the Corporation and except for the redemption, purchase or acquisition by the Corporation of capital stock of the Corporation of any class or series pursuant to Article VIII (or any similar provisions) of the Charter allowing the Corporation to redeem or repurchase shares of its capital stock to preserve its status as a real estate investment trust (a "REIT") for federal income tax purposes or the status of Host Marriott, L.P., a Delaware limited partnership (the "Operating Partnership", which term includes any successor thereto), as a partnership for federal income tax purposes). As used in this paragraph, the term "Subject Date" means (A) any date on which any dividends are authorized, declared or paid or set apart for payment or other distribution authorized, declared or made upon the Common Stock or any other class or series of the Corporation's capital stock ranking junior to or on a parity with the Class E Preferred Stock as to dividends or as to the distribution of assets upon liquidation, dissolution or winding up of the Corporation, and (B) any date on which any shares of Common Stock or any other class or series of the Corporation's capital stock ranking junior to or on a parity with the Class E Preferred Stock as to dividends or as to the distribution of assets

-7-

upon liquidation, dissolution or winding up of the Corporation are redeemed, purchased or otherwise acquired for any consideration or any money paid to or made available for a sinking fund for the redemption of any such shares of junior or parity stock by the Corporation.

(c) No dividends on the Class E Preferred Stock will be authorized or declared or paid or set apart for payment at such time as any agreement of the Corporation, including any agreement relating to its indebtedness, prohibits such declaration, payment or setting apart for payment or provides that such declaration, payment or setting apart for payment would constitute a breach thereof or a default thereunder, or if such declaration, payment or setting apart for payment or setting apart for payment will be restricted or prohibited by applicable law.

Anything in the Charter to the contrary notwithstanding (including, without limitation, the provisions set forth in the immediately preceding paragraph), dividends on the Class E Preferred Stock will accrue and be cumulative from the date of issuance whether or not the Corporation has earnings, whether or not there are funds legally available for the payment of such dividends and whether or not such dividends are authorized or declared.

(d) No interest, or sum of money in lieu of interest, will be payable in respect of any dividend payment or payments on the Class E Preferred Stock which may be in arrears, and holders of the Class E Preferred Stock will not be entitled to any dividends, whether payable in cash, securities or other property, in excess of the full cumulative dividends described herein.

(e) Any dividend payment made on the Class E Preferred Stock will first be credited against the earliest accrued but unpaid dividend due with respect to the Class E Preferred Stock.

(f) If, for any taxable year, the Corporation elects to designate as "capital gain dividends" (as defined in Section 857 of the Internal Revenue Code of 1986, as amended (the "Code")), any portion (the "Capital Gains Amount") of the dividends (within the meaning of the Code) paid or made available for the year to holders of all classes and series of the Corporation's capital stock (the "Total Dividends"), then the portion of the Capital Gains Amount that is allocable to the holders of the Class E Preferred Stock will be an amount equal to (A) the total Capital Gains Amount multiplied by (B) a fraction (1) the numerator of which is equal to the total dividends (within the meaning of the Code) paid or made available to the holders of the Class E Preferred Stock for that year and (2) the denominator of which is the Total Dividends for that year.

4. Liquidation Preference.

(a) Upon any voluntary or involuntary liquidation, dissolution or winding up of the Corporation, then, before any distribution or payment is made to the holders of any Common Stock of the Corporation or shares of any other class or series of capital stock of the Corporation ranking junior to the Class E Preferred Stock as to the

-8-

distribution of assets upon liquidation, dissolution or winding up of the Corporation, but subject to the preferential rights of the holders of shares of any class or series of capital stock of the Corporation ranking senior to the Class E Preferred Stock as to such distribution of assets upon such liquidation, dissolution or winding up, the holders of the shares of Class E Preferred Stock then outstanding will be entitled to receive and to be paid out of the assets of the Corporation legally available for distribution to its shareholders liquidating distributions in the amount of \$25.00 per share, plus an amount equal to all accrued and unpaid dividends thereon to the date of payment.

(b) After payment to the holders of the Class E Preferred Stock of the full amount of the liquidating distributions (including accrued and unpaid dividends) to which they are entitled, the holders of Class E Preferred Stock, as such, will have no right or claim to any of the remaining assets of the Corporation.

(c) If, upon any voluntary or involuntary liquidation, dissolution or winding up of the Corporation, the assets of the Corporation legally available for distribution to its shareholders are insufficient to pay the full amount of liquidating distributions on all outstanding shares of Class E Preferred Stock and the full amount of the liquidating distributions payable on all outstanding shares of any other classes or series of capital stock of the Corporation ranking on a parity with the Class E Preferred Stock as to the distribution of assets upon liquidation, dissolution or winding up of the Corporation, then the holders of the Class E Preferred Stock and all other such classes or series of capital stock will share ratably in any such distribution of assets in proportion to the full liquidating distributions (including, if applicable, accrued and unpaid dividends) to which they would otherwise respectively be entitled.

(d) If liquidating distributions are made in full to all holders of Class E Preferred Stock and any other classes or series of capital stock of the Corporation ranking on a parity with the Class E Preferred Stock as to the distribution of assets upon liquidation, dissolution or winding up of the Corporation, then, the remaining assets of the Corporation will be distributed among the holders of any other classes or series of capital stock of the Corporation ranking junior to the Class E Preferred Stock as to the distribution, dissolution or winding up, according to their respective rights and preferences.

(e) For purposes of this Section 4, neither the consolidation or merger of the Corporation with or into any other corporation, trust or other entity, nor the sale, lease or conveyance of all or substantially all of the property or business of the Corporation, will be deemed to constitute a liquidation, dissolution or winding up of the Corporation.

5. Redemption.

(a) The Class E Preferred Stock is not redeemable prior to June 2, 2009, except that the Corporation will be entitled, pursuant to the provisions of Article VIII (or any similar provision) of the Charter, to redeem, purchase or acquire shares of Class E Preferred Stock in order to preserve the status of the Corporation as a REIT for

-9-

federal income tax purposes or the status of the Operating Partnership as a partnership for federal income tax purposes. Any date fixed for the redemption of shares of Class E Preferred Stock is hereinafter called a "Redemption Date".

(b) On and after June 2, 2009, the Corporation may, at its option, upon not less than 30 nor more than 60 days' prior written notice to the holders of record of the Class E Preferred Stock to be redeemed, redeem the Class E Preferred Stock, in whole or from time to time in part, for a cash redemption price equal to \$25.00 per share together with (except as provided in Section 6(f) below) all accrued and unpaid dividends to the date fixed for redemption (the "Optional Redemption Price").

(c) In the event of any redemption of Class E Preferred Stock pursuant to Article VIII (or any similar provision) of the Charter in order to preserve the status of the Corporation as a REIT for federal income tax purposes or the status of the Operating Partnership as a partnership for federal income tax purposes, such redemption shall be made on the terms and subject to the conditions set forth in Article VIII of the Charter and in accordance with the further terms and conditions set forth in this Section 5(c) and Section 6 below. If the Corporation calls for redemption any shares of Class E Preferred Stock pursuant to and in accordance with such provisions of Article VIII of the Charter and this Section 5(c), then, anything in the Charter to the contrary notwithstanding, the redemption price for such shares will be an amount in cash equal to \$25.00 per share together with (except as provided in Section 6(f) below) all accrued and unpaid dividends to the date fixed for redemption (the "Charter Redemption Price"). Anything in the Charter to the contrary notwithstanding, the provisions of this Section 5(c) shall apply only to the redemption of Class E Preferred Stock pursuant to Article VIII (or any similar provisions) of the Charter and not to any other purchase or acquisition of shares of Class E Preferred Stock pursuant to Article VIII (or any similar provisions) of the Charter.

(d) Any redemption of shares of Class E Preferred Stock, whether pursuant to paragraph (b) or (c) of this Section 5, will be made in accordance with the applicable provisions set forth in Section 6 below.

6. Procedures for Redemption; Limitations on Redemption.

(a) If fewer than all of the outstanding shares of Class E Preferred Stock are to be redeemed at the option of the Corporation pursuant to Section 5(b) above, the number of shares to be redeemed will be determined by the Corporation and the shares to be so redeemed will be selected by the Corporation pro rata from the holders of record of such shares in proportion to the number of such shares held by such holders (as nearly as may be practicable without creating fractional shares) or by lot or by any other equitable manner determined by the Corporation that will not result in the transfer of any shares of Class E Preferred Stock to a trust for the benefit of a charitable beneficiary pursuant to Article VIII (or any similar provision) of the Charter.

(b) Notice of redemption will be given by publication in The Wall Street Journal or, if such newspaper is not then being published, another newspaper of general circulation in The City of New York, such publication to be made at least once a

-10-

week for two successive weeks commencing not less than 30 nor more than 60 days prior to the Redemption Date, except that no such notice need be published in the case of a redemption pursuant to Section 5(c) above. Notice of any redemption (whether pursuant to Section 5(b) or 5(c) above, as the case may be) will also be mailed by or on behalf of the Corporation, first class postage prepaid, not less than 30 nor more than 60 days prior to the applicable Redemption Date, addressed to each holder of record of shares of Class E Preferred Stock to be redeemed at the address set forth in the share transfer records of the Corporation; provided, that if the Corporation reasonably concludes, based upon the advice of independent tax counsel experienced in such matters, that any redemption made pursuant to Section 5(c) must be made on a date (the "Early Redemption Date") which is earlier than 30 days after the date of such mailing in order to preserve the status of the Corporation as a REIT for federal income tax purposes or the status of the Operating Partnership as a partnership for federal income tax purposes or to comply with federal tax laws relating to the Corporation's qualification as a REIT, then the Corporation may give such shorter notice as is necessary to effect such redemption on the Early Redemption Date. Any notice which has been mailed in the manner provided for in the preceding sentence will be conclusively presumed to have been duly given on the date mailed whether or not the applicable holder receives such notice. In addition to any information required by law or by the applicable rules of any exchange upon which Class E Preferred Stock may be listed or admitted to trading, such notice will state: (1) the Redemption Date; (2) the Optional Redemption Price or the Charter Redemption Price, as the case may be (the "Redemption Price"); (3) the number of shares of Class E Preferred Stock to be redeemed and whether such shares are being redeemed at the option of the Corporation pursuant to Section 5(b) or in order to preserve the Corporation's status as a real estate investment trust for federal income tax purposes pursuant to Section 5(c); (4) the place or places (which will include a place in the Borough of Manhattan, The City of New York) where certificates for such shares are to be surrendered for payment of the Redemption Price; and (5) that dividends on the shares of Class E Preferred Stock to be redeemed will cease to accrue on such Redemption Date. If fewer than all of the outstanding shares of Class E Preferred Stock are to be redeemed, the notice mailed to each holder of shares to be redeemed will also specify the number of shares of Class E Preferred Stock to be redeemed from such holder. No failure to mail or defect in such mailed notice or in the mailing thereof will affect the validity of the proceedings for the redemption of any shares of Class E Preferred Stock except as to the holder to whom notice was defective or not given.

(c) If notice has been published (with respect to a redemption pursuant to Section 5(b) only) and mailed in accordance with Section 6(b) above and all funds necessary for such redemption have been irrevocably set aside by the Corporation on or before the Redemption Date specified in such notice, separate and apart from its other funds, in trust for the benefit of the holders of the Class E Preferred Stock so called for redemption, so as to be, and to continue to be, available therefor, then, from and after the Redemption Date, dividends on the shares of Class E Preferred Stock so called for redemption will cease to accrue, such shares will no longer be deemed to be outstanding, and all rights of the holders thereof as holders of such shares (except the right to receive the Redemption Price together with, if applicable, accrued and unpaid dividends thereon to the Redemption Date) will terminate. In the event any Redemption Date is not a

-11-

Business Day, then payment of the Redemption Price may be made on the next succeeding Business Day with the same force and effect as if made on such Redemption Date and no interest, additional dividends or other sum will accrue on the amount payable for the period from and after such Redemption Date to such next succeeding Business Day.

(d) Upon surrender, in accordance with such notice, of the certificates for any shares of Class E Preferred Stock to be so redeemed (properly endorsed or assigned for transfer, if the Corporation so requires and the redemption notice so states), such shares of Class E Preferred Stock will be redeemed by the Corporation at the Redemption Price. In case fewer than all the shares of Class E Preferred Stock represented by any such certificate are redeemed, a new certificate or certificates will be issued representing the unredeemed shares of Class E Preferred Stock without cost to the holder thereof.

(e) Any deposit of monies with a bank or trust company for the purpose of redeeming Class E Preferred Stock will be irrevocable and such monies will be held in trust for the benefit of the holders of Class E Preferred Stock entitled thereto, except that (1) the Corporation will be entitled to receive from such bank or trust company the interest or other earnings, if any, earned on the monies so deposited in trust; and (2) any balance of the monies so deposited by the Corporation and unclaimed by the holders of the Class E Preferred Stock entitled thereto at the expiration of two years from the applicable Redemption Date will be repaid, together with any interest or other earnings earned thereon, to the Corporation and, after any such repayment, the holders of the shares entitled to the funds so repaid to the Corporation will look only to the Corporation for payment without interest or other earnings thereon.

(f) Anything in the Charter to the contrary notwithstanding, the holders of record of shares of Class E Preferred Stock at the close of business on a Record Date will be entitled to receive the dividend payable with respect to such shares on the corresponding Dividend Payment Date notwithstanding the redemption of such shares after such Record Date and on or prior to such Dividend Payment Date or the Corporation's default in the payment of the dividend due on such Dividend Payment Date, in which case the amount payable upon redemption of such shares of Class E Preferred Stock will not include the dividend payable on such Dividend Payment Date or the holders of record at the close of business on such Record Date as aforesaid. Except as provided in this Section 6(f) and except to the extent that accrued and unpaid dividends are payable as part of the Redemption Price pursuant to Section 5, the Corporation will make no payment or allowance for unpaid dividends, regardless of whether or not in arrears, on shares of Class E Preferred Stock called for redemption.

(g) Unless full cumulative dividends on all outstanding shares of Class E Preferred Stock have been or contemporaneously are authorized, declared and paid or authorized, declared and a sum sufficient for the payment thereof set apart for payment for all past Dividend Periods (including, without limitation, any Dividend Period that

-12-

terminates on the date of any redemption of shares of Class E Preferred Stock referred to below or on the date of any direct or indirect purchase or other acquisition of shares of Class E Preferred Stock referred to below, as the case may be), (i) no shares of Class E Preferred Stock will be redeemed unless all outstanding shares of Class E Preferred Stock are simultaneously redeemed; provided, however, that the foregoing will not prevent the redemption, repurchase or acquisition of shares of Class E Preferred Stock pursuant to Article VIII (or any similar provision) of the Charter in order to preserve the status of the Corporation as a REIT for federal income tax purposes or the status of the Operating Partnership as a partnership for federal income tax purposes or pursuant to a purchase or exchange offer made on the same terms to the holders of all outstanding shares of Class E Preferred Stock as to the payment of dividends and as to the distribution of assets upon liquidation, dissolution and winding up of the Corporation); provided, however, that the foregoing will not prevent the redemption, purchase or acquisition of shares of Class E Preferred Stock pursuant to Article VIII (or any similar provision) of the Charter in order to preserve the status of the Corporation; provided, however, that the foregoing will not prevent the redemption, purchase or acquisition of shares of Class E Preferred Stock pursuant to Article VIII (or any similar provision) of the Charter in order to preserve the status of the Corporation as a REIT for federal income tax purposes or the status of the Corporation, purchase or acquisition of shares of Class E Preferred Stock pursuant to Article VIII (or any similar provision) of the Charter in order to preserve the status of the Corporation as a REIT for federal income tax purposes or the status of the Operating Partnership as a partnership for federal income tax purposes or the status of the Corporation as a REIT for federal income tax purposes or pursuant to a purchase or acquisiti

7. Voting Rights. Except as set forth below in this Section 7, the holders of the Class E Preferred Stock do not have any voting rights.

(a) Whenever dividends on any shares of Class E Preferred Stock are in arrears for six or more Dividend Periods, whether or not such Dividend Periods are consecutive, the number of directors then constituting the Board of Directors of the Corporation will be automatically increased by two (if not already increased by two by reason of the election of directors by the holders of any other class or series of capital stock of the Corporation upon which like voting rights have been conferred and are exercisable and with which the Class E Preferred Stock is entitled to vote as a class with respect to the election of such two directors) and the holders of shares of Class E Preferred Stock (voting together as a single class with all other classes or series of capital stock of the Corporation upon which like voting rights have been conferred and are exercisable and which are entitled to vote as a class with the Class E Preferred Stock in the election of such two directors) will be entitled to vote for the election of a total of two additional directors of the Corporation at a special meeting called by an officer of the Corporation at the request of the holders of record of at least 10% of the outstanding shares of Class E Preferred Stock or by the holders of any other class or series of capital stock of the Corporation upon which like voting rights have been conferred and are exercisable and which is entitled to vote as a class with the Class E Preferred Stock or by the holders of any other class or series of capital stock of the Corporation upon which like voting rights have been conferred and are exercisable and which is entitled to vote as a class with the Class E Preferred Stock in the election of such two additional directors (unless such request is received less than 90 days before the date fixed for the next annual or special meeting of stockholders), and at each subsequent annual meeting of stockholders, until all dividends accumulated on the Class E Preferred Stock

-13-

for all past Dividend Periods and the then current Dividend Period have been fully paid or authorized and declared and a sum sufficient for the payment thereof set aside for payment in full, whereupon the right of the holders of Class E Preferred Stock to elect such two directors will cease and (unless there are one or more other classes or series of capital stock of the Corporation upon which like voting rights have been conferred and are exercisable) the term of office of such two directors previously so elected will immediately and automatically terminate, such directors will no longer be qualified to serve and the authorized number of directors of the Corporation will thereupon return to the number of authorized directors otherwise in effect, but subject always to the same provisions for the reinstatement and divestment of the right to elect such two additional directors in the case of any such future dividend arrearage.

In the case of any such request for a special meeting (unless such request is received less than 90 days before the date fixed for the next annual or special meeting of stockholders), such meeting will be held on the earliest practicable date at the place designated by the holders of capital stock requesting such meeting or, if none, at a place designated by the Corporate Secretary of the Corporation, upon notice similar to that required for an annual meeting of stockholders. If such special meeting is not called by an officer of the Corporation within 30 days after such request, then the holders of record of at least 10% of the outstanding shares of Class E Preferred Stock may designate in writing a holder of Class E Preferred Stock to call such meetings of stockholders and will be held at the place designated by the holder calling such meeting. At all times that the voting rights conferred by this Section 7(a) are exercisable, the holders of Class E Preferred Stock will have access to the stock transfer records of the Corporation. The Corporation will pay all costs and expenses of calling and holding any meeting and of electing directors pursuant to this Section 7(a), including, without limitation, the cost of preparing, reproducing and mailing the notice of such meeting, the cost of renting a room for such meeting to be held, and the cost of collecting and tabulating votes.

The procedures in this Section 7(a) for the calling of meetings and the election of directors will, to the extent permitted by law, supersede anything inconsistent contained in the Charter or Bylaws of the Corporation and, without limitation to the foregoing, the provisions of Sections 13(a)(2) and 13(b) of Article II of the Bylaws of the Corporation will not be applicable to the election of directors by holders of Class E Preferred Stock pursuant to this Section 7. Notwithstanding the provisions of Section 2 of Article III of the Bylaws of the Corporation, subject to the limitations on the number of directors set forth in Article VII of the Charter, the number of directors constituting the entire Board of Directors of the Corporation will be automatically increased to include the directors to be elected pursuant to this Section 7(a).

So long as any shares of Class E Preferred Stock are outstanding, the number of directors constituting the entire Board of Directors of the Corporation will at all times be such so that the exercise, by the holders of the Class E Preferred Stock and the holders of any other classes or series of capital stock of the Corporation upon which like voting rights have been conferred, of the right to elect directors under the

-14-

circumstances provided above will not contravene any provision of the Corporation's Charter or Bylaws restricting the number of directors which may constitute the entire Board of Directors of the Corporation.

If at any time when the voting rights conferred upon the Class E Preferred Stock pursuant to this Section 7(a) are exercisable, any vacancy in the office of a director elected pursuant to this Section 7(a) occurs, then such vacancy may be filled only by the remaining director elected pursuant to this Section 7(a) or by vote of the holders of record of the outstanding Class E Preferred Stock and any other classes or series of capital stock of the Corporation upon which like voting rights have been conferred and are exercisable and which are entitled to vote as a class with the Class E Preferred Stock in the election of directors pursuant to this Section 7(a). Any director elected or appointed pursuant to this Section 7(a) may be removed only by the holders of the outstanding Class E Preferred Stock and any other classes or series of capital stock of the Corporation upon which like voting rights have been conferred and are exercisable and which are entitled to vote as a class with the Class E or series of the outstanding Class E Preferred Stock and any other classes or series of capital stock of the Corporation upon which like voting rights have been conferred and are exercisable and which are entitled to vote as a class with the Class E Preferred Stock in the election of directors pursuant to this Section 7(a), and may not be removed by the holders of the Common Stock.

(b) So long as any shares of Class E Preferred Stock remain outstanding, the Corporation will not, without the affirmative vote or consent of the holders of at least two-thirds of the shares of Class E Preferred Stock outstanding at the time, given in person or by proxy either in writing or at a meeting (with the Class E Preferred Stock voting separately as a class), (A) authorize, create or issue, or increase the authorized or issued amount of, any class or series of capital stock of the Corporation ranking senior to the Class E Preferred Stock as to the payment of dividends or the distribution of assets upon liquidation, dissolution or winding up of the Corporation or reclassify any authorized capital stock of the Corporation into such shares, or create, authorize or issue any obligation or security convertible into, exchangeable or exercisable for, or evidencing the right to purchase, any such shares, or (B) amend, alter or repeal any provisions of the Charter, whether by the merger, consolidation or otherwise (an "Event"), so as to materially and adversely affect any right, preference, privilege or voting power of the Class E Preferred Stock; provided, however, with respect to the occurrence of any Event, so long as each share of Class E Preferred Stock then outstanding remains outstanding or is converted into like securities of the surviving or resulting entity, in each case with the preferences, rights, privileges, voting powers and other terms thereof materially unchanged, taking into account that upon the occurrence of an Event the Corporation may not be the surviving entity and the surviving entity may be a non-corporate entity, such as a limited liability company, limited partnership or business trust, in which case the Class E Preferred Stock would be converted into an equity interest, other than capital stock, having preferences, rights, privileges, voting powers and other terms which are materially unchanged from those of the Class E Preferred Stock, the occurrence of such Event will not be deemed to materially and adversely affect such rights, preferences, privileges or voting powers of the Class E Preferred Stock; and provided, further, that (i) any increase in the amount of authorized Preferred Stock or Common Stock, (ii) any increase in the amount of authorized shares of Class E Preferred Stock, or (iii) the creation, issuance or increase in the amount of authorized shares of any other class or series of capital stock of the Corporation, in each

-15-

case ranking on a parity with or junior to the Class E Preferred Stock as to the payment of dividends and the distribution of assets upon liquidation, dissolution or winding up of the Corporation, will not be deemed to materially and adversely affect such rights, preferences, privileges or voting powers. For purposes of this paragraph, the filing in accordance with applicable law of articles supplementary or any similar document setting forth or changing the designations, preferences, conversion or other rights, voting powers, restrictions, limitation as to dividends, qualifications or other terms of any class or series of capital stock of the Corporation will be deemed an amendment to the Charter.

(c) The foregoing voting provisions will not apply if, at or prior to the time when the act with respect to which such vote would otherwise be required is effected, all outstanding shares of Class E Preferred Stock have been redeemed or called for redemption and sufficient funds have been deposited in trust in accordance with the terms of Section 6 hereof to effect such redemption.

(d) On any matter submitted to a vote of the holders of Class E Preferred Stock or on which the Class E Preferred Stock otherwise is entitled to vote (as expressly provided in the Charter), including any action by written consent, each share of Class E Preferred Stock is entitled to one vote, except that when shares of any other class or series of Preferred Stock of the Corporation have the right to vote with the Class E Preferred Stock as a single class on any matter, the Class E Preferred Stock and the shares of each such other class or series will have one vote for each \$25.00 of liquidation preference (excluding accrued dividends). The provisions of this paragraph will supersede any inconsistent provisions of the Bylaws of the Corporation.

8. Conversion. The Class E Preferred Stock is not convertible into or exchangeable for any other property or securities of the Corporation.

9. Office or Agency in New York City. The Corporation will at all times maintain an office or agency in the Borough of Manhattan, The City of New York, where shares of Class E Preferred Stock may be surrendered for payment (including upon redemption), registration of transfer or exchange.

10. No Preemptive Rights. The Class E Preferred Stock has no preemptive rights.

11. <u>Status of Redeemed and Reacquired Class E Preferred Stock</u>. In the event any shares of Class E Preferred Stock are redeemed pursuant to Section 5 hereof or otherwise reacquired by the Corporation, the shares so redeemed or reacquired will become authorized but unissued shares of Class E Preferred Stock, available for future issuance and reclassification by the Corporation.

12. <u>Severability</u>. If any preference, right, voting power, restriction, limitation as to dividends or other distributions, qualification, term or condition of redemption or other term of the Class E Preferred Stock is invalid, unlawful or incapable of being enforced by reason of any rule of law or public policy, then, to the extent permitted by law, all other preferences, rights, voting powers, restrictions, limitations as to dividends

-16-

or other distributions, qualifications, terms or conditions of redemption and other terms of the Class E Preferred Stock which can be given effect without the invalid, unlawful or unenforceable preference, right, voting power, restriction, limitation as to dividends or other distributions, qualification, term or condition of redemption or other term of the Class E Preferred Stock will remain in full force and effect and will not be deemed dependent upon any other such preference, right, voting power, restriction, limitation, term or condition of redemption or other term of the Class E Preferred Stock unless so expressed herein.

ARTICLE VII Board of Directors

Section 7(a) <u>Number of Directors.</u> Effective upon the filing of these Articles of Amendment and Restatement with the State Department of Assessments and Taxation of Maryland, the number of directors shall be increased from two (2) to eight (8). Except as otherwise fixed by or pursuant to the provisions of Article VI hereof relating to the rights of the holders of any class or series of stock having a preference over the Common Stock as to dividends or upon liquidation to elect additional directors under specified circumstances, the number of directors may thereafter be increased or decreased pursuant to the Bylaws of the Corporation; provided such number established in accordance with the Bylaws is not decreased to less than three (3) nor increased to more than thirteen (13).

Section 7(b) <u>Removal of Directors</u>. Subject to the rights of holders of one or more classes or series of Capital Stock other than Common Stock to elect one or more directors, any director may be removed only for cause and only by the affirmative vote of stockholders holding at least two thirds of all the votes entitled to be cast for the election of directors.

Section 7(c) <u>Vacancies</u>. Except in the case of a vacancy on the Board of Directors among the directors elected by a class or series of Capital Stock other than Common Stock, any vacancy on the Board of Directors may be filled by the affirmative vote of the remaining directors (except that a vacancy which results from an increase in the number of directors may be filled by a majority of the entire Board of Directors) and, in the case of a vacancy resulting from the removal of a director, by the stockholders by the affirmative vote of two-thirds of the votes entitled to be cast for the election of directors. Any vacancy on the Board of Directors among the directors elected by a class or series of Capital Stock other than Common Stock may be filled by a majority of the remaining directors elected by that class or series or by the sole remaining director elected by that class or series, or by the stockholders of that class or series unless otherwise provided in the articles supplementary for that class or series.

Section 7(d) <u>Amendments</u>. Notwithstanding any other provisions of the charter or Bylaws of the Corporation, the affirmative vote of stockholders holding at least two-thirds of all of the votes entitled to be cast thereon shall be required to amend, alter,

-17-

change, repeal, or adopt any provisions inconsistent with the provisions of this ARTICLE VII.

ARTICLE VIII

Restriction on Transfer and Ownership of Shares of Capital Stock

Section 8.1 Definitions. For the purpose of this Article VIII, the following terms shall have the following meanings:

<u>Beneficial Ownership</u>. The term "Beneficial Ownership" shall mean ownership of shares of Capital Stock by a Person, whether the interest in the shares of Capital Stock is held directly or indirectly (including by a nominee), and shall include (in addition to direct ownership and indirect ownership through a nominee or similar arrangement) interests that would be treated as owned through the application of Section 544 of the Code, as modified by Section 856(h)(1)(B) of the Code. The terms "Beneficial Owner," "Beneficially Owns" and "Beneficially Owned" shall have the correlative meanings.

Benefit Plan Investor. The term "Benefit Plan Investor" shall have the meaning provided in 29 C.F.R. § 2510.3-101(f)(2), or any successor regulation thereto.

<u>Business Day</u>. The term "Business Day" shall mean any day, other than a Saturday or Sunday, that is neither a legal holiday nor a day on which banking institutions in the state of Maryland or in the state of New York are authorized or required by law, regulation or executive order to close.

<u>Charitable Beneficiary</u>. The term "Charitable Beneficiary" shall mean one or more beneficiaries of the Charitable Trust as determined pursuant to Section 8.3.7, provided that each such organization must be described in Sections 501(c)(3), 170(b)(1)(A) (other than clause (vii) or (viii) thereof) and 170(c)(2) of the Code and contributions to each such organization must be eligible for deduction under each of Sections 170(b)(1)(A), 2055 and 2522 of the Code.

Charitable Trust. The term "Charitable Trust" shall mean any trust provided for in Section 8.2.1(b)(i) and Section 8.3.1.

<u>Charitable Trustee</u>. The term "Charitable Trustee" shall mean the Person, unaffiliated with the Corporation and a Prohibited Owner, that is appointed by the Corporation from time to time to serve as trustee of the Charitable Trust. In the absence of such designation, the Charitable Trustee shall be First National Bank of Chicago.

<u>Closing Price</u>. The "Closing Price" on any date shall mean the last sale price for such shares of Capital Stock, regular way, or, in case no such sale takes place on such day, the average of the closing bid and asked prices, regular way, for such

-18-

shares of Capital Stock, in either case as reported on the principal consolidated transaction reporting system with respect to securities listed or admitted to trading on the NYSE or, if such shares of Capital Stock are not listed or admitted to trading on the NYSE, as reported on the principal consolidated transaction reporting system with respect to securities listed on the principal national securities exchange on which such shares of Capital Stock are not listed or admitted to trading on any national securities exchange, the last quoted price, or, if not so quoted, the average of the high bid and low asked prices, in the over-the-counter market, as reported by the NASDAQ Stock Market or, if such system is no longer in use, the principal other automated quotation system that may then be in use or, if such shares of Capital Stock are not quoted by any such organization, the average of the closing bid and asked prices as furnished by a professional market maker making a market in such shares of Capital Stock selected by the Board of Directors or, in the event that no trading price is available for such shares of Capital Stock, the fair market value of such shares, as determined in good faith by the Board of Directors.

Code. The term "Code" means the Internal Revenue Code of 1986, as amended.

<u>Constructive Ownership</u>. The term "Constructive Ownership" shall mean ownership of shares of Capital Stock by a Person, whether the interest in shares of Capital Stock is held directly or indirectly (including by a nominee), and shall include any interests that would be treated as owned through the application of Section 318(a) of the Code, as modified by Section 856(d)(5) of the Code. The terms "Constructive Owner," "Constructively Owns" and "Constructively Owned" shall have the correlative meanings.

Effective Date. The term "Effective Date" shall mean the date on which the Effective Time occurs.

Effective Time. The term "Effective Time" shall mean the later of (i) the time the State Department of Assessments and Taxation of Maryland accepts the articles of merger for the Merger for record or (ii) the time established under the articles of merger for the Merger.

ERISA Investor. The term "ERISA Investor" shall mean any holder of shares of Capital Stock that is (i) an employee benefit plan subject to Title I of the Employee Retirement Income Security Act of 1974, as amended ("ERISA"), (ii) a plan as defined in Section 4975(e) of the Code (any such employee benefit plan or "plan" described in clause (i) or this clause (ii) being referred to herein as a "Plan"), (iii) a trust which was established pursuant to a Plan, or a nominee for such trust or Plan, or (iv) an entity whose underlying assets include assets of a Plan by reason of such Plan's investment in such entity.

-19-

Excepted Holder. The term "Excepted Holder" shall mean a stockholder of the Corporation for whom an Excepted Holder Limit is created by the Board of Directors pursuant to Section 8.2.7.

Excepted Holder Limit. The term "Excepted Holder Limit" shall mean, provided that (and only so long as) the affected Excepted Holder complies with all of the requirements established by the Board of Directors pursuant to Section 8.2.7, and subject to adjustment pursuant to Section 8.2.8, the percentage limit established by the Board of Directors pursuant to Section 8.2.7.

Excluded Holder. The term "Excluded Holder" shall mean any Person who acquires Constructive Ownership or Beneficial Ownership of shares of Common Stock solely by reason of the Transfer of Common Stock in the Merger and who, immediately following the Merger, either Beneficially Owns or Constructively Owns shares of Common Stock in excess of the Ownership Limit solely by reason of such Transfer of Common Stock in the Merger.

Excluded Holder Limit. The term "Excluded Holder Limit" shall mean, with respect to any Excluded Holder, the lesser of (i) shares of Capital Stock representing 9.9% (in value) of the outstanding shares of Capital Stock of the Corporation or (ii) the shares of Capital Stock that such Excluded Holder was considered to Constructively Own immediately following the Merger solely by reason of the Merger (taking into account only such shares of Capital Stock and no other shares as to which such Person may thereafter become, for any reason, the Constructive Owner or the Beneficial Owner), provided, however, that if at any time the Excluded Holder Limit for any Excluded Holder would be less than the Ownership Limit, such Excluded Holder shall cease to be an Excluded Holder and the Ownership Limit shall thereafter apply to such Person.

Market Price. The term "Market Price" on any date shall mean, with respect to any class or series of outstanding shares of Capital Stock, the Closing Price for such shares of Capital Stock on such date.

<u>Merger</u>. The term "Merger" shall mean the merger of Host Marriott Corporation, a Delaware corporation, with and into the Corporation, with the Corporation being the surviving entity and with the outstanding shares of capital stock of Host Marriott Corporation being converted into shares of Capital Stock as set forth in the articles of merger for the Merger.

NYSE. The term "NYSE" shall mean the New York Stock Exchange, Inc.

<u>Ownership Limit</u>. The term "Ownership Limit" shall mean (i) with respect to shares of Common Stock, 9.8% (in value or number of shares, whichever is more restrictive) of the outstanding Common Stock of the Corporation; and (ii) with respect to any class or series of shares of Preferred Stock or other stock, 9.8% (in value or

-20-

number of shares, whichever is more restrictive) of the outstanding shares of such class or series of Preferred Stock or other stock of the Corporation.

Person. The term "Person" shall mean an individual, corporation, partnership, estate, trust (including a trust qualified under Sections 401(a) or 501(c)(17) of the Code), portion of a trust permanently set aside for or to be used exclusively for the purposes described in Section 642(c) of the Code, association, private foundation within the meaning of Section 509(a) of the Code, joint stock company, limited liability company, or other entity and also includes a group as that term is used for purposes of Section 13(d)(3) of the Securities Exchange Act of 1934, as amended; provided, however, that the term "Person" shall not include any group as that term is used for purposes of Section 13(d)(3) of the Securities Exchange Act of 1934, as amended, if such "group" would be an Excluded Holder (but any Person that is a member of such "group" shall still be considered to be a "Person" for purposes hereof).

<u>Prohibited Owner</u>. The term "Prohibited Owner" shall mean any Person, who, but for the provisions of Section 8.2.1, would Beneficially Own or Constructively Own shares of Capital Stock, and if appropriate in the context, shall also mean any Person who would have been the record owner of shares of Capital Stock that the Prohibited Owner would have so owned.

<u>Publicly Offered Securities</u>. The term "Publicly Offered Securities" shall have the meaning provided in 29 C.F.R. Section 2510.3-101(b)(2), or any successor regulation thereto.

REIT. The term "REIT" shall mean a real estate investment trust within the meaning of Section 856 of the Code.

Restriction Date. The term "Restriction Date" shall mean the first day after the Effective Date.

<u>Restriction Termination Date</u>. The term "Restriction Termination Date" shall mean the first day after the Effective Date on which the Board of Directors determines that it is no longer in the best interests of the Corporation to attempt to, or continue to, qualify as a REIT or that compliance with the restrictions and limitations on Beneficial Ownership, Constructive Ownership and Transfers of shares of Capital Stock set forth herein is no longer required in order for the Corporation to qualify as a REIT.

<u>Transfer</u>. The term "Transfer" shall mean any issuance, sale, transfer, gift, assignment, devise or other disposition, as well as any other event (or any agreement to take any such actions or cause any such events) that causes any Person to acquire Beneficial Ownership or Constructive Ownership of shares of Capital Stock, or the right to vote or receive dividends on shares of Capital Stock, including without limitation, (a) the issuance and transfer to holders of shares of Host Marriott Corporation of shares of Capital Stock in the Merger, (b) a change in the capital structure of the Corporation, (c) a change in the relationship between two or more Persons which causes

-21-

a change in ownership of shares of Capital Stock by application of either Section 544 of the Code, as modified by Section 856(h) or Section 318(a) of the Code, as modified by Section 856(d)(5), (d) the grant or exercise of any option or warrant (or any disposition of any option or warrant, or any event that causes any option or warrant not theretofore exercisable to become exercisable), pledge, security interest or similar right to acquire shares of Capital Stock, (e) any disposition of any securities or rights convertible into or exchangeable for shares of Capital Stock or any interest in shares of Capital Stock or any exercise of any such conversion or exchange right, (f) Transfers of interests in other entities that result in changes in Beneficial Ownership or Constructive Ownership of shares of Capital Stock, and (g) solely for purposes of applying the Excluded Holder Limit, any change in the value of one class or series of shares of Capital Stock relative to the value of any other class or series of shares of Capital Stock, in each case, whether voluntary or involuntary, whether owned of record, Constructively Owned or Beneficially Owned, and whether by operation of law or otherwise. (For purposes of this Article VIII, the right of a limited partner in Host Marriott, L.P., a Delaware limited partnership (or any successor thereto), to require the partnership of Host Marriott, L.P. shall not be considered to be an option or similar right to acquire shares of Capital Stock of the Corporation so long as such Section 8.6 is not amended in a manner that would grant to a limited partner shares of Capital Stock and so long as the restrictions in Section 8.6.C of such Agreement apply to the exercise of the rights set forth in such Section 8.6.) The terms "Transferring" and "Transferred" shall have the correlative meanings.

Section 8.2 Restrictions on Ownership and Transfer of Shares.

Section 8.2.1 <u>Ownership Limitations</u>. During the period commencing at the Effective Time and ending at the close of business on the Restriction Termination Date:

(a) Basic Restrictions.

(i) (1) No Person, other than an Excepted Holder or an Excluded Holder, shall Beneficially Own or Constructively Own shares of Capital Stock in excess of the Ownership Limit, (2) no Excepted Holder shall Beneficially Own or Constructively Own shares of Capital Stock in excess of the Excepted Holder Limit for such Excepted Holder, and (3) commencing at 12:01 a.m. (Eastern Standard Time) on the Restriction Date, no Excluded Holder shall Beneficially Own or Constructively Own shares of Capital Stock in excess of the Excluded Holder Limit for such Excluded Holder, and (3) commencing at 12:01 a.m. (Eastern Standard Time) on the Restriction Date, no Excluded Holder shall Beneficially Own or Constructively Own shares of Capital Stock in excess of the Excluded Holder Limit for such Excluded Holder.

(ii) No Person shall Beneficially Own or Constructively Own shares of Capital Stock to the extent that (1) such Beneficial Ownership of shares of Capital Stock would result in the Corporation being "closely held" within the meaning of

-22-

Section 856(h) of the Code (without regard to whether the ownership interest is held during the last half of a taxable year), (2) such Constructive Ownership would cause either the Corporation to be considered to Constructively Own an interest in a tenant that is described in Section 856(d)(2)(B) of the Code for purposes of applying Section 856(c) of the Code or Host Marriott, L.P. (or any successor thereto) to be considered to Constructively Own an interest in a tenant that is described in Section 856(d)(2)(B) of the Code for purposes of applying Section 7704(d) of the Code, or (3) such Beneficial Ownership or Constructive Ownership of shares of Capital Stock would result in the Corporation otherwise failing to qualify as a REIT or Host Marriott, L.P. (or any successor thereto) to fail to qualify as a partnership for federal income tax purposes.

(iii) No Person shall Transfer any shares of Capital Stock if, as a result of the Transfer, the outstanding shares of all classes and series of Capital Stock would be Beneficially Owned by less than 100 Persons (determined without reference to the rules of attribution under Section 544 of the Code). Subject to Section 8.5 and notwithstanding any other provisions contained herein, any Transfer of shares of Capital Stock (whether or not such Transfer is the result of a transaction entered into through the facilities of the NYSE or any other national securities exchange or automated inter-dealer quotation system) that, if effective, would result in outstanding shares of all classes and series of Capital Stock being Beneficially Owned by less than 100 Persons (determined under the principles of Section 856(a)(5) of the Code) shall be void <u>ab initio</u>, and the intended transferee shall acquire no rights in such shares of Capital Stock.

(b) <u>Transfer in Trust</u>. If, as a result of the Merger and the Transfer of shares of Capital Stock to holders of shares of Host Marriott Corporation, a Delaware corporation, any Person Beneficially Owns or Constructively Owns shares of Capital Stock in violation of Section 8.2.1(a)(i) or 8.2.1(a) (ii) or 8.2.1(a)(iii) as of 12:01 a.m. (Eastern Standard Time) on the Restriction Date, then that number of shares of Capital Stock the Beneficial Ownership or Constructive Ownership of which otherwise would cause such Person to violate Section 8.2.1(a)(i) or 8.2.1(a)(ii) or 8.2.1(a)(iii) (whichever is applicable) (rounded upward to the nearest whole share) shall be automatically transferred to a Charitable Trust for the benefit of a Charitable Beneficiary, as described in Section 8.3, effective as of 12:01 a.m. (Eastern Standard Time) on the Restriction Date, and such Person shall have no rights in such shares of Capital Stock (except as otherwise provided in Section 8.3.5(b)). If any Transfer of shares of Capital Stock other than as a result of the Merger and Transfer of shares of Capital Stock to holders of shares of Host Marriott Corporation (whether or not such Transfer is the result of a transaction entered into through the facilities of the NYSE or any other national securities exchange or automated inter-dealer quotation system) occurs which, if effective, would result in any Person Beneficially Owning or Constructively Owning shares of Capital Stock in violation of Section 8.2.1(a)(i) or 8.2.1(a)(ii) or 8.2.1(a)(iii), as applicable.

(i) then that number of shares of Capital Stock the Beneficial Ownership or Constructive Ownership of which otherwise would cause such Person to violate Section 8.2.1(a)(i) or 8.2.1(a)(ii) or 8.2.1(a)(iii) (rounded upward to the nearest whole share) shall be automatically transferred to a Charitable Trust for the

-23-

benefit of a Charitable Beneficiary, as described in Section 8.3, effective as of the close of business on the Business Day prior to the date of such Transfer (or as of the close of business on the Effective Date as to any such Transfer that occurs on the Effective Date), and such Person shall acquire no rights in such shares of Capital Stock; or

(ii) if the transfer to the Charitable Trust described in clause (i) of this sentence would not be effective for any reason to prevent the violation of Section 8.2.1(a)(i) or 8.2.1(a)(ii) or 8.2.1(a)(iii), as applicable, then the Transfer of that number of shares of Capital Stock that otherwise would cause any Person to violate Section 8.2.1(a)(i) or 8.2.1(a)(ii) or 8.2.1(a)(iii), as applicable, shall be void <u>ab initio</u>, and the intended transferee shall acquire no rights in such shares of Capital Stock.

Section 8.2.2 <u>Remedies for Breach</u>. If the Board of Directors or any duly authorized committee thereof shall at any time determine in good faith that a Transfer or other event has taken place that results in a violation of Section 8.2.1 or that a Person intends to acquire or has attempted to acquire Beneficial Ownership or Constructive Ownership of any shares of Capital Stock in violation of Section 8.2.1 (whether or not such violation is intended), the Board of Directors or a committee thereof shall take such action as it deems advisable to refuse to give effect to or to prevent such Transfer or other event, including, without limitation, causing the Corporation to redeem shares of Capital Stock, refusing to give effect to such Transfer on the books of the Corporation or instituting proceedings to enjoin such Transfer or other event; <u>provided</u>, <u>however</u>, that any Transfer or attempted Transfer or other event in violation of Section 8.2.1 shall automatically result in the transfer to the Charitable Trust described above, and, where applicable under Section 8.2.1(b)(ii), such Transfer (or other event) shall be void <u>ab initio</u> as provided above irrespective of any action (or non-action) by the Board of Directors or a committee thereof.

Section 8.2.3 <u>Notice of Restricted Transfer</u>. Any Person who acquires or attempts or intends to acquire Beneficial Ownership or Constructive Ownership of shares of Capital Stock that will or may violate Section 8.2.1(a) or any Person who would have owned shares of Capital Stock that resulted in a transfer to the Charitable Trust pursuant to the provisions of Section 8.2.1(b), shall immediately give written notice to the Corporation of such event, or in the case of such a proposed or attempted transaction, give at least 15 days prior written notice, and shall provide to the Corporation such other information as the Corporation may request in order to determine the effect, if any, of such acquisition or ownership on the Corporation's status as a REIT.

Section 8.2.4 <u>Owners Required To Provide Information</u>. During the period commencing at the Effective Time and ending at the close of business on the Restriction Termination Date:

(a) Every stockholder of record of more than five percent (or such lower percentage as required by the Code or the Treasury Regulations promulgated thereunder) of the outstanding shares of Capital Stock within 30 days after the end of each taxable year, shall give written notice to the Corporation stating the name and

-24-

address of such owner, the number of shares Beneficially Owned, and a description of the manner in which such shares of Capital Stock are held; provided that a stockholder of record who holds outstanding shares of Capital Stock as nominee for another Person, which other Person is required to include in gross income the dividends received on such shares (an "Actual Owner"), shall give written notice to the Corporation stating the name and address of such Actual Owner and the number of shares of Capital Stock of such Actual Owner with respect to which the stockholder of record is nominee. Each such stockholder of record and each Actual Owner shall provide to the Corporation such additional information as the Corporation may request in order to determine the effect, if any, of such Beneficial Ownership on the Corporation's status as a REIT and to ensure compliance with the Ownership Limit.

(b) Each Person who is a Beneficial Owner or Constructive Owner of shares of Capital Stock and each Person (including the stockholder of record) who is holding shares of Capital Stock for a Beneficial Owner or Constructive Owner shall provide to the Corporation such information as the Corporation may request, in good faith, in order to determine the Corporation's status as a REIT and to comply with requirements of any taxing authority or governmental authority or to determine such compliance.

Section 8.2.5 <u>Remedies Not Limited</u>. Subject to Section 8.5, nothing contained in this Section 8.2 shall limit the authority of the Board of Directors to take such other action as it deems necessary or advisable to protect the Corporation and the interests of its stockholders in preserving the Corporation's status as a REIT.

Section 8.2.6 <u>Ambiguity</u>. In the case of an ambiguity in the application of any of the provisions of this Section 8.2, Section 8.3 or any definition contained in Section 8.1, the Board of Directors shall have the power to determine the application of the provisions of this Section 8.2 or Section 8.3 with respect to any situation based upon the facts known to it. If Section 8.2 or 8.3 requires an action by the Board of Directors and the charter of the Corporation fails to provide specific guidance with respect to such action, the Board of Directors shall have the power to determine the action to be taken so long as such action is not contrary to the provisions of Sections 8.1, 8.2 or 8.3.

Section 8.2.7 Exceptions.

(a) The Board of Directors, in its sole and absolute discretion, may grant to any Person who makes a request therefor an exception to the Ownership Limit (or one or more elements thereof) with respect to the ownership of any series or class of Capital Stock of the Corporation, subject to the following conditions and limitations: (A) the Board of Directors shall have determined that (x) assuming such Person would Beneficially Own or Constructively Own the maximum amount of shares of Common Stock and stock of the Corporation (other than Common Stock) permitted as a result of the exception to be granted and (y) assuming that all other Persons who would be treated as "individuals" for purposes of Section 542(a)(2) of the Code (determined taking into

account Section 856(h)(3)(A) of the Code) would Beneficially Own or Constructively Own the maximum amount of shares of Common Stock and stock of the Corporation (other than Common Stock) permitted under this Article VIII (taking into account any exception, waiver or exemption granted under this Section 8.2.7 to (or with respect to) such Persons), the Corporation would not be "closely held" within the meaning of Section 856(h) of the Code (assuming that the ownership of shares of Capital Stock is determined during the second half of a taxable year) and would not otherwise fail to qualify as a REIT; and (B) such Person provides to the Board of Directors such representations and undertakings, if any, as the Board of Directors may, in its sole and absolute discretion, determine to be necessary in order for it to make the determination that the conditions set forth in clause (A) above of this Section 8.2.7(a) have been and/or will continue to be satisfied (including, without limitation, an agreement as to a reduced Ownership Limit or Excepted Holder Limit for such Person with respect to the Beneficial Ownership or Constructive Ownership of one or more other classes or series of shares of Capital Stock not subject to the exception), and such Person agrees that any violation of such representations and undertakings or any attempted violation thereof will result in the application of the remedies set forth in Section 8.2 with respect to shares of Capital Stock held in excess of the Ownership Limit or the Excepted Holder Limit (as may be applicable) with respect to such Person (determined without regard to the exception granted such Person under this subparagraph (a)). If a member of the Board of Directors requests that the Board of Directors grant an exception pursuant to this subparagraph (a) with respect to such member, or with respect to any other Person if such Board member would be considered to be the Beneficial Owner or Constructive Owner of shares of Capital Stock owned by such other Person, such member of the

(b) In addition to exceptions permitted under subparagraph (a) above, the Board of Directors, in its sole and absolute discretion, may grant to any Person who makes a request therefor (a "Requesting Person") an exception from the Ownership Limit (or one or more elements thereof) if: (i) such Person submits to the Board of Directors information satisfactory to the Board of Directors, in its reasonable discretion, demonstrating that such Requesting Person is not an individual for purposes of Section 542(a)(2) of the Code (determined taking into account Section 856(h)(3)(A) of the Code); (ii) such Requesting Person submits to the Board of Directors information satisfactory to the Board of Directors, in its reasonable discretion, demonstrating that no Person who is an individual for purposes of Section 542(a)(2) of the Code (determined taking into account Section 856(h)(3)(A) of the Code) would be considered to Beneficially Own shares of Capital Stock in excess of the Ownership Limit by reason of the Requesting Person's ownership of shares of Capital Stock in excess of the Ownership Limit by reason of the Requesting Person submits to the Board of Directors, in its reasonable discretion, demonstrating that no Person who is a satisfactory to the Board of Directors, in excess of the Ownership Limit by reason of the Requesting Person's ownership of shares of Capital Stock in excess of the Ownership Limit by reason of the Requesting Person submits to the Board of Directors information satisfactory to the Board of Directors, in its reasonable discretion, demonstrating that neither clause (2) nor clause (3) of subparagraph (a)(ii) of Section 8.2.1 will be violated by reason of the Requesting Person's ownership of shares of Capital Stock in exception granted under this subparagraph (b); and (iv) such Requesting Person

-26-

provides to the Board of Directors such representations and undertakings, if any, as the Board of Directors may, in its sole and absolute discretion, require to ensure that the conditions in clauses (i), (ii) and (iii) hereof are satisfied and will continue to be satisfied throughout the period during which such Requesting Person owns shares of Capital Stock in excess of the Ownership Limit pursuant to any exception thereto granted under this subparagraph (b), and such Requesting Person agrees that any violation of such representations and undertakings or any attempted violation thereof will result in the application of the remedies set forth in Section 8.2 with respect to shares of Capital Stock held in excess of the Ownership Limit with respect to such Requesting Person (determined without regard to the exception granted such Requesting Person under this subparagraph (b)).

(c) Prior to granting any exception or exemption pursuant to subparagraph (a) or (b), the Board of Directors may require a ruling from the IRS or an opinion of counsel, in either case in form and substance satisfactory to the Board of Directors, in its sole and absolute discretion as it may deem necessary or advisable in order to determine or ensure the Corporation's status as a REIT; <u>provided</u>, <u>however</u>, that the Board of Directors shall not be obligated to require obtaining a favorable ruling or opinion in order to grant an exception hereunder.

(d) Subject to Section 8.2.1(a)(ii), an underwriter that participates in a public offering or a private placement of shares of Capital Stock (or securities convertible into or exchangeable for shares of Capital Stock) may Beneficially Own or Constructively Own shares of Capital Stock (or securities convertible into or exchangeable for shares of Capital Stock) in excess of the Ownership Limit, but only to the extent necessary to facilitate such public offering or private placement; and provided, that the ownership of shares of Capital Stock by such underwriter would not result in the Corporation being "closely held" within the meaning of Section 856(h) of the Code, or otherwise result in the Corporation's failing to qualify as a REIT. In this regard, at no time may either (x) an underwriter, or (y) any Person who would Constructively Own shares of Capital Stock owned by an underwriter Constructively Own, concurrently, 10% or more of the outstanding securities of any class or series of (i) the Corporation and any tenant or lessee of the Corporation (which, as of the Effective Date, includes Crestline Capital Corporation and its subsidiaries), or (ii) the Corporation and any Person that would be considered to Constructively Own or Beneficially Own 10% or more of any tenant or lessee of the Corporation (which, as of the Effective Date, includes Crestline Capital Corporation and its subsidiaries).

(e) The Board of Directors may only reduce the Excepted Holder Limit for an Excepted Holder: (1) with the written consent of such Excepted Holder at any time or (2) pursuant to the terms and conditions of the agreements and undertakings entered into with such Excepted Holder in connection with the establishment of the Excepted Holder Limit for that Excepted Holder. No Excepted Holder Limit shall be reduced to a percentage that is less than the Ownership Limit.

-27-

Section 8.2.8 Increase or Decrease in Ownership Limit. The Board of Directors may from time to time increase or decrease the Ownership Limit, subject to the limitations provided in this Section 8.2.8.

(a) Any decrease may be made only prospectively as to subsequent holders (other than a decrease as a result of a retroactive change in existing law, in which case such change shall be effective immediately).

(b) The Ownership Limit may not be increased if, after giving effect to such increase, five Persons who are considered individuals pursuant to Section 542 of the Code, as modified by Section 856(h)(3) of the Code (taking into account all of the Excepted Holders), could Beneficially Own, in the aggregate, more than 49.5% of the value of the outstanding shares of Capital Stock.

(c) Prior to the modification of the Ownership Limit pursuant to this Section 8.2.8, the Board of Directors may require such opinions of counsel, affidavits, undertakings or agreements as it may deem necessary or advisable in order to determine or ensure the Corporation's status as a REIT if the modification in the Ownership Limit were to be made.

Section 8.2.9 Legend. Each certificate for shares of Capital Stock (or securities exercisable for or convertible into shares of Capital Stock) shall bear substantially the following legend:

The shares of Capital Stock represented by this certificate are subject to restrictions on Beneficial Ownership and Constructive Ownership and Transfer primarily for the purpose of the Corporation's maintenance of its status as a real estate investment trust (a "REIT") under the Internal Revenue Code of 1986, as amended (the "Code"). Except as expressly provided in the Corporation's charter, (i) no Person may Beneficially Own or Constructively Own shares of Common Stock of the Corporation in excess of 9.8 percent (in value or number of shares, whichever is more restrictive) of the outstanding Common Stock of the Corporation unless such Person is an Excepted Holder (in which case the Excepted Holder Limit shall be applicable) or an Excluded Holder (in which case the Excluded Holder Limit shall be applicable); (ii) with respect to any class or series of shares of Capital Stock other than Common Stock, no Person may Beneficially Own or Constructively Own more than 9.8 percent (in value or number of shares, whichever is more restrictive) of the outstanding shares of such class or series of such stock of the Corporation (collectively, (i) and (ii) are referred to herein as the "Ownership Limit"), unless such Person is an Excepted

-28-

Holder (in which case the Excepted Holder Limit shall be applicable) or an Excluded Holder (in which case the Excluded Holder Limit shall be applicable); (iii) no Person may Beneficially Own or Constructively Own shares of Capital Stock that would result in the Corporation being "closely held" under Section 856(h) of the Code, would cause either the Corporation to be considered to Constructively Own an interest in a tenant that is described in Section 856(d)(2)(B) of the Code for purposes of applying Section 856(c) of the Code or Host Marriott, L.P. (or any successor thereto) to be considered to Constructively Own an interest in a tenant that is described in Section 856(d)(2)(B) of the Code for purposes of applying Section 7704(d) of the Code, or otherwise would cause the Corporation to fail to qualify as a REIT under the Code; and (iv) no Person may Transfer shares of Capital Stock if such Transfer would result in shares of Capital Stock of the Corporation being owned by fewer than 100 Persons. Notwithstanding the foregoing, commencing at 12:01 a.m. (Eastern Standard Time) on the day immediately following the effective date of the merger (the "Merger") of Host Marriott Corporation, a Delaware corporation, with and into the Corporation, no Excluded Holder shall Beneficially Own or Constructively Own shares of Capital Stock in excess of the Excluded Holder Limit for such Excluded Holder. An "Excepted Holder" means a stockholder of the Corporation for whom an Excepted Holder Limit is created by the Board of Directors. An "Excluded Holder" means any Person who acquires Constructive Ownership or Beneficial Ownership of shares of Common Stock solely by reason of the Transfer of Common Stock in the Merger and who, immediately following the Merger, either Beneficially Owns or Constructively Owns shares of Common Stock in excess of the Ownership Limit solely by reason of the Transfer of Common Stock in the Merger. The "Excluded Holder Limit" means, with respect to any Excluded Holder, the lesser of (i) shares of Capital Stock representing 9.9% (in value) of the outstanding shares of Capital Stock of the Corporation or (ii) the shares of Capital Stock that such Excluded Holder was considered to Constructively Own immediately following the Merger solely by reason of the Merger (taking into account only such shares of Capital Stock and no other shares as to which such Person may thereafter become, for any reason, the Constructive Owner or the Beneficial Owner), provided, however, that if at any

-29-

time the Excluded Holder Limit for any Excluded Holder would be less than the Ownership Limit, such Excluded Holder shall cease to be an Excluded Holder and the Ownership Limit shall thereafter apply to such Person. Any Person who Beneficially Owns or Constructively Owns or attempts to Beneficially Own or Constructively Own shares of Capital Stock which cause or will cause a Person to Beneficially Own or Constructively Own shares of Capital Stock which cause or will cause a Person to Beneficially Own or Constructively Own shares of Capital Stock represented hereby will be automatically transferred to a Charitable Trustee of a Charitable Trust for the benefit (except as otherwise provided in the charter of the Corporation) of one or more Charitable Beneficiaries. In addition, upon the occurrence of certain events, attempted Transfers in violation of the restrictions described above may be void <u>ab initio</u>. A Person who attempts to Beneficially Own or Constructively Own shares of Capital Stock in violation of the Transfer restrictions described above shall have no claim, cause of action or any recourse whatsoever against a transferor of such shares of Capital Stock. All capitalized terms in this legend have the meanings defined in the Corporation's charter, as the same may be amended from time to time, a copy of which, including the restrictions on Transfer, will be furnished to each holder of shares of Capital Stock of the Corporation on request and without charge.

Instead of the foregoing legend, the certificate may state that the Corporation will furnish a full statement about certain restrictions on transferability to a stockholder on request and without charge.

Section 8.3 Transfer of Shares of Capital Stock in the Corporation.

Section 8.3.1 <u>Ownership in Trust</u>. Upon any purported Transfer or other event described in Section 8.2.1(b) that would result in a transfer of shares of Capital Stock to a Charitable Trust, such shares of Capital Stock shall be deemed to have been transferred to the Charitable Trustee as trustee of a Charitable Trust for the exclusive benefit of one or more Charitable Beneficiaries (except to the extent otherwise provided in Section 8.3.5). Such transfer to the Charitable Trustee shall be deemed to be effective (i) as of 12:01 a.m. (Eastern Standard Time) on the Restriction Date, as to any Person who Beneficially Owns or Constructively Owns shares of Capital Stock in violation of Section 8.2.1(a)(i) or 8.2.1(a)(ii) or 8.2.1(a)(iii) as of such time and date as a result of the Merger and the Transfer of shares of Capital Stock to holders of shares of Host Marriott Corporation or (ii) as of the close of business on the Business Day prior to

-30-

any other purported Transfer or other event that otherwise results in the transfer to the Charitable Trust pursuant to Section 8.2.1(b) (or as of the close of business on the Effective Date if such other purported Transfer or other event occurs on that date). The Charitable Trustee shall be appointed by the Corporation and shall be a Person unaffiliated with the Corporation and any Prohibited Owner. Each Charitable Beneficiary shall be designated by the Corporation as provided in Section 8.3.7.

Section 8.3.2 <u>Status of Shares of Capital Stock Held by the Charitable Trustee</u>. Shares of Capital Stock held by the Charitable Trustee shall be issued and outstanding shares of Capital Stock of the Corporation. The Prohibited Owner shall have no rights in the shares of Capital Stock held by the Charitable Trustee. The Prohibited Owner shall not benefit economically from ownership of any shares of Capital Stock held in trust by the Charitable Trustee (except to the extent otherwise provided in Section 8.3.5), shall have no rights to dividends or other distributions, and shall not possess any rights to vote or other rights attributable to the shares of Capital Stock held in the Charitable Trust. The Prohibited Owner shall have no claim, cause of action or other recourse whatsoever against the purported transferor of such shares of Capital Stock.

Section 8.3.3 <u>Dividend and Voting Rights</u>. The Charitable Trustee shall have all voting rights and rights to dividends or other distributions with respect to shares of Capital Stock held in the Charitable Trust, which rights shall be exercised for the exclusive benefit of the Charitable Beneficiary (except to the extent otherwise provided in Section 8.3.5). Any dividend or other distribution paid prior to the discovery by the Corporation that shares of Capital Stock have been transferred to the Charitable Trustee shall be paid with respect to such shares of Capital Stock to the Charitable Trustee upon demand and any dividend or other distribution authorized but unpaid shall be paid when due to the Charitable Trustee. Any dividends or distributions so paid over to the Charitable Trustee shall be held in trust for the Charitable Beneficiary. The Prohibited Owner shall have no voting rights with respect to shares of Capital Stock held in the Charitable Trustee as of the date that shares of Capital Stock have been transferred to the Charitable Trustee, the Charitable Trustee shall have the authority (at the Charitable Trustee's sole discretion) (i) to rescind as void any vote cast by a Prohibited Owner prior to the discovery by the Corporation that shares of Capital Stock have been transferred to the Charitable Trustee acting for the benefit of the Charitable Beneficiary; provided, however, that if the Corporation has already taken irreversible action, then the Charitable Trustee shall not have the power to rescind and recast such vote. Notwithstanding the provisions of this Article VIII, until the Corporation has received notification that shares of Capital Stock have been transferred into a Charitable Trust, the Corporation shall be entitled to rely on its share transfer and other shareholder records for purposes of preparing lists of stockholders entitled to vote at meetings, determining the validity and authority of proxies, and otherwise conducting votes of stockholders.

Section 8.3.4 <u>Rights Upon Liquidation</u>. Upon any voluntary or involuntary liquidation, dissolution or winding up of or any distribution of the assets

-31-

of

the Corporation, the Charitable Trustee shall be entitled to receive, ratably with each other holder of shares of Capital Stock of the class or series of shares of Capital Stock that is held in the Charitable Trust, that portion of the assets of the Corporation available for distribution to the holders of such class or series (determined based upon the ratio that the number of shares of such class or series of shares of Capital Stock held by the Charitable Trustee bears to the total number of shares of Capital Stock of such class or series of shares of Capital Stock then outstanding). The Charitable Trustee shall distribute any such assets received in respect of the shares of Capital Stock held in the Charitable Trust in any liquidation, dissolution or winding up or distribution of the assets of the Corporation in accordance with Section 8.3.5.

Section 8.3.5 Sale of Shares by Charitable Trustee.

(a) Within 20 days of receiving notice from the Corporation that shares of Capital Stock have been transferred to the Charitable Trust, the Charitable Trustee of the Charitable Trust shall sell the shares of Capital Stock held in the Charitable Trust (together with the right to receive dividends or other distributions with respect to such shares of Capital Stock as to any shares of Capital Stock transferred to the Charitable Trustee as a result of the operation of Section 8.2.1(b)) to a person, designated by the Charitable Trustee, whose ownership of the shares of Capital Stock will not violate the ownership limitations set forth in Section 8.2.1(a). Upon such sale, the interest of the Charitable Beneficiary in the shares of Capital Stock sold shall terminate and the Charitable Trustee shall distribute the net proceeds of the sale to the Prohibited Owner and to the Charitable Beneficiary as provided in this Section 8.3.5.

(b) A person who becomes a Prohibited Owner by virtue of the first sentence of Section 8.2.1(b) shall receive the lesser of (i) all of the net sales proceeds per share received by the Charitable Trustee from the sale or other disposition of such excess shares of Capital Stock held in the Charitable Trust, or (ii) an amount equal to the Closing Price of such excess shares of Capital Stock on the Effective Date, with the balance, if any, to be paid to the Charitable Beneficiary.

(c) Any other Prohibited Owner shall receive the lesser of (1) the net price paid by the Prohibited Owner for the shares of Capital Stock or, if the Prohibited Owner did not give value for the shares of Capital Stock in connection with the event causing the shares of Capital Stock to be held in the Charitable Trust (*e.g.*, in the case of a gift, devise or other such transaction), the Market Price of the shares of Capital Stock on the day of the event causing the shares of Capital Stock held in the Charitable Trust, and (2) the net sales proceeds per share received by the Charitable Trustee from the sale or other disposition of the shares of Capital Stock held in the Charitable Trust. Any net sales proceeds in excess of the amount payable to the Prohibited Owner shall be immediately paid to the Charitable Beneficiary. If, prior to the discovery by the Corporation that shares of Capital Stock have been transferred to the Charitable Trustee, such shares of Capital Stock are sold by a Prohibited Owner, then (i) such shares of Capital Stock shall be deemed to have been sold on behalf of the Charitable Trust and (ii) to the extent that the Prohibited Owner received an amount for such shares of Capital

-32-

Stock that exceeds the amount that such Prohibited Owner was entitled to receive pursuant to this Section 8.3.5, such excess shall be paid to the Charitable Trustee upon demand.

Section 8.3.6 <u>Purchase Right in Shares of Capital Stock Transferred to the Charitable Trustee</u>. Shares of Capital Stock transferred to the Charitable Trustee shall be deemed to have been offered for sale to the Corporation, or its designee, at a price per share equal to the lesser of (i) the price per share in the transaction that resulted in such transfer to the Charitable Trust (or, in the case of a devise, gift or other such transaction, the Market Price of the shares of Capital Stock to be held in the Charitable Trust) and (ii) the Market Price on the date the Corporation, or its designee, accepts such offer. The Corporation shall have the right to accept such offer until the Charitable Trustee has sold the shares of Capital Stock held in the Charitable Trust pursuant to Section 8.3.5. Upon such a sale to the Corporation, the interest of the Charitable Beneficiary in the shares of Capital Stock sold shall terminate and the Charitable Trustee shall distribute the net proceeds of the sale to the Prohibited Owner.

Section 8.3.7. <u>Designation of Charitable Beneficiaries</u>. By written notice to the Charitable Trustee, the Corporation shall designate from time to time one or more nonprofit organizations to be the Charitable Beneficiary of the interest in the Charitable Trust such that (i) shares of Capital Stock held in the Charitable Trust would not violate the restrictions set forth in Section 8.2.1(a) in the hands of such Charitable Beneficiary and (ii) each such organization must be described in Sections 501(c)(3), 170(b)(1)(A) or 170(c)(2) of the Code and contributions to each such organization must be eligible for deduction under each of Sections 170(b)(1)(A), 2055 and 2522 of the Code. In the absence of any such determination by the Corporation, the Charitable Beneficiary shall be the United Way of the National Capital Area.

Section 8.4 Restrictions on Ownership and Transfer of Shares of Capital Stock by Benefit Plans.

Section 8.4.1 <u>Ownership Limitations</u>. Notwithstanding any other provisions herein, if and to the extent that any class or series of shares of Capital Stock do not constitute Publicly Offered Securities, then Benefit Plan Investors may not, on any date, hold, individually or in the aggregate, 25 percent or more of the value of such class or series of shares of Capital Stock. For purposes of determining whether Benefit Plan Investors hold, individually or in the aggregate, 25 percent or more of the value of such class or series of shares of Capital Stock, the value of shares of Capital Stock of such class held by any director or officer of the Corporation, or any other Person who has discretionary authority or control with respect to the assets of the Corporation, or any Person who provides investment advice for a fee to the Corporation in connection with its assets, or an "affiliate" of such person, as defined in 29 C.F.R. Section 2510.3-101(f)(3), or any successor regulation thereto, shall be disregarded.

-33-

Section 8.4.2 <u>Remedies for Violations by Benefit Plan Investors</u>. If the Board of Directors or any duly authorized committee thereof shall at any time determine in good faith that (i) a Transfer or other event has taken place that results in a violation of Section 8.4.1 or will otherwise result in the underlying assets and property of the Corporation becoming assets of any ERISA Investor or (ii) that a Person intends to acquire or has attempted to acquire or hold shares of Capital Stock in a manner that will result in a violation of Section 8.4.1 or will otherwise result in the underlying assets assets of any ERISA Investor, the Board of Directors or a committee thereof shall take such action as it deems advisable to mitigate, prevent or cure the consequences that might result to the Corporation from such Transfer or other event, including without limitation, refusing to give effect to or preventing such Transfer or event through redemption of such shares of Capital Stock or refusal to give effect to the Transfer or event on the books of the Corporation or instituting proceedings to enjoin such Transfer or other event.

Section 8.4.3 <u>Information on Benefit Plan Status</u>. Any Person who acquires or attempts or intends to acquire or hold shares of Capital Stock shall provide to the Corporation such information as the Corporation may request in order to determine whether such acquisition or holding has resulted or will result in a violation of Section 8.4.1 or otherwise has resulted or will result in the underlying assets and property of the Corporation becoming assets of any ERISA Investor, including the name and address of any Person for whom a nominee holds shares of Capital Stock and whether the underlying assets of such Person include assets of any Benefit Plan Investor.

Section 8.5 <u>NYSE Transactions</u>. Nothing in this Article VIII shall preclude the settlement of any transaction entered into through the facilities of the NYSE or any other national securities exchange or automated inter-dealer quotation system. The fact that the settlement of any transaction takes place shall not negate the effect of any other provision of this Article VIII and any transferee in such a transaction shall be subject to all of the provisions and limitations set forth in this Article VIII.

Section 8.6 <u>Enforcement</u>. The Corporation is authorized specifically to seek equitable relief, including injunctive relief, to enforce the provisions of this Article VIII.

Section 8.7 <u>Non-Waiver</u>. No delay or failure on the part of the Corporation or the Board of Directors in exercising any right hereunder shall operate as a waiver of any right of the Corporation or the Board of Directors, as the case may be, except to the extent specifically waived in writing.

Section 8.8 <u>Enforceability</u>. If any of the restrictions on transfer of shares of Capital Stock contained in this Article VIII are determined to be void, invalid or unenforceable by any court of competent jurisdiction, then the Prohibited Owner may be deemed, at the option of the Corporation, to have acted as an agent of the Corporation in acquiring such shares and to hold such shares on behalf of the Corporation.

-34-

Section 8.9 <u>Amendments</u>. Notwithstanding any other provisions of the charter or Bylaws of the Corporation, the affirmative vote of stockholders holding at least two-thirds of all of the votes entitled to be cast thereon shall be required to amend, alter, change, repeal, or adopt any provisions inconsistent with, the provisions of this ARTICLE VIII.

ARTICLE IX

Merger, Consolidation, Share Exchange or Transfer of Assets

Subject to the terms of any class or series of Capital Stock at the time outstanding, the Corporation may merge with or into another entity, may consolidate with one or more other entities, may participate in a share exchange or may transfer its assets within the meaning of the MGCL, but any such merger, consolidation, share exchange or transfer of its assets must be approved (i) by the Board of Directors in the manner provided in the MGCL and (ii) by the stockholders by the affirmative vote of two-thirds of all votes entitled to be cast thereon to the extent a stockholder vote is required under the MGCL to effect any such transaction. Notwithstanding the foregoing, any merger of the Corporation with or into a trust organized for the purpose of changing the Corporation's form of organization from a corporation to a trust shall require the approval of stockholders of the Corporation by the affirmative vote only of a majority of all the votes entitled to be cast on the matter, <u>provided</u> that (i) the shareholders of the trust immediately following the merger are the same as the stockholders of the Corporation immediately prior to the merger and (ii) the trust's declaration of trust contains amendment provisions substantially equivalent to those contained in Section 7(d), Section 8.9, the last sentence of this Article IX and Section 10(a)(7) hereof. Notwithstanding any other provisions of the charter or Bylaws of the Corporation, the affirmative vote of stockholders holding at least two-thirds of all of the votes entitled to be cast thereon shall be required to amend, alter, change, repeal, or adopt any provisions inconsistent with, the provisions of this ARTICLE IX.

ARTICLE X

Miscellaneous Provisions

Section 10(a) <u>Additional Provisions</u>. The following provisions are hereby adopted for the purpose of defining, limiting, and regulating the powers of the Corporation and of the directors and stockholders of the Corporation:

(1) <u>Authority to Issue Stock</u>. The Board of Directors is hereby empowered to authorize the issuance from time to time of shares of stock of the Corporation of any class or series, whether now or hereafter authorized, or securities convertible into shares of its stock of any class or classes, whether now or hereafter authorized, for such consideration as may be deemed advisable by the Board of Directors and without any action by the stockholders.

(2) <u>No Preemptive Rights</u>. No stockholder of the Corporation shall have preemptive rights to purchase, subscribe for, or otherwise acquire any stock or other

-35-

securities of the Corporation, and any and all preemptive rights are hereby denied; other than such, if any, as the Board of Directors, in its sole discretion, may determine and at such price or prices and upon such other terms as the Board of Directors, in its sole discretion, may fix; and any stock or other securities which the Board of Directors may determine to offer for subscription may, as the Board of Directors in its sole discretion shall determine, be offered to the holders of any class, series or type of stock or other securities at the time outstanding to the exclusion of the holders of any or all other classes, series or types of stock or other securities at the time outstanding.

(3) <u>Indemnification</u>. The Corporation shall indemnify (A) its directors and officers, whether serving the Corporation or at its request any other entity, to the full extent required or permitted by the general laws of the State of Maryland now or hereafter in force, including the advance of expenses under the procedures and to the full extent permitted by law and (B) other employees and agents to such extent as shall be authorized by the Board of Directors or the Bylaws and be permitted by law. The foregoing rights of indemnification shall not be exclusive of any other rights to which those seeking indemnification may be entitled. The Board of Directors may take such action as is necessary to carry out these indemnification provisions and is expressly empowered to adopt, approve and amend from time to time such by-laws, resolutions, or contracts implementing such provisions or such further indemnification arrangements as may be permitted by law. No amendment of the charter of the Corporation or repeal of any of its provisions shall limit or eliminate the right to indemnification provided hereunder with respect to any act or omission occurring prior to such amendment or repeal.

(4) <u>Liability of Directors and Officers</u>. To the fullest extent permitted by Maryland statutory or decisional law, as amended or interpreted, no director or officer of this Corporation shall be personally liable to the Corporation or its stockholders for money damages. No amendment of the charter of the Corporation or repeal of any of its provisions shall limit or eliminate the benefits provided to directors and officers under this provision with respect to any act or omission which occurred prior to such amendment or repeal.

(5) <u>Call of Special Meetings of Stockholders</u>. A special meeting of the stockholders of the Corporation may be called by the President, the Board of Directors or any other person specified in the Bylaws. The Secretary of the Corporation shall also call a special meeting of the stockholders on the written request of stockholders entitled to cast a majority of all the votes entitled to be cast at the meeting.

(6) Bylaws. The power to adopt, alter and repeal the Bylaws of the Corporation is vested exclusively in the Board of Directors.

(7) <u>Amendments</u>. The Corporation reserves the right from time to time to make any amendments of its charter which may now or hereafter be authorized by law, including without limitation any amendments changing the terms or contract rights, as expressly set forth in the charter, of any of its outstanding stock by classification,

-36-

reclassification or otherwise. Except as otherwise provided in the charter of the Corporation, any amendment to the charter shall be valid only if approved by the affirmative vote of stockholders of the Corporation holding not less than a majority of all the votes entitled to be cast on the matter. Notwithstanding any other provisions of the charter or Bylaws of the Corporation, the affirmative vote of stockholders holding at least two-thirds of all of the votes entitled to be cast thereon shall be required to amend, alter, change, repeal, or adopt any provisions inconsistent with, the provisions of Section 10(a) of this ARTICLE X.

Section 10(b) <u>No Limitation of Powers</u>. The enumeration and definition of particular powers of the Board of Directors included herein shall in no way be limited or restricted by reference to or inference from the terms of any other clause of this or any other Article or the charter of the Corporation, or construed as or deemed by inference or otherwise in any manner to exclude or limit any powers conferred upon the Board of Directors under the general laws of the State of Maryland now or hereinafter in force.

THIRD: The foregoing restatement of the charter has been approved by a majority of the entire Board of Directors.

FOURTH: The charter is not amended by these Articles of Restatement.

FIFTH: The current address of the principal office of the Corporation is set forth in Article III of the foregoing restatement of the charter.

SIXTH: The name and address of the Corporation's current resident agent is set forth in Article IV of the foregoing restatement of the charter.

SEVENTH: The number of directors of the Corporation is eight (8). The names of the directors of the Corporation currently in office are:

Robert M. Baylis Willard W. Brittain Terence C. Golden Ann McLaughlin Korologos Richard E. Marriott John B. Morse, Jr. Gordon H. Smith W. Edward Walter

<u>EIGHTH</u>: The undersigned President acknowledges these Articles of Restatement to be the corporate act of the Corporation and as to all matters or facts required to be verified under oath, the undersigned President acknowledges that to the best of his knowledge, information and belief, these matters and facts are true in all material respects and that this statement is made under the penalties for perjury.

-37-

HOST HOTELS & RESORTS, INC.

Non-Employee Directors' Deferred Stock Compensation Plan

As Amended and Restated Effective as of December 15, 2009

ARTIC	CLE I	PURPOSE AND EFFECTIVE DATE
	1.1	Purpose
	1.2	Effective Date
ARTIC	CLE I	I DEFINITIONS
	2.1	Committee
	2.2	Deferral Date
	2.3	Deferral Election
	2.4	Director Stock Awards
	2.5	Distribution Election
	2.6	Dividend Equivalents
	2.7	Fees
		Participant
	2.9	Plan
		Secretary
		Separation from Service
		Shares
		Special One-Time Director Stock Award
		Specified Employee
		Stock Plan
		Stock Units
	2.17	Stock Unit Account
ARTIC	CLE I	II SHARES AVAILABLE UNDER THE PLAN
ARTIC	CLE I	V ADMINISTRATION
	4.1	Plan Administration
	4.2	Administrative Duty
	4.3	Committee Authority
ARTIC	CLE V	/ ELIGIBILITY
	5.1	Eligibility
	5.2	Employment
	5.3	Stock Ownership Limits
ARTIC	CLE V	I DEFERRAL ELECTIONS IN LIEU OF CASH PAYMENT OR DIRECTOR STOCK AWARDS
	6.1	General Rule

6.2 6.3 6.4 6.5	Timing of Elections Form of Election Establishment of Stock Unit Account Credit of Dividend Equivalents	6 7 7 8
ARTICLE	VII DIRECTOR STOCK AWARDS	8
7.1 7.2 7.3	Qualification and Amount Vesting Discretionary Awards.	8 8 8
ARTICLE	VIII SETTLEMENT OF STOCK UNITS	9
8.1 8.2 8.3 8.4	Payment Options Payment Timing Continuation of Dividend Equivalents In Kind Dividends	9 9 9 9
ARTICLE	IX SPECIAL ONE-TIME DIRECTOR STOCK AWARDS	9
9.1 9.2 9.3	Special One-Time Director Stock Awards Vesting Conversion and Payment of Special One-Time Director Stock Awards	9 9 10
ARTICLE	X UNFUNDED STATUS	10
ARTICLE	XI DESIGNATION OF BENEFICIARY	10
ARTICLE	XII ADJUSTMENT PROVISIONS	10
ARTICLE	XIII PLAN CONSTRUCTION	10
ARTICLE	XIV GENERAL PROVISIONS	11
14.2 14.3 14.4 14.5	No Right to Continue as a Director No Stockholder Rights Conferred Change to the Plan Consideration Compliance with Laws and Obligations Limitations on Transferability	11 11 11 11 11 12
14.7	Governing Law	12
14.8	Plan Termination	12

ii

ARTICLE I PURPOSE AND EFFECTIVE DATE

1.1 <u>**Purpose**</u>. The Host Hotels & Resorts, Inc. Non-Employee Directors' Deferred Stock Compensation Plan (the "Plan") is intended to advance the interests of Host Hotels & Resorts, Inc. and its stockholders by providing a means to attract and retain highly-qualified persons to serve as non-employee Directors and to promote ownership by non-employee Directors of a greater proprietary interest in Host Hotels & Resorts, Inc., thereby aligning such Directors' interests more closely with the interests of stockholders of Host Hotels & Resorts, Inc.

1.2 Effective Date. This amendment and restatement of the Plan shall become effective as of December 15, 2009.

ARTICLE II DEFINITIONS

All capitalized terms used herein shall have the same meaning as used in the Host Hotels & Resorts 2009 Comprehensive Stock and Cash Incentive Plan, as amended from time to time (the "Stock Plan"), unless otherwise specifically provided herein.

2.1 Committee.

"Committee" shall mean the Nominating and Corporate Governance Committee of the Board, or another committee or subcommittee of the Board, as appointed by the Board.

2.2 Deferral Date.

"Deferral Date" has the meaning set forth in Section 6.4.

2.3 Deferral Election.

"Deferral Election" means the written election filed with the Committee in accordance with Section 6.2(a).

2.4 Director Stock Awards.

"Director Stock Awards" means the Awards described in Article VII of this Plan.

2.5 Distribution Election.

"Distribution Election" means the written election filed with the Committee in accordance with Section 6.2(b).

2.6 Dividend Equivalents.

"Dividend Equivalents" means the dividend equivalents credited to a Participant's Stock Unit Account in accordance with Section 6.5.

2.7 Fees

"Fees" means all or part of any retainer and/or fees payable to a non-employee Director in his or her capacity as a Director.

2.8 Participant.

"Participant" means a Director who is not employed by the Company or its affiliates, unless otherwise determined by the Board.

2.9 <u>Plan</u>.

"Plan" has the meaning set forth in Section 1.1.

2.10 Secretary.

"Secretary" means the Corporate Secretary or any Assistant Corporate Secretary of the Company.

2.11 Separation from Service.

"Separation from Service" means a "separation from service" within the meaning of Treas. Reg. §1.409A-1(h).

2.12 Shares.

"Shares" means shares of the common stock of Company, par value \$0.01 per share.

2.13 Special One-Time Director Stock Award.

"Special One-Time Director Stock Awards" means the Awards described in Article IX of this Plan.

2.14 Specified Employee.

"Specified Employee" means any Participant who is, or was at any time during the twelve-month period ending on the Company's "specified employee identification date," a "specified employee" of the Company (each within the meaning of Section 409A).

2.15 Stock Plan.

"Stock Plan" has the meaning set forth in this Article II.

2.16 Stock Units.

"Stock Units" means the credits to a Participant's Stock Unit Account under Article VI, Article VII and Article VIII of this Plan, each of which represents the right to receive one Share upon settlement of the Stock Unit Account and, following December 31, 2009, shall be deemed an Award issued pursuant to the Stock Plan.

2.17 Stock Unit Account.

"Stock Unit Account" means the bookkeeping account established by the Company pursuant to Section 6.4.

ARTICLE III SHARES AVAILABLE UNDER THE PLAN

All Shares distributed in settlement of Stock Unit Accounts shall be issued from the Stock Plan, except with respect to Shares issued pursuant to Stock Units credited to such Stock Unit Accounts on or prior to December 31, 2009 and any Dividend Equivalents paid thereon, which Shares shall be distributed from the 500,000 Shares originally reserved under this Plan. The maximum number of Shares that may be distributed in settlement of Stock Units and Dividend Equivalents credited to Stock Unit Accounts under this Plan on or prior to December 31, 2009 shall not exceed 500,000. The maximum number of Shares that may be distributed in settlement of Stock Units and Dividend Equivalents credited to Stock Unit and Dividend Equivalents credited to Stock Unit Accounts after December 31, 2009 shall not exceed the number of Shares available for issuance under the Stock Plan from time to time. Notwithstanding anything contained in this Plan to the contrary, the Special One-Time Director Stock Awards granted to Willard W. Brittain and Gordon H. Smith, as described in Article IX, shall be deemed Awards issued pursuant to the Stock Plan.

ARTICLE IV ADMINISTRATION

4.1 <u>Plan Administration</u>. This Plan shall be administered by the Committee. Notwithstanding the foregoing, no Director who is a Participant under this Plan shall participate in any determination relating solely or primarily to his or her own Shares, Stock Units or Stock Unit Account.

4.2 <u>Administrative Duty</u>. It shall be the duty of the Committee to administer this Plan in accordance with its provisions and to make such recommendations of amendments or otherwise as it deems necessary or appropriate.

4.3 <u>Committee Authority</u>. The Committee shall have the authority to make all determinations it deems necessary or advisable for administering this Plan, subject to the limitations in Section 4.1 and other explicit provisions of this Plan and the Stock Plan.

ARTICLE V ELIGIBILITY

5.1 <u>Eligibility</u>. Each Director who is not an employee of the Company or its affiliates shall be eligible to defer Fees and Director Stock Awards under Article VI of this Plan and to receive Director Stock Awards under Article VII of this Plan.

5.2 <u>Employment</u>. If such Director subsequently becomes an employee of the Company (or any of its affiliates), but does not incur a Separation from Service, such Director shall (a) continue as a Participant with respect to Fees and Director Stock Awards previously deferred and Director Stock Awards previously granted, and with respect to Fees and Director Stock Awards payable in the calendar year in which such Director becomes an employee of the

Company (or any of its affiliates), and (b) cease eligibility with respect to any further Fees and Director Stock Awards.

5.3 <u>Stock Ownership Limits</u>. Notwithstanding any other provision to the contrary, a Director shall not be eligible to participate in the Plan and shall cease to be a Participant, to the extent such Director was a Participant immediately before the application of this Section 5.3 to such Director, if the participation of such Director would violate the ownership limits set forth in Article VIII of Host Hotels & Resorts, Inc.'s Articles of Restatement of Articles of Incorporation.

ARTICLE VI

DEFERRAL ELECTIONS IN LIEU OF CASH PAYMENT OR DIRECTOR STOCK AWARDS

6.1 <u>General Rule</u>. Each Director may, in lieu of receipt of Fees or Director Stock Awards, defer his Fees and/or Director Stock Awards in accordance with this Article VI, provided that such Director is eligible under Article V of this Plan to defer such Fees and Director Stock Awards at the date any such Fees and Director Stock Awards are otherwise payable, as applicable.

6.2 Timing of Elections.

(a) <u>Deferral Elections</u>. Each eligible Director who wishes to defer Fees and/or Director Stock Awards under this Plan must make a written Deferral Election (except as provided in the last paragraph of this Section 6.2(a)) prior to the start of the calendar year for which the Fees or Director Stock Awards, as applicable, would otherwise be earned, which Deferral Election shall be irrevocable as of the December 31 immediately preceding the calendar year in which the Fees or Director Stock Awards, as applicable, are earned. Notwithstanding the foregoing, with respect to any Deferral Election made by a newly elected or appointed Director or Director who was not previously eligible to participate in the Plan and who does not participate in and has not for 24 months participated in any other nonqualified deferred compensation account balance plan that must be aggregated with the Plan pursuant to Code Section 409A (such director, a "Newly Eligible Participant"), the Deferral Election:

- (i) must be filed not later than 30 days after the date of initial eligibility,
- (ii) shall be effective only with respect to compensation for services to be performed subsequent to the election, and
- (iii) shall be irrevocable once made, for all Fees and Director Stock Awards earned in that calendar year.

If a Newly Eligible Participant fails to make a Deferral Election within 30 days of initial eligibility to participate, then such Newly Eligible Participant may make an initial Deferral Election (and Distribution Election, pursuant to Section 6.2(b) below) only with respect to Fees and Director Stock Awards earned in subsequent calendar years.

A Deferral Election by a Participant shall be deemed to be continuing and therefore applicable to Fees to be paid and Director Stock Awards to be made in future years unless the Participant revokes or changes such election by filing a new Deferral Election form prior to the start of the calendar year for which the Fees or Director Stock Awards would otherwise be earned or made, as applicable. Notwithstanding any provision of the Plan to the contrary, a Deferral Election shall be automatically cancelled on the Participant's Separation from Service and shall be without effect thereafter.

(b) <u>Distribution Elections</u>. Each Participant in the Plan as of December 31, 2008 has filed a Distribution Election with respect to the form of which his Stock Unit Account shall be paid in accordance with Section 8.1, with respect to all amounts deferred on his behalf under the Plan whether before or after December 31, 2008, and such Distribution Election shall have been filed no later than December 31, 2008 and shall have become irrevocable on December 31, 2008. Each Participant who becomes a Participant in the Plan after December 31, 2008 shall file a Distribution Election at the same time and in the same manner as the Participant's initial Deferral Election and, unless determined otherwise by the Committee, such Distribution Election shall apply to all amounts deferred on his behalf under the Plan. A Participant may not change or modify his Distribution Election after it has become irrevocable. If no Distribution Election is filed pursuant to this Section 6.2, then Section 6.3 shall apply. Notwithstanding anything contained in this Plan to the contrary, with respect to 2010 and subsequent calendar years, any Participant (other than a Newly Eligible Participant) who wishes to defer his or her Director Stock Awards granted pursuant to Section 7.1 under this Plan must make a written Distribution Election (except as provided in the following sentence) prior to the start of the calendar year for which such Director Stock Awards are earned. Any such Distribution Election made pursuant to the immediately preceding sentence shall be deemed to be continuing and therefore applicable to Director Stock Awards to be made in future years unless the Participant revokes or changes such election by filing a new Distribution Election form prior to the start of the calendar year for which the Director Stock Awards would otherwise be earned.

6.3 <u>Form of Election</u>. A Deferral Election and Distribution Election shall be made by completing and filing the specified election form with the Secretary of the Company within the applicable period described in Section 6.2. In the event Directors' Fees or Director Stock Awards are increased or decreased during any calendar year, a Participant's election in effect for such year will apply to the specified percentage of the applicable Directors' Fees or Director Stock Awards, as increased or decreased.

In any situation in which the Committee is unable to determine the method of payment because of incomplete, unclear, or uncertain instructions in a Participant's Distribution Election form, or if no such form is on file with respect to a Participant, then the Participant will be deemed to have elected a lump sum distribution.

6.4 <u>Establishment of Stock Unit Account</u>. The Company will establish a Stock Unit Account for each Participant. All Fees deferred pursuant to this Article VI and Director Stock Awards deferred pursuant to Article VII shall be credited to the Participant's Stock Unit Account as of the date the Fees or Director Stock Awards, as applicable, would otherwise have

been paid to the Participant (the "Deferral Date") and, with respect to Fees only, converted to Stock Units as follows: The number of Stock Units shall equal the deferred Fees divided by the Fair Market Value of a Share on the Deferral Date, with fractional units calculated to at least three (3) decimal places. The Director Stock Awards deferred pursuant to Article VII shall be converted to Stock Units in accordance with Article VII.

6.5 <u>Credit of Dividend Equivalents</u>. As of each dividend payment date with respect to Shares, each Participant shall have credited to his or her Stock Unit Account an additional number of Stock Units equal to (a) the per-share cash dividend payable with respect to a Share on such dividend payment date, (b) multiplied by the number of Stock Units held in the Stock Unit Account as of the close of business on the record date for such dividend, (c) divided by the Fair Market Value of a Share on such dividend payment date. If dividends are paid on Shares in a form other than cash, then such dividends shall be notionally converted to cash, if their value is readily determinable, and credited in a manner consistent with the foregoing formula and, if their value is not readily determinable, shall be credited "in kind" to the Participant's Stock Unit Account.

ARTICLE VII DIRECTOR STOCK AWARDS

7.1 Qualification and Amount. Participants will receive, effective immediately following the date of each annual meeting of Stockholders, an annual Director Stock Award equal to the number of Shares derived by dividing (a) \$75,000, by (b) the Fair Market Value of a Share on the date of the annual meeting, with fractional units calculated to at least three (3) decimal places. Notwithstanding any other provision, however, a Participant shall not be entitled to receive an annual Director Stock Award if such award would violate the ownership limits set forth in Section 5.3. If a Participant has elected to receive his Director Stock Award in the form of Stock Units, at such time as provided in Article VI of the Plan for Director Stock Awards, then the Participant shall not receive a direct issuance of Shares for the applicable year and instead his Stock Unit Account shall be credited with a number of Stock Units equal to the number of Shares that would have otherwise been issued pursuant to the Director Stock Award.

7.2 Vesting. A Participant's annual Director Stock Award will be fully vested and nonforfeitable when granted.

7.3 <u>Discretionary Awards</u>. In its sole discretion, the Board or Committee may grant a non-annual Director Stock Award to any Participant, which award shall be subject to any vesting requirements, as determined by the Board or Committee. The distribution of any such award (including any Shares that are issued pursuant to such award) will be made in accordance with a Participant's Distribution Election in accordance with Sections 8.1 and 8.2. If a Participant has not made such a Distribution Election, the distribution of any such award (including any Shares that are issued pursuant to such award) to such Participant shall be made in a lump sum, unless otherwise determined by the Board or Committee on the date of grant.

ARTICLE VIII SETTLEMENT OF STOCK UNITS

8.1 <u>Payment Options</u>. The Participant's Distribution Election submitted pursuant to Section 6.2(b) shall specify whether the Participant's Stock Unit Account is to be settled by delivering to the Participant (or his or her beneficiary) the number of Shares equal to the number of whole Stock Units then credited to the Participant's Stock Unit Account, in (a) a lump sum, or (b) substantially equal annual installments over a period not to exceed ten (10) years. If, upon lump sum distribution or final distribution of an installment, less than one whole Stock Unit is credited to a Participant's Stock Unit Account, cash will be paid in lieu of fractional shares on the date of such distribution based on the Fair Market Value of a Share on the date of payment.

8.2 <u>Payment Timing</u>. Shares payable pursuant to Section 8.1 shall be distributed in a lump sum or in up to ten (10) annual installments to the Participant commencing on the ninetieth (90th) day following the Participant's Separation from Service, or in the case of Director Stock Awards earned in 2010 and subsequent calendar years, commencing on the ninetieth (90th) day following the date that is the earlier of (i) the Participant's Separation from Service and (ii) the third or fifth anniversary from the date of grant, in all cases, in accordance with the Participant's Distribution Election(s). If a Participant has elected distribution of his Stock Unit Account in installments, each subsequent installment distribution shall be made on the January 15 of each subsequent calendar year.</u> Notwithstanding anything in this Plan, the Stock Plan or any Distribution Election to the contrary, with respect to any Participant who is a Specified Employee at the time of such Participant's Separation from Service, as determined in the sole discretion of the Committee, the distribution of such Shares shall, to the extent that such distribution upon a Separation from Service would be a prohibited distribution under Section 409A(a)(2)(b)(i) of the Code, be delayed until the date which is six months and one day after the date on which such Separation from Service occurs.

8.3 <u>Continuation of Dividend Equivalents</u>. If payment of Stock Units is deferred and paid in installments, the Participant's Stock Unit Account shall continue to be credited with dividend equivalents as provided in Section 6.5.

8.4 <u>In Kind Dividends</u>. If any "in kind" dividends were credited to the Participant's Stock Unit Account under Section 6.5, such dividends shall be payable to the Participant in full on the date of the first distribution of Shares under Section 8.1.

ARTICLE IX SPECIAL ONE-TIME DIRECTOR STOCK AWARDS

9.1 Special One-Time Director Stock Awards. Certain Directors received a Special One-Time Director Stock Award as follows:

Name of Director	Special One-Time Director Stock Award
Robert M. Baylis	7,000 Shares
Ann Dore McLaughlin	7,000 Shares
Willard W. Brittain	5,504.7425 Shares
Gordon H. Smith	5,504.7425 Shares

9.2 Vesting. All Special One-Time Director Stock Awards are fully vested.

9.3 <u>Conversion and Payment of Special One-Time Director Stock Awards</u>. The Special One-Time Director Stock Awards were converted into Stock Units and will convert into Shares upon an eligible Participant's Separation from Service. The Company will distribute such Shares pursuant to the Participant's Distribution Election in accordance with Sections 8.1 and 8.2, except that Willard W. Brittain and Gordon H. Smith will receive their Shares in a lump sum.

ARTICLE X UNFUNDED STATUS

The interest of each Participant in any Fees deferred under this Plan (and any Stock Units or Stock Unit Account relating thereto) or in any Director Stock Award or in any Special One-Time Director Stock Award shall be that of a general creditor of the Company. Stock Unit Accounts and Stock Units (and, if any, "in kind" dividends) credited thereto, Director Stock Awards and Special One-Time Director Stock Awards shall at all times be maintained by the Company as bookkeeping entries evidencing unfunded and unsecured general obligations of the Company.

ARTICLE XI DESIGNATION OF BENEFICIARY

Each Participant may designate, on a form provided by the Committee, one or more beneficiaries to receive the benefits credited to the Participant's Stock Unit Account in the event of such Participant's death. The Company may rely upon the beneficiary designation last filed with the Committee, provided that such form was executed by the Participant or his or her legal representative and filed with the Committee prior to the Participant's death.

ARTICLE XII ADJUSTMENT PROVISIONS

In the event any recapitalization, reorganization, merger, consolidation, spin-off, combination, repurchase, exchange of shares or other securities of the Company, stock split or reverse split, or similar corporate transaction or event affects Shares such that an adjustment is determined by the Board or Committee to be appropriate to prevent dilution or enlargement of Participants' rights under this Plan, then the Board or Committee will make an adjustment, if any, determined in its sole discretion to be appropriate or necessary, in the number or kind of Shares to be delivered upon settlement of Stock Unit Accounts, Director Stock Awards or Special One-Time Director Stock Awards under Articles VII, VIII or IX.

ARTICLE XIII PLAN CONSTRUCTION

It is the intent of the Company that this Plan comply in all respects with applicable provisions of Rule 16b-3 under the Exchange Act in the connection with the deferral of Fees and/or Director Stock Awards so that Participants will be entitled to the benefits of Rule 16b-3 or other exemptive rules under Section 16 of the Exchange Act and will not be subjected to avoidable liability thereunder. Any contrary interpretation of the Plan shall be avoided.

ARTICLE XIV GENERAL PROVISIONS

14.1 No Right to Continue as a Director. Nothing contained in this Plan will confer upon any Participant any right to continue to serve as a Director.

14.2 <u>No Stockholder Rights Conferred</u>. Except for dividend equivalents under Section 6.5, nothing contained in this Plan will confer upon any Participant any rights of a stockholder of the Company unless and until Shares are in fact converted, issued or transferred to such Participant in accordance with Articles VII, VIII or IX.

14.3 <u>Change to the Plan</u>. The Board may amend, alter, suspend, discontinue or terminate the Plan without the consent of stockholders or Participants, except that any such action will be subject to the approval of the Company's stockholders at the next annual meeting of stockholders having a record date after the date such action was taken if such stockholder approval is required by any federal or state law or regulation or the rules of any stock exchange or automated quotation system on which the Shares may then be listed or quoted or if the Board determines in its discretion to seek such stockholder approval.

To the extent applicable, this amended and restated Plan shall be interpreted in accordance with Code Section 409A and Department of Treasury regulations and other interpretive guidance issued thereunder. If the Company determines that any compensation or benefits payable under this Plan do not comply with Code Section 409A and related Department of Treasury guidance, the Company shall amend the Plan or take such other actions as the Company deems necessary or appropriate to comply with the requirements of Code Section 409A while preserving the economic agreement of the parties. Any other provision of the Plan to the contrary notwithstanding, in the event that the Internal Revenue Service prevails in its claims that amounts contributed to the Plan, and/or earnings thereon, constitute taxable income to the Participant or bis designated beneficiary for any taxable year of his, prior to the taxable year in which such contributions and/or earnings are distributed to the Participant or beneficiary, or in the event that legal counsel satisfactory to the Company, the trustee and the applicable Participant or beneficiary renders an opinion that the Internal Revenue Service would likely prevail in such a claim, the amount subject to such income tax shall be immediately distributed to the Participant or beneficiary.

Any such amendment, modification, cancellation, or termination of the Plan may adversely affect the rights of a Participant without the Participant's consent.

14.4 <u>Consideration</u>. The consideration for Shares issued or delivered in lieu of payment of Fees will be the Director's service during the period to which the Fees paid in the form of Shares related.

14.5 <u>Compliance with Laws and Obligations</u>. The Company will not be obligated to issue or deliver Shares in connection with this Plan in a transaction subject to the registration requirements of the Securities Act, or any other federal or state securities or tax law, any requirement under any listing agreement between the Company and any national securities exchange or automated quotation system or any other laws, regulations, the Company's Articles

of Amendment and Restatement of Articles of Incorporation, or contractual obligations of the Company, until the Company is satisfied that such laws, regulations and other obligations of the Company have been complied with in full. Certificates representing Shares delivered under the Plan will be subject to such stoptransfer orders and other restrictions as may be applicable under such laws, regulations and other obligations of the Company, including any requirement that a legend or legends be placed thereon.

14.6 <u>Limitations on Transferability</u>. Stock Units, Director Stock Awards, Special One-Time Director Stock Awards and any other right under the Plan that may constitute a "derivative security" as generally defined in Rule 16a-l(c) under the Exchange Act will not be transferable by a Participant except by will or the laws of descent and distribution (or to a designated beneficiary in the event of a Participant's death); provided, however, that such rights may be transferred to one or more trusts or other beneficiaries during the lifetime of the Participant in connection with the Participant's estate planning, but only if and to the extent then permitted under Rule 16b-3 and consistent with the terms of this Plan (including, but not limited to, the requirements of Section 5.3), the registration of the offer and sale of Shares on Form S-8 or a successor registration form of the Securities and Exchange Commission. Stock Units, Director Stock Awards, Special One-Time Director Stock Awards and other rights under the Plan may not be pledged, mortgaged, hypothecated or otherwise encumbered, and shall not be subject to the claims of creditors.</u>

14.7 <u>Governing Law</u>. The validity, construction and effect of the Plan and any agreement hereunder will be determined in accordance with the laws of the State of Maryland, including without limitation, the Maryland General Corporation Law, without regard to choice of law or conflict of law rules.

14.8 <u>Plan Termination</u>. Unless earlier terminated by action of the Board or Executive Committee of the Board, the Plan will remain in effect until such time as the Company has no further rights or obligations under the Plan.

CERTIFICATE OF SECRETARY

I, the undersigned <u>Secretary</u> of Host Hotels & Resorts, Inc. (the "Company"), do hereby certify that the attached copy of the Host Hotels & Resorts, Inc. Non-Employee Directors' Deferred Stock Compensation Plan as amended and restated effective as of December 15, 2009 (the "Plan") is a true and correct copy of the Plan and that there have been no amendments or modifications to the Plan that are not reflected in this copy.

IN WITNESS WHEREOF, I have hereunto set my hand and seal of the Company as of the 15th day of December, 2009.

[SEAL]

/s/ Elizabeth A. Abdoo

HOST HOTELS & RESORTS, INC. AND SUBSIDIARIES COMPUTATION OF RATIOS OF EARNINGS TO FIXED CHARGES AND PREFERRED STOCK DIVIDENDS (in millions, except ratio amounts)

	2009	2008	2007	2006	2005
Income (loss) from operations before income taxes		\$377	\$ 535	\$308	\$135
Add (deduct):					
Fixed charges	441	447	515	536	534
Capitalized interest	(5)	(10)	(10)	(5)	(5)
Amortization of capitalized interest	6	6	6	6	6
Net (earnings)/losses related to certain 50% or less owned affiliates	32	10	(11)	6	1
Distributions from equity investments	1	3	4	3	2
Dividends on preferred stock	(9)	(9)	(9)	(14)	(27)
Issuance costs of redeemed preferred stock				(6)	(4)
Adjusted earnings	\$ 179	\$824	\$1,030	\$834	\$642
Fixed charges:					
Interest on indebtedness and amortization of deferred financing costs	\$ 379	\$375	\$ 444	\$460	\$452
Capitalized interest	5	10	10	5	5
Dividends on preferred stock	9	9	9	14	27
Issuance costs of redeemed preferred stock	—	—	—	6	4
Portion of rents representative of the interest factor	48	53	52	51	46
Total fixed charges and preferred stock dividends	\$ 441	\$447	\$ 515	\$536	\$534
Ratio of earnings to fixed charges and preferred stock dividends		1.8	2.0	1.6	1.2
Deficiency of earnings to fixed charges and preferred stock dividends		\$—	\$ —	\$—	\$—

HOST HOTELS & RESORTS, INC. SUBSIDIARIES

Company Name

- Airport Hotels Houston LLC
 Ameliatel LP
- 3. Beachfront Properties, Inc.
- 4. Benjamin Franklin Hotel, Inc.
- 5. BRE/Swiss LP
- 6. Calgary Charlotte Holdings Company
- 7. Calgary Charlotte Partnership
- 8. CB Realty Sales, Inc.
- 9. CCES Chicago LLC
- 10. CCFH Maui LLC
- 11. CCFS Atlanta LLC
- 12. CCFS Philadelphia LLC
- 13. CCHH Atlanta LLC
- 14. CCHH Burlingame LLC
- 15. CCHH Cambridge LLC
- 16. CCHH Host Capitol Hill LLC
- 17. CCHH Maui LLC
- 18. CCHH Reston LLC
- 19. CCHI Singer Island LLC
- 20. CCMH Atlanta Marquis LLC
- 21. CCMH Atlanta Suites LLC
- 22. CCMH Chicago CY LLC
- 23. CCMH Copley LLC
- 24. CCMH Coronado LLC
- 25. CCMH Costa Mesa Suites LLC
- 26. CCMH DC LLC
- 27. CCMH Denver SE LLC
- 28. CCMH Denver Tech LLC
- 29. CCMH Denver West LLC
- 30. CCMH Diversified LLC
- 31. CCMH Downer's Grove Suites LLC
- 32. CCMH Dulles AP LLC
- 33. CCMH Dulles Suites LLC
- 34. CCMH Fin Center LLC
- 35. CCMH Fisherman's Wharf LLC
- 36. CCMH Gaithersburg LLC
- 37. CCMH Hanover LLC
- 38. CCMH Houston AP LLC
- 39. CCMH Houston Galleria LLC
- 40. CCMH IHP LLC
- 41. CCMH Kansas City AP LLC
- 42. CCMH Key Bridge LLC
- 43. CCMH Lenox LLC
- 44. CCMH Manhattan Beach LLC
- 45. CCMH Marina LLC
- 46. CCMH McDowell LLC
- 47. CCMH Memphis LLC

Place of Incorporation Delaware Delaware Virgin Islands Washington Delaware Nova Scotia Alberta, CN Delaware Delaware

Delaware

	Comment
48.	<u>Company Name</u> CCMH Metro Center LLC
40. 49.	CCMH Minneapolis LLC
49. 50.	CCMH Minineapons LLC
51.	CCMH Nashua LLC
52.	CCMH Newark LLC
53.	CCMH Newport Beach LLC
54.	CCMH Newport Beach Suites LLC
55.	CCMH Newton LLC
56.	CCMH O'Hare AP LLC
57.	CCMH O'Hare Suites LLC
58.	CCMH Orlando LLC
59.	CCMH Palm Desert LLC
60.	CCMH Park Ridge LLC
61.	CCMH Pentagon RI LLC
62.	CCMH Perimeter LLC
63.	CCMH Philadelphia AP LLC
64.	CCMH Philadelphia Mkt. LLC
65.	CCMH Portland LLC
66.	CCMH Potomac LLC
67.	CCMH Properties II LLC
68.	CCMH Quorum LLC
69.	CCMH Riverwalk LLC
70.	CCMH Rocky Hill LLC
71.	CCMH San Diego LLC
72.	CCMH San Fran AP LLC
73.	CCMH Santa Clara LLC
74.	CCMH Scottsdale Suites LLC
75.	CCMH South Bend LLC
76.	CCMH Tampa AP LLC
77.	CCMH Tampa Waterside LLC
78.	CCMH Times Square LLC
79.	CCMH Westfields LLC
7 <i>5</i> . 80.	CCRC Amelia Island LLC
81.	CCRC Buckhead/Naples LLC
81. 82.	CCRC Dearborn LLC
83.	CCRC Marina LLC
84.	CCRC Naples Golf LLC
85.	CCRC Phoenix LLC
86.	CCRC San Francisco LLC
87.	CCRC Tysons LLC
88.	CCSH Atlanta LLC
89.	CCSH Boston LLC
90.	CCSH Chicago LLC
91.	Chesapeake Hotel Limited Partnership
92.	Cincinnati Plaza LLC
93.	City Center Hotel Limited Partnership
04	CI DU Mondourralo, Inc.

- 94. CLDH Meadowvale, Inc.
- 95. CLMH Airport, Inc.

Place of Incorporation Delaware Minnesota Ontario Ontario

	Company Name	Place of Incorporation
96.	CLMH Calgary, Inc.	Ontario
97.	CLMH Eaton Centre, Inc.	Ontario
98.	DS Hotel LLC	Delaware
99.	Durbin LLC	Delaware
100.	East Side Hotel Associates, L.P.	Delaware
101.	Elcrisa S.A. de C.V.	Mexico
102.	Euro JV Manager B.V.	Netherlands
103.	Euro JV Manager LLC	Delaware
104.	Farrell's Ice Cream Parlour Restaurants LLC	Delaware
105.	Fernwood Atlanta Corporation	Delaware
106.	GLIC, LLC	Hawaii
107.	Hanover Hotel Acquisition Corp.	Delaware
108.	Harbor-Cal S.D. Partnership	California
109.	HHR Fourth Avenue GP LLC	Delaware
110.	HHR Fourth Avenue Limited Partnership	Delaware
111.	HHR Harbor Beach LLC	Delaware
112.	HHR Lauderdale Beach Limited Partnership	Delaware
113.	HHR Naples LLC	Delaware
114.	HHR Newport Beach LLC	Delaware
115.	HHR Singer Island GP LLC	Delaware
116.	HHR Singer Island Limited Partnership	Delaware
117.	HMA Realty Limited Partnership	Delaware
118.	HMA-GP LLC	Delaware
119.	HMC Airport, Inc.	Delaware
120.	HMC Amelia I LLC	Delaware
121.	HMC Amelia II LLC	Delaware
122.	HMC AP Canada Company	Nova Scotia
123.	HMC AP GP LLC	Delaware
124.	HMC AP LP	Delaware
125.	HMC Atlanta LLC	Delaware
126.	HMC BN Corporation	Delaware
127.	HMC Burlingame Hotel LP	California
128.	HMC Burlingame II LLC	Delaware
129.	HMC Burlingame LLC	Delaware
130.	HMC Cambridge LP	Delaware
131.	HMC Capital Resources LP	Delaware Nova Scotia
132.	HMC Charlotte (Calgary) Company HMC Charlotte GP LLC	
133. 134.	HMC Charlotte LP	Delaware Delaware
134. 135.		Delaware
135. 136.	HMC Chicago Lakefront LLC HMC Chicago LLC	Delaware
130. 137.	HMC Copley LP	Delaware
137.	HMC Desert LLC	Delaware
130. 139.	HMC Diversified American Hotels, L.P.	Delaware
135. 140.	HMC Diversified LLC	Delaware
140.	HMC DSM LLC	Delaware
141.	HMC East Side LLC	Delaware
143.	HMC Gateway LP	Delaware

	Company Name	Place of Incorporation
144.	HMC Gateway, Inc.	Delaware
145.	HMC Georgia LLC	Delaware
146.	HMC Grace (Calgary) Company	Nova Scotia
147.	HMC Grand LP	Delaware
148.	HMC Hanover LLC	Delaware
149.	HMC Hartford LLC	Delaware
150.	HMC Headhouse Funding LLC	Delaware
151.	HMC Host Atlanta, Inc.	Delaware
152.	HMC Host Restaurants LLC	Delaware
153.	HMC Hotel Development LP	Delaware
154.	HMC Hotel Properties II Limited Partnership	Delaware
155.	HMC Hotel Properties Limited Partnership	Delaware
156.	HMC HT LP	Delaware
157.	HMC JWDC GP LLC	Delaware
158.	HMC Kea Lani LP	Delaware
159.	HMC Lenox LP	Delaware
160.	HMC Manhattan Beach LLC	Delaware
161.	HMC Market Street LLC	Delaware
162.	HMC Maui LP	Delaware
163.	HMC McDowell LP	Delaware
164.	HMC MDAH One Corporation	Delaware
165.	HMC Mexpark LLC	Delaware
166.	HMC MHP II LLC	Delaware
167.	HMC MHP II, Inc.	Delaware
168.	HMC Naples Golf, Inc.	Delaware
169.	HMC NGL LLC	Delaware
170.	HMC O'Hare Suites Ground LP	Delaware
171.	HMC OLS I LLC	Delaware
172.	HMC OLS I LP	Delaware
173.	HMC OLS II LP	Delaware
174.	HMC OP BN LP	Delaware
175.	HMC Pacific Gateway LLC	Delaware
176.	HMC Palm Desert LLC	Delaware
177.	HMC Partnership Properties LLC	Delaware
178.	HMC PLP LLC	Delaware
179.	HMC Polanco LLC	Delaware
180.	HMC Potomac LLC	Delaware
181.	HMC Properties I LLC	Delaware
182.	HMC Property Leasing LLC	Delaware
183.	HMC Reston LP	Delaware
184.	HMC Retirement Properties, L.P.	Delaware
185.	HMC SBM Two LLC	Delaware
186.	HMC Seattle LLC	Delaware
187.	HMC SFO LP	Delaware
188.	HMC Suites Limited Partnership	Delaware

	Company Name
189.	HMC Suites LLC
190.	HMC Times Square Hotel, L.P.
191.	HMC Times Square Partner LLC
192.	HMC Toronto Air Company
193.	HMC Toronto Airport GP LLC
195. 194.	HMC Toronto Airport LP
194.	HMC Toronto EC Company
196.	HMC Toronto EC GP LLC
190. 197.	HMC Toronto EC LP
197.	HMC/Interstate Manhattan Beach, L.P.
	,
199.	HMC/RGI Hartford, L.P.
200.	HMH General Partner Holdings LLC
201.	HMH HPT CBM LLC
202.	HMH HPT RIBM LLC
203.	HMH Marina LLC
204.	HMH Pentagon LP
205.	HMH Restaurants LP
206.	HMH Rivers L.P.
207.	HMH Rivers LLC
208.	HMH WTC LLC
209.	HMT Lessee Sub (Atlanta) LLC
210.	HMT Lessee Sub (Palm Desert) LLC
211.	HMT Lessee Sub (SDM Hotel) LLC
212.	HMT Lessee Sub I LLC
213.	HMT Lessee Sub II LLC
214.	HMT Lessee Sub III LLC
215.	HMT Lessee Sub IV LLC
216.	HMT SPE (Atlanta) Corporation
217.	HMT SPE (Palm Desert) Corporation
218.	Hopewell Associates, L.P.
219.	Host Atlanta II LP
220.	Host Atlanta Perimeter Ground GP LLC
221.	Host Atlanta Perimeter Ground LP
222.	Host Buckhead GP LLC
223.	Host CAD Business Trust
224.	Host California Corporation
225.	Host Cambridge GP LLC
226.	Host Capitol Hill LLC
227.	Host Cincinnati Hotel LLC
228.	Host Cincinnati II LLC
229.	Host City Center GP LLC
230.	Host CLP Business Trust
231.	Host CLP LLC
232.	Host Copley GP LLC
233.	Host Dallas Quorum Ground GP LLC
234.	Host Dallas Quorum Ground LP
225	Host Denver Hotel Company

235. Host Denver Hotel Company

Place of Incorporation Delaware New York Delaware Nova Scotia Delaware Delaware Nova Scotia Delaware Georgia Delaware Delaware Delaware Delaware Maryland Delaware Delaware Delaware Delaware Delaware Delaware Maryland Delaware Delaware Delaware Delaware Delaware

Place of Incorporation Delaware Delaware Delaware Delaware Maryland Delaware Delaware Delaware Delaware Delaware Delaware Maryland Delaware United Kingdom Delaware Delaware Delaware

Delaware Massachusetts Delaware Texas Delaware Delaware Delaware Maryland Delaware

Delaware

HOST HOTELS & RESORTS, INC. SUBSIDIARIES—(Continued)

	Company Name
236.	Host Denver LLC
237.	Host DSM Limited Partnership
238.	Host ES Chicago GP LLC
239.	Host Financing LLC
240.	Host FJD Business Trust
241.	Host Fourth Avenue LLC
242.	Host GH Atlanta GP LLC
243.	Host Grand GP LLC
244.	Host Hanover Hotel Corporation
245.	Host Hanover Limited Partnership
246.	Host Harbor Island Corporation
247.	Host Holding Business Trust
248.	Host Hotels & Resorts, L.P.
249.	Host Hotel Limited
250.	Host Houston Briar Oaks, L.P.
251.	Host Indianapolis GP LLC
252.	Host Indianapolis Hotel LLC
253.	Host Indianapolis Hotel Member LLC
254.	Host Indianapolis I LP
255.	Host Indianapolis LP
256.	Host Kea Lani GP LLC
257.	Host Kierland GP LLC
258.	Host Kierland LLC
259.	Host La Jolla LLC
260.	Host Lenox Land GP LLC
261.	Host Los Angeles GP LLC
262.	Host Los Angeles LP
263.	Host Maui GP LLC
264.	Host Maui Vacation Ownership LLC
265.	Host McDowell GP LLC
266.	Host MHP Two Corporation
267.	Host Mission Hills Hotel LP
268.	Host Mission Hills II LLC
269.	Host Moscone GP LLC
270.	Host Needham Hotel LP
271.	Host Needham II LLC
272.	Host NY Downtown GP LLC
273.	Host O'Hare Suites Ground GP LLC
274.	Host of Boston, Ltd.
275.	Host of Houston 1979 LP
276.	Host of Houston Ltd.
277.	Host OP BN GP LLC
278.	Host Park Ridge LLC
279.	Host Pentagon GP LLC
280.	Host PLN Business Trust Host Properties, Inc.
281.	

Host Realty Company LLC

282.

	Company Name_
283.	Host Realty Hotel LLC
284.	Host Realty LLC
285.	Host Realty Partnership, L.P.
286.	Host Restaurants GP LLC
287.	Host Reston GP LLC
288.	Host San Diego Hotel LLC
289.	
290.	Host Santa Clara GP LLC
291.	Host SFO GP LLC
292.	Host SH Boston Corporation
293.	Host South Coast GP LLC
294.	Host Swiss GP LLC
295.	
295. 296.	
297.	Host Times Square LP
298.	Host Tucson LLC
290. 299.	
300. 301.	
	Host WNY GP LLC
302.	
303. 304.	Hotel Properties Management, Inc.
305.	
	HST Asia/Australia TRS LLC
307.	HST GP LAX LLC
308.	HST GP Mission Hills LLC
309.	
310.	
311.	
312.	HSTILLC
313.	HST II LLC
	HST III LLC
	HST Kierland LLC
316.	HST Lessee Boston LLC
317.	HST Lessee Cincinnati LLC
318.	HST Lessee CMBS LLC
319.	
	HST Lessee Indianapolis LLC
	HST Lessee Keystone LLC
322.	HST Lessee LAX LP
323.	HST Lessee Mission Hills LP
324.	HST Lessee Needham LLC
325.	HST Lessee San Diego LP
326.	HST Lessee SLT LLC
327.	HST Lessee SNYT LLC
328.	HST Lessee South Coast LP
329.	HST Lessee SR Houston LLC

Place of Incorporation
Delaware
Delaware
Delaware
Delaware
Delaware
Massachusetts
Delaware
Maryland
Delaware
Delaware Delaware
Delaware Delaware
DeldWdle

Place of Incorporation Delaware Delaware Delaware Delaware Delaware Delaware Delaware Delaware Pennsylvania Delaware Georgia Delaware Delaware Delaware Florida Delaware Delaware Delaware Delaware Delaware Delaware Delaware Delaware Delaware California Pennsylvania Pennsylvania Delaware Delaware Pennsylvania Delaware Cayman Islands Delaware Delaware Delaware Delaware Delaware Delaware

HOST HOTELS & RESORTS, INC. SUBSIDIARIES—(Continued)

	Company Name
330.	HST Lessee Tucson LLC
331.	HST Lessee Waltham LLC
332.	HST Lessee West Seattle LLC
333.	HST Lessee W NY LLC
334.	HST Lessee W Seattle LLC
335.	HST LT LLC
336.	HST RHP LLC
337.	HST Sub-Owner LLC
338.	IHP Holdings Partnership LP
339.	Ivy Street Hopewell LLC
340.	Ivy Street Hotel Limited Partnership
341.	Ivy Street LLC
342.	JWDC Limited Partnership
343.	JWDC LP Holdings Limited Partnership
344.	Lauderdale Beach Association
345.	Market Street Host LLC
346.	Marriott Mexico City Partnership, G.P.
347.	MDSM Finance LLC
348.	MFI Liquidating Agent LLC
349.	MHP Acquisition Corp.
350.	MHP II Acquisition Corp.
351.	MOHS Corporation
352.	Mutual Benefit Chicago Suite Hotel Partners, L.P.
353.	New Market Street LP
354.	Pacific Gateway, Ltd.
355.	Philadelphia Airport Hotel Corporation
356.	Philadelphia Airport Hotel Limited Partnership
357. 358.	Philadelphia Airport Hotel LLC Dhiladelphia Market Street HMC Hotel Limited Dartnarchin
358. 359.	Philadelphia Market Street HMC Hotel Limited Partnership Philadelphia Market Street Hotel Corporation
360.	Philadelphia Market Street Marriott Hotel II Limited Partnership
361.	PM Financial LLC
362.	PM Financial LP
363.	Potomac Hotel Limited Partnership
364.	RHP Foreign Lessee LLC
365.	Rockledge Hanover LLC
366.	Rockledge HMC BN LLC
367.	Rockledge HMT LLC
368.	Rockledge Hotel LLC
369.	Rockledge Hotel Properties, Inc.
370.	Rockledge Insurance Company (Cayman) Ltd.
371.	Rockledge Manhattan Beach LLC
372.	Rockledge Minnesota LLC
373.	Rockledge NY Times Square LLC
374.	Rockledge Potomac LLC
375.	Rockledge Riverwalk LLC
376.	Rockledge Square 254 LLC

Company Name

- 377. S.D. Hotels LLC
- 378. S.D. Hotels, Inc.
- 379. Santa Clara Host Hotel Limited Partnership
- 380. Seattle Host Hotel Company LLC
- 381. SNYT LLC
- 382. South Coast Host Hotel LP
- 383. Starlex LP
- 384. Timeport, L.P.
- 385. Times Square GP LLC
- 386. Timewell Group, L.P.
- 387. W&S Realty Corporation of Delaware
- 388. Wellsford-Park Ridge HMC Hotel Limited Partnership
- 389. YBG Associates LP

Place of Incorporation

Delaware Delaware Delaware Delaware Delaware Delaware Georgia Delaware Georgia Delaware Delaware Delaware Delaware Delaware

Consent of Independent Registered Public Accounting Firm

The Board of Directors and Stockholders Host Hotels & Resorts, Inc.:

We consent to the incorporation by reference in the registration statements (Nos. 333-78091, 333-98207, 333-155689, 333-155690, 333-144195, 333-150159 and 333-117229) on Form S-3 and (Nos. 333-75055, 333-28683, 333-75057, 333-75059, 333-161488 and 033-66622) on Form S-8 of Host Hotels & Resorts, Inc. of our reports dated February 26, 2010, with respect to the consolidated balance sheets of Host Hotels & Resorts, Inc. and subsidiaries as of December 31, 2009 and 2008, and the related consolidated statements of operations, equity and comprehensive income (loss) and cash flows for each of the years in the three-year period ended December 31, 2009 and the related financial statement schedule, and the effectiveness of internal control over financial reporting as of December 31, 2009, which reports appear in the December 31, 2009 annual report on Form 10-K of Host Hotels & Resorts, Inc.

/s/ KPMG LLP

McLean, Virginia February 26, 2010

Certification of Chief Executive Officer Pursuant to Section 302 of the Sarbanes-Oxley Act of 2002

I, W. Edward Walter, certify that:

- 1. I have reviewed this annual report on Form 10-K of Host Hotels & Resorts, Inc.;
- 2. Based on my knowledge, this report does not contain any untrue statement of a material fact or omit to state a material fact necessary to make the statements made, in light of the circumstances under which such statements were made, not misleading with respect to the period covered by this report;
- 3. Based on my knowledge, the financial statements, and other financial information included in this report, fairly present in all material respects the financial condition, results of operations and cash flows of the registrant as of, and for, the periods presented in this report;
- 4. The registrant's other certifying officer and I are responsible for establishing and maintaining disclosure controls and procedures (as defined in Exchange Act Rules 13a-15(e) and 15d-15(e)), and internal control over financial reporting (as defined in Exchange Act Rules 13a-15(f) and 15d-15(f)) for the registrant and have:
 - a. Designed such disclosure controls and procedures, or caused such disclosure controls and procedures to be designed under our supervision, to ensure that material information relating to the registrant, including its consolidated subsidiaries, is made known to us by others within those entities, particularly during the period in which this report is being prepared;
 - b. Designed such internal control over financial reporting, or caused such internal control over financial reporting to be designed under our supervision, to provide reasonable assurance regarding the reliability of financial reporting and the preparation of financial statements for external purposes in accordance with generally accepted accounting principles;
 - c. Evaluated the effectiveness of the registrant's disclosure controls and procedures, and presented in this report our conclusions about the effectiveness of the disclosure controls and procedures as of the end of the period covered by this report based on such evaluation; and
 - d. Disclosed in this report any change in the registrant's internal control over financial reporting that occurred during the registrant's most recent fiscal quarter (the registrant's fourth fiscal quarter in the case of an annual report) that has materially affected, or is reasonably likely to materially affect, the registrant's internal control over financial reporting; and
- 5. The registrant's other certifying officer and I have disclosed, based on our most recent evaluation of internal control over financial reporting, to the registrant's auditors and the audit committee of the registrant's board of directors (or persons performing the equivalent functions):
 - a. All significant deficiencies and material weaknesses in the design or operation of internal control over financial reporting which are reasonably likely to adversely affect the registrant's ability to record, process, summarize and report financial information; and
 - b. Any fraud, whether or not material, that involves management or other employees who have a significant role in the registrant's internal control over financial reporting.

Dated: February 26, 2010

/s/ W. EDWARD WALTER

W. Edward Walter President, Chief Executive Officer

Certification of Chief Financial Officer Pursuant to Section 302 of the Sarbanes-Oxley Act of 2002

I, Larry K. Harvey, certify that:

- 1. I have reviewed this annual report on Form 10-K of Host Hotels & Resorts, Inc.;
- 2. Based on my knowledge, this report does not contain any untrue statement of a material fact or omit to state a material fact necessary to make the statements made, in light of the circumstances under which such statements were made, not misleading with respect to the period covered by this report;
- 3. Based on my knowledge, the financial statements, and other financial information included in this report, fairly present in all material respects the financial condition, results of operations and cash flows of the registrant as of, and for, the periods presented in this report;
- 4. The registrant's other certifying officer and I are responsible for establishing and maintaining disclosure controls and procedures (as defined in Exchange Act Rules 13a-15(e) and 15d-15(e)), and internal control over financial reporting (as defined in Exchange Act Rules 13a-15(f) and 15d-15(f)) for the registrant and have:
 - Designed such disclosure controls and procedures, or caused such disclosure controls and procedures to be designed under our supervision, to ensure that material information relating to the registrant, including its consolidated subsidiaries, is made known to us by others within those entities, particularly during the period in which this report is being prepared;
 - b. Designed such internal control over financial reporting, or caused such internal control over financial reporting to be designed under our supervision, to provide reasonable assurance regarding the reliability of financial reporting and the preparation of financial statements for external purposes in accordance with generally accepted accounting principles;
 - c. Evaluated the effectiveness of the registrant's disclosure controls and procedures, and presented in this report our conclusions about the effectiveness of the disclosure controls and procedures as of the end of the period covered by this report based on such evaluation; and
 - d. Disclosed in this report any change in the registrant's internal control over financial reporting that occurred during the registrant's most recent fiscal quarter (the registrant's fourth fiscal quarter in the case of an annual report) that has materially affected, or is reasonably likely to materially affect, the registrant's internal control over financial reporting; and
- 5. The registrant's other certifying officer and I have disclosed, based on our most recent evaluation of internal control over financial reporting, to the registrant's auditors and the audit committee of the registrant's board of directors (or persons performing the equivalent functions):
 - a. All significant deficiencies and material weaknesses in the design or operation of internal control over financial reporting which are reasonably likely to adversely affect the registrant's ability to record, process, summarize and report financial information; and
 - b. Any fraud, whether or not material, that involves management or other employees who have a significant role in the registrant's internal control over financial reporting.

Dated: February 26, 2010

/s/ LARRY K. HARVEY Larry K. Harvey

Larry K. Harvey Executive Vice President, Chief Financial Officer

Section 906 Certification

Certification of Chief Executive Officer and Chief Financial Officer Pursuant to 18 U.S.C. § 1350, as Adopted Pursuant to Section 906 of the Sarbanes-Oxley Act of 2002

Pursuant to 18 U.S.C. § 1350, adopted pursuant to Section 906 of the Sarbanes-Oxley Act of 2002, the undersigned officers of Host Hotels & Resorts, Inc. (the "Company") hereby certify, to such officers' knowledge, that:

(i) the accompanying Annual Report on Form 10-K of the Company for the year ended December 31, 2009 (the "Report") fully complies with the requirements of Section 13(a) or Section 15(d) of the Securities Exchange Act of 1934, as amended;

and

(ii) the information contained in the Report fairly presents, in all material respects, the financial condition and results of operations of the Company.

Dated: February 26, 2010

/s/ W. EDWARD WALTER

W. Edward Walter Chief Executive Officer

/s/ LARRY K. HARVEY

Larry K. Harvey Chief Financial Officer